UNIVERSITY OF BELGRADE FACULTY OF PHYSICS

Petar Mitrić

# SPECTRAL FUNCTIONS AND MOBILITY OF THE HOLSTEIN POLARON

**Doctoral Dissertation** 

Belgrade, 2023

УНИВЕРЗИТЕТ У БЕОГРАДУ ФИЗИЧКИ ФАКУЛТЕТ

Петар Митрић

# СПЕКТРАЛНЕ ФУНКЦИЈЕ И ПОКРЕТЉИВОСТ ХОЛШТАЈНОВОГ ПОЛАРОНА

докторска дисертација

Београд, 2023

## Thesis defense committee

Thesis advisor:

#### Dr. Darko Tanasković

Research Professor Institute of Physics Belgrade University of Belgrade Committee members:

#### **Dr. Djordje Spasojević** Full Professor Faculty of Physics

University of Belgrade

#### Dr. Božidar Nikolić

Associate Professor Faculty of Physics University of Belgrade

#### Dr. Antun Balaž

Research Professor Institute of Physics Belgrade University of Belgrade

vi

### Acknowledgments

This thesis was carried out at the Institute of Physics Belgrade, Scientific Computing Laboratory (SCL), under the guidance of Dr. Darko Tanasković. I would like to express my sincere gratitude to Darko for his boundless patience and immense enthusiasm for answering numerous questions that I placed upon him. He always had time for me, showing endless support and undivided attention. During our joint work, we often collaborated with Dr. Nenad Vukmirović and Dr. Veljko Janković from whom I also learned a lot. I thank them for always being willing to engage in discussions and provide valuable advice, even in times when I thought I didn't need one. I especially thank Dr. Antun Balaž, the head of SCL, not only for being a delightful boss, but also for being kind enough to invite me to join the SCL at a crossroads in my life. I'd also like to convey my appreciation to all my colleagues in the SCL group for a positive working atmosphere and their selfless willingness to help in a time of need.

Outside of the SCL, there are also individuals who have deeply affected my life, and in the process, imparted valuable lessons on me: Bogdan, Bane, Mihailo, Danilo and Siniša. Thank you all for being there for me when I needed you the most.

Finally, but most importantly, I thank my father, mother, sister, Keka, and the rest of my family. I don't need to explain why. They already know it all too well. I dedicate this thesis to them. After all, this thesis would not be possible without them. Even if it was, I wouldn't want to do it alone anyway.

#### Abstract

The electron-phonon interaction significantly affects the properties of semiconducting materials. Because of it, the phononic cloud can renormalize electrons, which leads to the emergence of polarons a new quasiparticle that now, instead of the electron, plays the role of the current carrier in our system. The consequences of polaron formation are most easily studied using simplified models of electronphonon systems. Among these models, the simplest one is the Holstein model, which successfully reproduces the most important polaronic effects. In practice, the Holstein model is used for testing and developing various theoretical methods that can subsequently be applied to more complex models or even real materials. The goal of this dissertation is to investigate the single-particle and transport properties of the Holstein model using different methods.

Until recently, it was widely accepted that the dynamical mean-field theory (DMFT) provides a good description of the single-particle properties of the Holstein model only in the cases of threedimensional or even higher-dimensional systems. However, our results show that DMFT actually provides an excellent description of single-particle properties even in the one-dimensional case, regardless of the regime, which is determined by temperature, phonon frequency, and electron-phonon coupling strength. We have reached these conclusions by comparing the results obtained using this method, with the most reliable results currently available in the literature. Although DMFT is approximate, it is also a nonperturbative method that is exact in two different limits: in the weak coupling limit and in the atomic limit. Having in mind that DMFT neglects non-local correlations, which are most pronounced in the one-dimensional case, our conclusions about the high reliability of this method are expected to continue to hold in an arbitrary number of dimensions as well. This has been explicitly verified on the example of the effective mass in one-, two-, and three-dimensional cases. In addition, we have also presented a numerical procedure for the application of DMFT that requires very little computational resources. Therefore, this method allows us to easily generate a large amount of reliable results in different regimes, which can now be used to assess the quality of any other method. One such method that we intend to investigate more thoroughly is the cumulant expansion (CE) Method.

In contrast to DMFT, the CE is a perturbative method that does not rely on Dyson's equation for the calculation of the single-particle properties. Although CE does not provide reliable results in all regimes, the advantage of this method in comparison to the DMFT is that it can be easily applied to significantly more complex models, and even to real materials. Therefore, it is very important to determine in which parameter regimes can CE be expected to give an adequate description of the observed physical system. In this dissertation, this was investigated on the example of the Holstein model, by comparing the CE with the DMFT results, which we have already established as reliable. It turns out that, although CE is exact only in the weak coupling and atomic limits, reliable approximate predictions of this method are possible even for moderate interactions, where the corresponding spectral function accurately reproduces both the quasiparticle and the first satellite peak. This is signif-

icantly better than what would be obtained using the lowest-order perturbation theory. In addition, the high-temperature results of the CE look promising, although we proved, using the spectral sum rules, that this method cannot be exact in the limit  $T \to \infty$ .

For the study of transport properties, we focused on calculating mobility and a somewhat more general quantity, the optical conductivity. Within the framework of linear response theory, both of these quantities can be represented as the sum of the so-called bubble term, determined by the single-particle properties, and vertex corrections. The bubble term for mobility  $\mu$  was calculated numerically, and detailed comparisons were made between the DMFT and CE predictions. We established that at high temperatures, the charge mobility assumes a power law  $\mu \propto T^{-2}$  in the case of very weak coupling, and  $\mu \propto T^{-3/2}$  for somewhat stronger coupling. The contribution of vertex corrections in optical conductivity was also investigated. Using the Ward identities, we analytically proved that in the weak coupling and atomic limits of the Holstein model, the vertex corrections are vanishing. In all other regimes, the DMFT and by comparing it to the exact result from the literature.

**Keywords:** Holstein model, electron-phonon interaction, spectral functions, quasiparticle properties, dynamical mean field theory, cumulant expansion method, mobility, optical conductivity, vertex corrections, spectral sum rules

**Research field:** Physics

Research subfield: Condensed matter physics

UDC number: 538.9

#### Сажетак

Интеракција између електрона и фонона значајно утиче на особине полупроводничких материјала. Захваљујући њој, фононски облак може ренормализовати електрон и на тај начин довести до појаве поларона – нове квазичестице која сада, уместо електрона, постаје носилац струје у посматраном систему. Последице појаве поларона најлакше се проучавају помоћу поједностављених модела електрон-фононских система. Најједноставнији међу њима је Холштајнов модел, који успешно репродукује најважније поларонске ефекте. У пракси, Холштајнов модел се користи за тестирање и развој различитих теоријских метода који накнадно могу бити примењени на сложеније моделе или чак на реалне материјале. Циљ ове дисертације је проучавање једночестичних и транспортних особина Холштајновог модела коришћењем различитих метода.

До недавно, било је опште прихваћено да теорија динамичког средњег поља (ТДСП) даје добар опис једночестичних особина Холштајновог модела, али само у случају тродимензионих система или система са још већим бројем димензија. Међутим, наши резултати показују да ТДСП заправо даје сјајан опис једночестичних особина чак и у једнодимензионом случају, без обзира на режим који је одређен температуром, фреквецијом фонона и јачином интеракције између електрона и фонона. До тог закључака дошли смо поређењем резултата овог метода са најпоузданијим резултатима тренутно доступних у литератури. Иако је ТДСП апроксимативан, он је такође и непертурбативан метод који је егзактан у два различита лимеса: у лимесу слабе електрон-фононске интеракције и у атомском лимесу. Имајући у виду да ТДСП занемарује нелокалне корелације које су најјаче у једнодимензионом случају, може се очекивати да наши закључци о великој поузданости овог метода остају на снази у произвољном броју димензија. То је било и експлицитно проверено на примеру ефективне масе квазичестице у случају једне, две и три димензије. Поред тога, изложили смо и нумеричку процедуру којом се ТДСП може применити коришћењем веома мало рачунарских ресурса. Стога, овај метод нам пружа могућност да веома једноставно генеришемо велику количину поузданих резултата у различитим режимима, који сада могу служити за оцену квалитета било ког другог метода. Један такав метод који желимо детаљније да испитамо зове се метод кумулантног развоја (МКР).

МКР је, за разлику од ТДСП, пертурбативан метод који се не ослања на коришћење Дајсонове једначине за израчунавање једночестичних особина система. Иако МКР не даје поуздане резултате у свим режимима, предност овог метода у односу на ТДСП је то што се он веома лако може применити и у знатно сложенијим моделима, па чак и у реалним материјалима. Зато је веома важно испитати у којим режимима се може очекивати да МКР даје адекватан опис посматраног физичког система. То је у овој дисертацији урађено на примеру Холштајновог модела, тако што смо резултате МКР-а поредили са резултатима ТДСП-а, за које смо већ утврдили да су поуздани. Испоставља се да, иако је МКР егзактан само у лимесу слабе електрон-фононске интеракције и атомском лимесу, поуздана апроксимативна предвиђања овог метода могућа су и за умерене интеракције, где одговарајућа спектрална функција добро репродукује и квазичестични и први сателитски пик. То је значајно боље него што бисмо добили теоријом пертурбације најнижег реда. Такође, резултати МКР-а при високим температурама изгледају обећавајући, али смо коришћењем спектралних сумационих правила аналитички показали да овај метод не може бити егзактан у лимесу  $T \to \infty$ .

За изучавање транспортних особина, усресредили смо се на рачунање покретљивости и нешто општије величине, оптичке проводности. У оквиру теорије линеарног одзива, обе ове величине могу бити приказане као збир тзв. мехурастог члана, који је одређен једночестичним особинама, и тзв. вертексних корекција. Мехурасти члан за покретљивост  $\mu$  је рачунат у оквиру ТДСП-а и МКР-а, и вршена су детаљна поређења. Утврдили смо да при високим температурама, температурна зависност мобилиности задовољава  $\mu \propto T^{-2}$  у случају веома слабе интеракције, и  $\mu \propto T^{-3/2}$  у случају нешто јаче интеракције. Допринос вертекс корекција у оптичкој проводности је такође разматран. Коришћењем Вордових идентитета, аналитички је показано да у лимесу слабе интеракције и у атомском лимесу нема вертексних корекција у оквиру Холштајновог модела. У свим осталим режимима, вертексне корекције су испитиване нумерички, тако што је поређен мехурасти члан рачунат помоћу ДТСП-а и егзактан резултат који је преузет из литературе.

**Кључне речи:** Холштајнов модел, електрон-фононска интеракција, спектралне функције, квазичестичне особине, теорија динамичког средњег поља, метод кумулантног развоја, покретљивост, оптичка проводност, вертексне корекције, спектрална сумациона правила

Научна област: Физика

Област истраживања: Физика кондензоване материје

**УДК број:** 538.9

## Contents

Thesis defense committee	V
Acknowledgments	vii
Abstract	ix
List of Figures	xxi
List of Tables	xxii
List of Abbreviations	XXV
List of Symbols	xxvii

Ι	Int	roduction	1
1	Pola	ron Physics	3
	1.1	Electron-Phonon Interaction in General	3
	1.2	Polaron Concept	4
	1.3	Holstein Model	4
		1.3.1 Single Particle Properties	5
		1.3.2 Transport Properties	6
	1.4	Thesis Outline	7
2	Expl	oring the Holstein Model: Mathematical Foundations and Basic Results	8
	2.1	Mathematical Foundations	8
		2.1.1 One-Particle Green's Function: Definition	8
		2.1.2 One-Particle Green's Function: Simplifications in the Limit of Vanishingly	
		Small Electron Concentration $n_e \rightarrow 0$	9
	2.2	Weak Coupling Regime: Migdal Approximation	11
	2.3	Atomic Limit	13
	2.4	Spectral Sum Rules	15

## II Single particle properties

1			ean-Field Theory	19
	1.1		ion	19
	1.2	Getting to	o Know DMFT: An Intuitive Approach	20
	1.3	Renorma	lization of the Physical Quantities in the Limit of Infinite Number of Dimen-	
		sions $d$ –	$ ightarrow\infty$	24
		1.3.1 R	Renormalization of the Hopping Parameter in the Limit $d \to \infty$	24
		1.3.2 R	Renormalization of the Green's Function in the Limit $d \to \infty$	25
	1.4	Self-ener	gy in the Limit of an Infinite Number of Dimensions	26
	1.5		ng out the Phononic Degrees of Freedom	29
	1.6	-	lethod	32
		•	Overview	32
			Cavity Construction	33
			Expressing the Generating Functional in Terms of the Green's Functions	34
			Expressing the Generating Functional in Terms of the Connected Green's	51
			Functions	35
			Simplifications in the Limit $d \to \infty$	36
	1.7		•	38
			Anderson Impurity Problem	38 41
	1.8		sistency Condition	
			Derivation of the Self-consistency Condition	41
			Local Green's Function in the 1D Case	43
			Local Green's Function in the Case of 2D Square Lattice	45
			Numerical Scheme for Calculating the Local Green's Function in General case	46
	1.9	· · ·	Solver	48
			Expressing Green's Function in Terms of a Resolvent of $K \ldots \ldots \ldots$	48
			Expressing Green's Function in Terms of a Resolvent of $K_0$	49
		1.9.3 E	Expressing a Resolvent of $K_0$ in Terms of a Free Green's Function $G_0$	50
		1.9.4 R	Recurrence Relation for $G_{n,m}$	51
		1.9.5 F	Final Solution of the Impurity Problem	52
		1.9.6 N	Numerical Implementation of the Impurity Solver	52
2	Dyn	amical Me	ean-Field Theory: Numerical Results	54
	2.1	Quasipart	ticle Properties	54
	2.2	Spectral I	Functions for Weak Electron-phonon Coupling	57
		2.2.1 B	Benchmark Method: Self-Consistent Migdal Approximation	57
			OMFT vs. SCMA in the Weak Coupling Limit	59
	2.3		Sum Rules	59
		-	ntroduction	59
			pectral Sum Rules: Exact Results	61
			pectral Sum Rules: SCMA Predictions	61
			Spectral Sum Rules: DMFT Predictions	62
	2.4			62
	2.1		Atomic Limit at $T = 0$ : DMFT Predictions	63
			Atomic Limit at $T \neq 0$ : DMFT Predictions	65
			Atomic Limit at $T \neq 0$ . SCMA Predictions	67
	2.5		Function at Intermediate and Strong Electron-Phonon Coupling	67
	2.3	-	Benchmark Method: Hierarchical Equations of Motion	67
			Results at Finite Temperature	68
		2.5.3 H	Heat Maps	73

17

		2.5.4Results at $T = 0$ 2.5.5HEOM Self-Energies	74 77
	2.6	Imaginary Time Correlation Functions	79
3		nulant Expansion Method	83
	3.1	Introduction	83
	3.2	Cumulant Expansion: Theoretical Foundations	84
		3.2.1 Theoretical Framework for the Calculation of the Second-Order Cumulant	
		Function	84
		3.2.2 Numerical Challenges when Applying the Second-order Cumulant Expansion	86
		3.2.3 Asymptotic Expansion for Cumulant when $t \to \infty$	86
		3.2.4 Alternative Derivation of the Cumulant Function	87
	3.3	Second-Order Cumulant Expansion for the Holstein Model: Implementation and Basic	
		Properties	91
		3.3.1 Cumulant Function in the Holstein Model	91
		3.3.2 Lifetime	92
	3.4	Spectral Functions	93
		3.4.1 Low and Intermediate Temperatures for $k = 0$	93
		3.4.2 Low and Intermediate Temperatures for $k \neq 0$	95
		3.4.3 Spectral Functions at High Temperatures and Spectral Sum Rules	96
		3.4.4 Atomic Limit	98
	3.5	Quasiparticle Properties	101
		3.5.1 Ground State Energy	101
		3.5.2 Effective Mass	103
	3.6	2D Spectral Functions	105
	3.7	Supplementary Results in a Wide Range of Parameter Regimes	106
п	ιт	ransport properties	115
	- •	F- · F- · F- · · · · · · · · · ·	
1	Revi	isiting Linear Response Theory	117
	1.1	Brief Overview and Introduction of the Most Important Quantities and Notation	117
	1.2	Time Evolution of the Density Matrix	118
	1.3	Linear Response Approach	119
	1.4	Properties of Response and Relaxation Functions	121

	1.5		117
	1.4	Properties of Response and Relaxation Functions	121
		1.4.1 Properties of $\phi_{BA}(t)$	121
		1.4.2 Properties of $\Phi_{BA}(t)$	122
	1.5	Generalized Susceptibility	123
2	Opt	ical Conductivity from Linear Response Theory	125
	2.1	Basic Definitions	125
	2.2	Different Ways to Relate Optical Conductivity and Current-Current Correlation Func-	
		tions	126
		2.2.1 Expressions on a Real-Frequency Axis	126
		2.2.2 Expressions on the Imaginary Axis	128
	2.3	Optical Sum Rule	129
		2.2.1 Optical Sum Bula in Canaral	120

2.3	Optica	l Sum Rule	129
	2.3.1	Optical Sum Rule in General	129
	2.3.2	Optical Sum Rule for the Holstien Model	130
2.4	Diagra	Immatic Approach to Optical Conductivity	130
	2.4.1	General Theory	130
	2.4.2	Bubble Approximation	132

	2.5	DMFT Optical Conductivity in the limit $d \rightarrow \infty$	134
3	Num	nerical Results for the Mobility: Comparison Between Different Methods	136
	3.1	Technical Details	136
	3.2	Results	137
4	War	d Identity and its Consequences	142
÷.,	4.1	Introduction and Mathematical Formulation of the Ward identity	142
	4.2	Proof of the Ward Identity	
	7.2	4.2.1 Definition of Correlation Function $\Lambda^{\mu}(r_1, r_2, r_3)$	143
		4.2.1 Definition of $\tilde{\Gamma}^{\mu}$	
		4.2.3 Fourier Transform $\dots$ $\Sigma^{\mu}(\dots, \Sigma^{\mu})$	
		4.2.4 Proof that $\Gamma^{\mu}(p, p+q) \equiv \Gamma^{\mu}(p, p+q) \dots \dots$	
		4.2.5 Differentiation under the Time-Ordering Operator	
		4.2.6 The Consequences of Charge Conservation on $\Lambda^{\mu}$	149
		4.2.7 Putting all the Pieces Together	
	4.3	Consequence of the Ward Identity	152
5	Vert	ex Corrections in the Weak Coupling and Atomic Limits of the Holstein Mode	l:
		lytical Results	154
	5.1	Introduction	154
	5.2	Vertex Corrections in the Weak-Coupling Limit	154
		5.2.1 Case when $\Sigma = \Sigma_{MA}$	
		5.2.2 Case when $\Sigma = \Sigma_{SCMA}$	
	5.3	Vertex Corrections in the Atomic Limit	
6	Onti	ical Conductivity in the Holstein Model: Presenting Numerical Results and Invest	-
U	-	ng Significance of Vertex Corrections	159
	6.1	Introduction and Benchmarks	159
	6.2	Optical Conductivity in the Weak Coupling Regime	
	6.3	Optical Conductivity for Intermediate and Strong Electron-Phonon Coupling	
	6.4	Optical Conductivity Close to the Adiabatic Limit	
	0.4	6.4.1 Replacing Phonons with Static Disorder	
		· ·	
		11	
		6.4.3 Coherent Potential Approximation	
		6.4.4 Numerical Results	
	6.5	Optical Conductivity in the Regimes where the Phonon Frequency is Large	172
	~		
	Con	clusions	175
V	Ар	pendices	181
Α	Num	nerical Fourier Transform of Green's functions	183
	A.1	Transform $G(t) \rightarrow G(\omega)$	183
	A.1 A.2	Transform $G(\omega) \to G(\omega)$	185
	11.4	$\mathbf{H}_{(\mathbf{w})} = \mathbf{H}_{(\mathbf{w})} = \mathbf{H}_{(\mathbf{w})$	100

B	Numerical Integration Scheme for the Calculation of Highly-Oscillating Functions in the	e	
	CE Method	189	
	B.1 Overview of the Main Ideas	189	
	B.2 1D Case	190	
	B.3 2D Case	191	
	B.4 3D Case	192	
С	Current Operator in Quantum Mechanics	193	
	C.1 Introduction	193	
	C.2 Some General Remarks on the Definition of the Current Density Operator	194	
	C.3 Current Density Operator in the Case of a Continuum	195	
	C.4 Current Density Operator in the Case of a Lattice	196	
	C.4.1 Full Current Operator	196	
	C.4.2 Fourier Components of the Current Density Operator	197	
	C.5 Continuity Equation and its Consequences	201	
	C.6 General Form of the Current Operator	205	
	C.7 Some Properties of the (Paramagnetic) Current Operator	207	
D	Using Continued Fraction Expansion for Representing Diagonal Elements of the Inverse	e	
	of Tridiagonal Matrix	208	
	D.1 Statement of the Problem and Introduction of Notation	208	
	D.2 Some Useful Identities	209	
	D.3 Evaluation of $(M^{-1})_{nn}$ for Arbitrary $n$	211	
E	Some General Operator Identities	212	
F	Spectral Sum Rules: Numerical DMFT vs Analytical Results	214	
Bil	bliography	224	
Bio	Biography of the Author 23		

# List of Figures

Ι	Int	roduction	2
	1.1	Schematic plot of different regimes of the 1D Holstein model in the $(\gamma, \lambda)$ parameter	_
	1.2	space	5 6
	2.1	Feynman rules for the Holstein model.	9
II	Sir	ngle particle properties	18
	1.1	Mapping of the Holstein lattice problem to the Holstien-Anderson impurity problem	20
	1.2	DMFT algorithm	23
	1.3	Feynman diagrams for the self-energy.	27
	1.4	Examples of diagrams that are not included in the skeleton expansion of the self-energy.	27
	1.5	Visual proof that every two vertices have to be connected by at least three distinct paths.	28
	1.6	Illustration of the cavity method.	32
	1.7	Lowest order Feynman diagram for connected two-particle Green's function $G_{i_1i_2j_1j_2}^{(0,c)}$ .	37
	1.8	Two different solutions for the local Green's function in 1D.	45
	2.1	Comparison of the DMFT quasiparticle properties with reliable benchmarks	55
	2.2	(a) Continuous-time QMC vs. DMFT mass renormalization in 1d, 2d and 3d, with	
		$\omega_0 = 1$ . (b) Comparison of the DMFT mass renormalization on different lattices.	56
	2.3	Comparison of DMFT local spectral functions on different lattices	57
	2.4	Feynman diagrams for the self-consistent Migdal approximation.	58
	2.5	The lowest Feynman diagram missing in the SCMA.	58
	2.6	DMFT vs. SCMA spectral functions in the weak coupling regime.	60
	2.7	DMFT integrated spectral weight for $t_0 = 0.05$ and $t_0 = 10^{-5}$ averaged over all	
		momenta, $I(\omega) = \frac{1}{N} \sum_{k} \int_{-\infty}^{\omega} A_{k}(\nu) d\nu$ , in comparison to the exact $t_{0} = 0$ result	65
	2.8	DMFT spectral functions $A(\omega) = \frac{1}{N} \sum_{k} A_k(\omega)$ for $\omega_0 = 1, g = 1, t_0 = 0.05$	66
	2.9	DMFT, HEOM, SCMA, and ED finite temperature spectral functions and integrated	
		spectral weights for $k = 0$ and $k = \pi$ .	70
	2.10	DMFT, HEOM, SCMA, and ED finite temperature spectral functions and integrated	
		spectral weights for $\pi/4 \le k \le \pi/3$ and $\pi/2 \le k \le 3\pi/4$ .	71

2.11	Additional DMFT, HEOM, SCMA, and ED results for spectral functions and integrated	
	spectral weigts.	72
2.12	DMFT results for systems with finite number of lattice sites	72
2.13	DMFT heat maps for $A_{\mathbf{k}}(\omega)$	73
2.14	Integrated spectral weights and spectral functions, calculated using DMFT, HEOM, SCMA, and ED for $T = 0$ and $k = 0$ .	75
2.15	Integrated spectral weights and spectral functions, calculated using DMFT, HEOM,	
	SCMA, and ED for $T = 0$ and $\pi/3 \le k \le \pi/4$ .	75
2.16	Integrated spectral weights and spectral functions, calculated using DMFT, HEOM,	
	SCMA, and ED for $T = 0$ and $\pi/2 \le k \le 3\pi/4$ .	76
2.17	Integrated spectral weights and spectral functions, calculated using DMFT, HEOM,	
	SCMA, and ED for $T = 0$ and $k = \pi$ .	76
2.18	Finite-size effects in the DMFT solution at intermediate coupling $\omega_0 = 1, g = 1, T = 0$	0. 77
	HEOM and DMFT self-energies for intermediate coupling.	78
	(a)–(b) HEOM and DMFT self-energies close to the atomic limit $\omega_0 = 3, g = \sqrt{12}$ ,	
	T = 1. (c)–(d) the same HEOM results in panels (a)-(b), but shifted for different	
	values of momenta $k$ .	78
2.21	DMFT finite-size effects close to the atomic limit $\omega_0 = 3$ , $g = \sqrt{12}$ , $T = 1$	79
	DMFT, HEOM, and QMC correlation functions for $\omega_0 = 1$ , $g = \sqrt{2}$ at $k = 0$ and	
	$k = \pi$ , at several temperatures	81
2.23		
	range of parameters.	82
3.1	The cumulant, Green's and spectral function on the example of the one-dimensional	
	Holstein model with the following values of the model parameters: $\omega_0 = 0.2, g = 0.2$ ,	
	$T = 0.3$ and $t_0 = 1$ .	92
3.2	Quasiparticle lifetime $\tau_{\mathbf{k}}$ in the CE method for $T/t_0 = 2$ and $g/t_0 = 1$	93
3.3	Spectral functions and integrated spectral weights for $t_0 = 1, \omega_0 = 0.5$ and $k = 0.$ .	94
3.4	Heat maps of $A_{\mathbf{k}}(\omega)$ for $t_0 = 1$ , $\omega_0 = 0.5$ and $T = 0.3$ .	96
3.5	Spectral functions for $t_0 = 1$ , $\omega_0 = 0.5$ and $k = \pi$ . In the left panels $T = 0.3$ , while	
	T = 0.7 in the right panels.	96
2.6		
3.6	High-temperature CE, DMFT, and SCMA spectral functions in 1D for $t_0 = 1$ , $\omega_0 =$	07
0.7	0.5, and $k = 0, \pi$ .	97
3.7	CE, DMFT, and SCMA spectral functions close to the atomic limit.	
3.8	Ground state energies, in the Holstein model, as a function of $\alpha^2$ , for $t_0 = 1$ and $T = 0$	
3.9	Effective mass results within the DMFT, CE, and SCMA for $t_0 = 1$ and $T = 0$	104
3.10	Comparison of the CE, DMFT, and SCMA spectral functions in a 2D Holstein model	105
0.11	for $k = 0$ and $t_0 = 1$ .	105
3.11		107
	for a wide range of temperatures. Here $t_0 = \omega_0 = 1$ and $\alpha = 0.5$	
	Comparison of the CE, DMFT, SCMA, and MA spectral functions in 1D for $t_0 = \omega_0 = 1$	1.108
3.13	Comparison of the CE, DMFT, and SCMA spectral functions in 1D for $t_0 = \omega_0 = 1$	
	and $k = \pi/3, 2\pi/3, \dots, \dots, \dots, \dots, \dots, \dots, \dots, \dots, \dots$	
	Comparison of the CE and DMFT heat maps for $t_0 = \omega_0 = 1$	110
3.15	Comparison of the CE, DMFT, and SCMA spectral functions in 1D for $t_0 = 1, \omega_0 =$	
	0.5 and $k = \pi/3, 2\pi/3$	111
3.16	Comparison of the CE, DMFT, SCMA, and MA spectral functions in 1D for $t_0 = 1$ , $\omega_0 = 0.2$ , and $k = 0, \pi$ .	112

	Comparison of the CE, DMFT, and SCMA spectral functions in 1D for $t_0 = 1$ , $\omega_0 = 0.2$ and $k = \pi/3, 2\pi/3$	113 114
III T	ransport properties	116
2.1 2.2 2.3 2.4 2.5	Feynman diagrams for the current-current correlation function. $\dots \dots \dots \dots$ Feynman diagram for the free vertex $\gamma_{\alpha}(\mathbf{p} + \mathbf{q}, \mathbf{p}) \dots \dots \dots \dots \dots \dots$ Alternative way to write Feynman diagrams for $\chi^{\mu\nu} \dots \dots \dots \dots \dots \dots$ Another alternative way to write Feynman diagrams for $\chi^{\mu\nu} \dots \dots \dots \dots \dots \dots \dots$ An example of an irreducible two-particle vertex function $\tilde{\Lambda}$ .	
3.1	Temperature dependence of the mobility for the CE, DMFT, MA, and SCMA	141
5.1 5.2	Approximation for the renormalized vertex function $\Gamma^{\mu}$ in the weak-coupling limit. Ladder approximation for the renormalized vertex function $\Gamma^{\mu}$	155 157
6.1 6.2	Optical conductivities and current-current correlation functions in real and imaginary times in the weak coupling limit $\omega_0 = 1, \lambda = 0.01$	161
	and $T = 1$	162
6.3	Optical conductivities and current-current correlation functions in real and imaginary times in the intermediate coupling regime $\omega_0 = 1.0, \lambda = 0.5, \ldots, \ldots$	163
6.4	Optical conductivities and real-time current-current correlation functions in the inter- mediate coupling regime $\omega_0 = 1.0, \lambda = 1.0, \ldots$	164
6.5	Optical conductivities and real-time current-current correlation functions in the strong coupling regime $\omega_0 = 1.0, \lambda = 2.0$ .	165
6.6	Optical conductivities and real-time current-current correlation functions in the regime close to the adiabatic limit $\omega_0 = 1/3$ , $\lambda = 1$ .	171
6.7	Optical conductivities, normalized to the concentration of charge carriers, close to the antiadiabatic limit $\omega_0 = 3.$	172

## Conclusions

## **V** Appendices

176

## List of Tables

2.1	Integrated spectral weight $I(\omega)$ for different momenta and hopping parameters at $T = 0$ and $\omega_0 = g = 1$ .	65
2.2	Spectral weights of individual peaks near the atomic limit, located at the frequency $\omega = n\omega_0 + E_p$ , for $n = -2, -1, 0, 1, 2, 3$ .	66
2.3	Number of lattice sites N and the maximum hierarchy depth D used for the application of the HEOM method in different regimes at finite temperature	69
2.4	Number of lattice sites $N$ and the maximum hierarchy depth $D$ used for the application of the HEOM method in different regimes at $T = 0$	74
6.1	Number of lattice sites $N$ and the maximum hierarchy depth $D$ that correspond to HEOM/QMC results in Fig. 6.1.	161
6.2	Number of lattice sites $N$ and the maximum hierarchy depth $D$ that correspond to HEOM/QMC results in Figs. 6.3 and 6.4.	164
6.3	Number of lattice sites $N$ and the maximum hierarchy depth $D$ that correspond to HEOM results in Figs 6.6.	171
6.4	Number of lattice sites $N$ and the maximum hierarchy depth $D$ that correspond to the HEOM results in Fig. 6.7.	173
<b>F.</b> 1	Spectral sum rules for $\omega_0 = 1.0, g = 1.0$ at different temperatures.	215
F.2	Sum rules for $\omega_0 = 1, g = \sqrt{2}$ at different temperatures.	216
F.3 F.4	Sum rules for $\omega_0 = 1, g = 0.5$ at different temperatures.	216
г.4 F.5	Sum rules for $\omega_0 = 1, g = 0.75$ at different temperatures	217 217
F.6	Sum rules for $\omega_0 = 1, g = \sqrt{5}$ at different temperatures.	217
F.7	Sum rules for $\omega_0 = 0.2, g = 0.2$ at different temperatures.	218
F.8	Sum rules for $\omega_0 = 0.2$ , $g = 0.5$ at different temperatures.	219
F.9	Sum rules for $\omega_0 = 0.2, g = 0.75$ at different temperatures.	219
F.10		220
<b>F.11</b>	Sum rules for $\omega_0 = 0.2, g = \sqrt{2}$ at different temperatures.	220
	Sum rules for $\omega_0 = 0.5, g = 0.05$ at different temperatures	221
	Sum rules for $\omega_0 = 0.5, g = 0.2$ at different temperatures.	221
	Sum rules for $\omega_0 = 0.5$ , $g = 0.5$ at different temperatures.	
	Sum rules for $\omega_0 = 0.2, g = 0.75$ at different temperatures.	
	Sum rules for $\omega_0 = 0.5$ , $g = 1.0$ at different temperatures.	
<b>F.</b> 1/	Sum rules for $\omega_0 = 0.5, g = \sqrt{2}$ at different temperatures.	223

# List of Abbreviations

СЕ	Cumulant Expansion
СРА	Coherent Potential Approximation
DMFT	Dynamical Mean Field Theory
DMRG	Density Matrix Renormalization Group
ED	Exact Diagonalization
FFT	Fast Fourier Transform
FTLM	Finite Temperature Lanczos Method
НЕОМ	Hierarchical Equations of Motion
MA	Migdal Approximation
QMC	Quantum Monte Carlo
QP	Quasiparticle
SCMA	Self-Consistent Migdal Approximation

# List of Symbols

Symbol	Description
$\overline{c^{\dagger}_{\mathbf{k}} / c_{\mathbf{k}}}$	electron creation/annihilation operator
$a^{\dagger}_{\mathbf{k}} / a_{\mathbf{k}}$	phonon creation/annihilation operator
$t_0$	hopping parameter
$\varepsilon_{\mathbf{k}}$	noninteracting electron dispersion relation
$\omega_0$	Einstein frequency of phonon
g	electron-phonon coupling constant
Т	temperature
$\beta$	inverse temperature $\beta = 1/T$
$G_{\mathbf{k}}(\omega)$	Green's function
$A_{\mathbf{k}}(\omega)$	spectral function
$\Sigma_{\mathbf{k}}(\omega)$	self-energy
$ ho(\omega)$	noninteracting density of electron states
$ au_{\mathbf{k}}$	quasiparticle lifetime
$m^*$	renormalized mass
$m_0$	bare mass
$\mu$	mobility
$ ilde{\mu}$	chemical potential
${\cal F}$	Fourier transform operator
${\cal H}$	Hilbert transform operator
d	number of dimensions of the system
$n_e$	concentration of electrons

Symbol	Description
N	number of lattice sites
V	volume of the system
$\hat{T}_t$	time ordering operator in real time
$\hat{T}_{\tau}$	time ordering operator in imaginary time
$\hat{N}$	total number of electrons operator
$ ilde{ ho}$	density matrix
Z	partition function
f	Fermi function
b	Bose function
$n_{\rm ph}$	$n_{ m ph} = b(\omega_0)$

# Part I Introduction

## **Polaron Physics**

#### **1.1 Electron-Phonon Interaction in General**

Capturing the full many-body effects in systems with electron-phonon interaction remains one of the major ongoing challenges of the solid state physics [1-3]. Because of its ubiquity and importance for a wide range of phenomena, understanding the impact of electron-phonon interaction continues to attract considerable attention for both fundamental research and technical applications. The electron-phonon interaction is responsible for the temperature dependence of carrier mobility in semiconductors, Cooper pairing in superconductors, and a plethora of other phenomena as well [4-6]. It also enables the use of silicon in solar cells by allowing the absorption of visible light through phonon-assisted indirect gap transitions of electrons, which is crucial since the direct band gap of silicon is too large [7, 8]. These and many other examples justify a widespread interest in the study of the effects of electron-phonon interaction in a broad class of materials.

The electron-phonon system is described by the following Hamiltonian<sup>1</sup> [1, 2]

$$H = \sum_{n\mathbf{k}} \varepsilon_{n\mathbf{k}} c^{\dagger}_{n\mathbf{k}} c_{n\mathbf{k}} + \sum_{\mathbf{q}\nu} \omega_{\mathbf{q}\nu} a^{\dagger}_{\mathbf{q}\nu} a_{\mathbf{q}\nu} + \frac{1}{N} \sum_{\substack{\mathbf{k},\mathbf{q}\\mn\nu}} g_{mn\nu}(\mathbf{k},\mathbf{q}) c^{\dagger}_{m\mathbf{k}+\mathbf{q}} c_{n\mathbf{k}} \left( a_{\mathbf{q}\nu} + a^{\dagger}_{-\mathbf{q}\nu} \right), \qquad (1.1)$$

where the phonon-phonon coupling and the higher order electron-phonon coupling<sup>2</sup> (with respect to atomic displacements) are neglected. The first term represents the free electron part of the Hamiltonian, with  $\varepsilon_{n\mathbf{k}}$  and  $c_{n\mathbf{k}}$  being the non-interacting dispersion relation and the electron annihilation operator, respectively. The second term is the free phonon part of the Hamiltonian. Here,  $\omega_{\mathbf{q}\nu}$  is the phonon frequency, while  $a_{\mathbf{q}\nu}$  is the phonon annihilation operator. The last term in Eq. (1.1) describes the electron-phonon interaction, where N is the total number of unit cells of our crystal lattice and  $g_{mn\nu}(\mathbf{k}, \mathbf{q})$  is the electron-phonon coupling strength.

While the electron-phonon systems can be studied both by using the *ab initio* methods [2] and model Hamiltonians, this thesis will be focused on the latter. In this approach, the parameters from Eq. (1.1)  $\varepsilon_{n\mathbf{k}}$ ,  $\omega_{\mathbf{q}\nu}$ , and  $g_{mn\nu}(\mathbf{k}, \mathbf{q})$  are modeled such that the corresponding Hamiltonian in Eq. (1.1) captures the most significant properties of the system we are investigating. For example, in the case when an electron couples to long wavelength acoustical phonons, the electron-phonon coupling constant is of the following form  $g_{mn\nu}(\mathbf{k}, \mathbf{q}) \propto \sqrt{|\mathbf{q}|}$ . Although this type of interaction is present in every crystal, this is often neglected if there is a stronger electron-phonon coupling mechanism, such as the piezoelectric coupling  $g_{mn\nu}(\mathbf{k}, \mathbf{q}) \propto \frac{1}{\sqrt{|\mathbf{q}|}}$  or the Fröhlich coupling  $g_{mn\nu}(\mathbf{k}, \mathbf{q}) \propto \frac{1}{|\mathbf{q}|}$  [9, 10]. The latter is responsible for the emergence of new quasiparticles, called the *polarons*, which represent one of the central themes of this thesis.

<sup>&</sup>lt;sup>1</sup>We set  $\hbar = 1$ .

<sup>&</sup>lt;sup>2</sup>These are important for describing the temperature-dependent band structures.

## **1.2 Polaron Concept**

In ionic solids and polar semiconductors, the strongest electron-phonon coupling mechanism is the Fröhlich coupling. It arises due to the longitudinal optical oscillations of charged ionic cores which create an electric dipole moment that strongly couples to electrons. In the field-theoretical description, we say that the electron is renormalized due to its interaction with the cloud of phononic excitations, thus creating a new quasiparticle called the polaron. The introduction of the polaron concept led to a paradigm shift in which this new quasiparticle, characterized by its effective mass (which is different from the electron band mass) and lifetime, is now the current carrier in the system and hence significantly affects the transport properties of the material.

Historically, the origins of polaron physics can be traced back to Landau's 1933 seminal paper [11] in which he predicted the possibility of electron strongly distorting the crystal lattice, via the Coulomb interaction, and getting self-trapped in thus created potential well<sup>3</sup>. Although immobile, the electron, together with its surrounding potential well, can be recognized as an early manifestation of what would be later termed a polaron. This work was continued by Solomon Pekar who devised the first macroscopic semiclassical model of the polaron. Furthermore, he was the one who coined the term polaron and realized that this quasiparticle is actually mobile [12–15]. While the polaron's effective mass was also calculated within this semiclassical model [16], it was clear that further progress required a fully quantum mechanical and microscopic description of the polaron. In today's research, the most studied quantum models are the Fröhlich model [9, 17] and the Holstein model [18], but it should also be noted that there were also other early attempts of quantum approaches by Pekar [19], Bogoliubov [20] and Tyablikov [21].

### **1.3 Holstein Model**

Although we motivated the polaron concept using the Fröhlich coupling (i.e., the Fröhlich model), the study of polarons in this thesis will actually be conducted in the *Holstein model*. This is the simplest electron-phonon model in which both the coupling and the phonon frequency from Eq. (1.1) are just constant numbers (i.e., momentum independent) [18]. This model was most commonly used to develop and test a variety of different many-body methods [22], which can then subsequently be used in more complex models. Nevertheless, the Holstein molecular crystal model is also very important in order to understand the role of polarons in real materials [23]. This is still a very active field of research fueled by new directions in theoretical studies [4, 24–31] and advances in experimental techniques [32].

The Holstein Hamiltonian is defined as follows

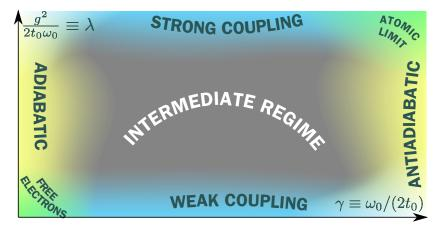
$$H = -t_0 \sum_{\langle ij \rangle} \left( c_i^{\dagger} c_j + H.c \right) -g \sum_i n_i \left( a_i^{\dagger} + a_i \right) + \omega_0 \sum_i a_i^{\dagger} a_i .$$
(1.2)

Here,  $c_i^{\dagger}(a_i^{\dagger})$  are the electron (phonon) creation operators,  $t_0$  is the hopping parameter, g is the electronphonon coupling strength,  $\omega_0$  is the frequency of the dispersionless optical phonons,  $n_i = c_i^{\dagger}c_i$ , and the sum  $\sum_{\langle ij \rangle}$  goes only over the nearest neighbors i and j. We note that the parameters  $t_0$ ,  $\hbar$ ,  $k_B$  and lattice constant will be set to 1. Furthermore, we restrict ourselves to the case when the concentration of electrons in the system is vanishingly small<sup>4</sup>, and we treat the electrons as spinless. This is relevant for the study of weakly doped semiconductors.

Within this model, there are four important energy scales: the temperature T, the hopping parameter  $t_0$ , the phonon frequency  $\omega_0$ , and the electron-phonon coupling constant g. The interplay of these

<sup>&</sup>lt;sup>3</sup>It should be noted that Landau's original goal was to explain the F-centers.

<sup>&</sup>lt;sup>4</sup>As we will see in the next chapter, this can also be interpreted as if there is only a single electron in the whole crystal.



**Figure 1.1:** Schematic plot of different regimes of the 1D Holstein model in the  $(\gamma, \lambda)$  parameter space.

energy scales leads to a large number of parameter regimes. As shown in Fig. 1.1, to characterize these regimes it is common to introduce two dimensionless parameters<sup>5</sup>

$$\lambda = \frac{g^2}{\omega_0 W/2}; \quad \gamma = \frac{\omega_0}{W/2}, \tag{1.3}$$

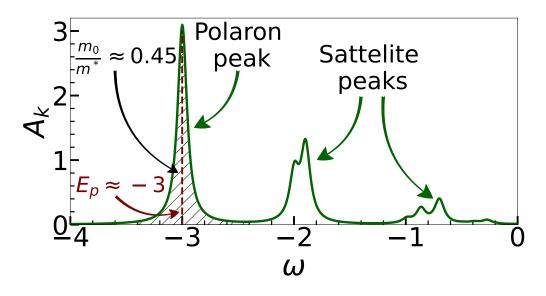
where W/2 is the half bandwidth. Each of these parameter regimes is characterized by different singleparticle and transport properties which, in this thesis, are investigated using the Green's function formalism [1, 33, 34].

#### **1.3.1** Single Particle Properties

The central quantity for investigating the single-particle properties is the spectral function  $A_k(\omega)$ . If the interaction is not too strong and the temperature is not too high, the spectral function typically consists of a sharp quasiparticle peak (i.e., the *polaron peak*) and incoherent background; see Fig. 1.2. The incoherent part can be structureless or exhibit clearly separated features which are called satellite peaks [35]. The spectral function  $A_k(\omega)$  can be interpreted as a probability density for an electron to have an energy  $\omega$ . In addition, quasiparticle properties (ground state energy, effective mass, lifetime) are easily extracted from it (see Fig. 1.2). Furthermore, this quantity is also related to the spectrum of the angle-resolved photoelectron spectroscopy (ARPES) experiment [32, 35–37]. This is an experimental technique for probing a material's band structure, in which electrons, ionized by an incident photon beam, are analyzed in a detector. By measuring the number of detected electrons as a function of their kinetic energy and emission angle, it extracts the information about the momentum and binding energy of the electrons prior to ejection [35].

For the Holstein model, spectral functions can be evaluated analytically only in the weak coupling and the atomic limits [1, 38, 39]. Other regimes have, over the years, been investigated using a large number of numerical approaches. In particular, reliable numerical results for the ground state energy and quasiparticle effective mass were obtained in the late 1990's using the density matrix renormalization group (DMRG) [40, 41] and path integral quantum Monte Carlo (QMC) methods [42], and also within variational approaches [43–45]. At the time, numerically exact spectral functions for a one-dimensional (1D) system were restricted only to the T = 0 case, and were obtained only within the DMRG method [40, 41]. The main drawback of the QMC method is that it gives correlation functions in imaginary time and obtaining spectral functions and dynamical response functions is often

<sup>&</sup>lt;sup>5</sup>In the 1D case  $W/2 = 2t_0$ , which is what we show in Fig. 1.1.



**Figure 1.2:** Schematic plot of the spectral function for k = 0 and T = 0, which illustrates some of the useful properties that can be easily extracted from the spectral function. For example, we see that the position of the polaron peak determines the ground state energy  $E_p$ , while its spectral weight determines the renormalization of the electron mass. We note that the polaron peak is actually a Dirac delta function in the Holstein model, but we used a Lorentzian broadening to make the figure more illustrative.

impossible since the analytical continuation to the real frequency is numerically ill-defined procedure. Interestingly, at finite temperatures the spectral functions were obtained only very recently using finite-T Lanczos (FTLM) [46] and finite-T DMRG [47] methods. All these methods have their strengths and weaknesses depending on the parameter regime and temperature. As usually happens in a strongly interacting many-body problem, a complete physical picture emerges only by taking into account the solutions obtained with different methods.

#### **1.3.2** Transport Properties

Transport properties represent a step further from the investigation of just single-particle properties. One of the most important transport properties are the charge mobility<sup>6</sup> and more generally, the optical conductivity. While both of these quantities are easily connected to experiments, their theoretical calculation is a notoriously difficult task. One of the ways to calculate these quantities in more general systems is by using the Boltzmann kinetic equation. A drawback of this approach is the fact that its domain of validity is not very large. For example, recently studied  $SrTiO_3$  [48] and  $MoS_2$  [32] have sufficiently strong electron-phonon interaction to fall outside the range where the Boltzmann approach is expected to give reliable results. These shortcomings of the Boltzmann approach were overcome by Kubo's linear response theory, which relates the optical conductivity to the current-current correlation function. However, it should be noted that although our task within this approach is thus reduced to the calculation of two-particle correlation functions, the linear response theory by itself does not provide a straightforward prescription to calculate them. In the Holstein model, various approaches have been used for the calculation of these quantities, such as the Hierarchical equations of motion [49], Quantum Monte Carlo [50], and many other methods as well [51–53]. However, obtaining reliable results in real materials still presents a challenge.

In Green's functions formalism, it is natural to express the current-current correlation function as

<sup>&</sup>lt;sup>6</sup>The charge mobility is defined as a DC conductivity normalized to the concentration of charge carriers, and their unit charge.

a sum of two terms: the so-called *bubble term* and the so-called *vertex corrections*. The bubble term is solely determined by the single-particle Green's function and is thus, in conjunction with some other single-particle methods, often applied even in real materials. However, the contribution of vertex corrections is largely unknown and is often neglected without justification. This is why it is important to examine both the capabilities of different methods to calculate the bubble part, as well as determine the significance of vertex corrections. To answer these important questions, the Holstein model, due to its simplicity, presents an ideal starting point.

## 1.4 Thesis Outline

This thesis is divided into three parts. In the remaining portion of this part, we give an overview of some of the most basic known results concerning the single-particle properties of the Holstein model. We consider the two limiting cases (the weak coupling limit and the atomic limit) where the exact analytic solution is possible, and also show how the spectral sum rules are calculated in principle. In addition, we also briefly review the mathematical formalism that we use.

In Part II, the single-particle properties are studied in detail. Motivated by the highly local (i.e., almost *k*-independent) self-energy observed in Ref. [46], an idea arose to apply the DMFT in the Holstein model. A detailed review of this method is given in Chapter 1. In Chapter 2, we apply and thoroughly examine the DMFT in the Holstein model. We find that it provides an excellent, numerically cheap, approximate solution for the spectral functions and quasiparticle properties in the whole range of parameters, in an arbitrary number of dimensions. Surprisingly, a remarkable agreement with reliable benchmarks is observed even in 1D, where the nonlocal correlations are the strongest. In Chapter 3, another interesting many-body technique is examined - the cumulant expansion (CE) method. For this analysis, the DMFT was now used as a benchmark, which is justified because of our earlier findings. Due to the perturbative nature of the CE, it is not expected that it could outperform the DMFT. However, unlike the DMFT, the CE method is easily applied in any system, even in real materials, in a numerically inexpensive way. This is why it is extremely important to examine the range of validity of this increasingly popular method. As it turns out, the Holstein model is particularly useful for this purpose.

The transport properties are studied in Part III of this thesis. In Chapter 1, we briefly review Kubo's linear response theory [54]. This review is continued in Chapter 2 which focuses more specifically on the calculation of the optical conductivity. Here, we derive a variety of useful results such as the different relations between the current-current correlation function (both in real and in imaginary time) and the optical conductivity, the optical sum rule, the expression for the optical conductivity in terms of the spectral functions in the bubble approximation, etc. The numerical results for the mobility in the bubble approximation are presented in Chapter 3. We compare the predictions of the CE, DMFT, as well as the (self-consistent) Migdal approximation. In addition, we analytically prove that the temperature dependence of mobility, at high temperatures, assumes a power law behavior. The rest of the thesis is largely devoted to the study of the vertex corrections in the Holstein model. This is done by first proving the finite-temperature version of the Ward identity in Chapter 4, and then using this result in Chapter 5 it is analytically proved that there are no vertex corrections in the weak coupling and atomic limits of the Holstein model. The vertex corrections in other regimes are studied numerically in Chapter. 6.

## Exploring the Holstein Model: Mathematical Foundations and Basic Results

In Sec. 1.3, we introduced the Holstein model: we defined the corresponding Hamiltonian, explained why this model continues to attract significant interest, and gave an overview of the most important results. In this chapter, we give formal mathematical definitions of the physical quantities that represent the backbone of this work<sup>1</sup>, and also review some basic, already known [38, 55], analytic results which are essential for understanding the rest of this thesis.

## 2.1 Mathematical Foundations

The ground state energy, effective mass, spectral function, and correlation function in imaginary time are among the most important physical properties that characterize many physical systems. All of these quantities can be easily calculated if the one-particle Green's function  $G_{\mathbf{k}}(t)$  is known. Even the optical conductivity, within the so-called bubble approximation, can be expressed using  $G_{\mathbf{k}}(t)$ . Therefore, it is of paramount importance to establish reliable methods of calculating this quantity within the Holstein model, for arbitrary values of parameters  $\omega_0$ , g and T. A detailed discussion of these different methods will be postponed until Part II of this thesis. For now, we will give a definition of this quantity, show how it simplifies when the electron concentration is vanishingly small, which is the case of our interest, and briefly review how  $G_{\mathbf{k}}(t)$  is connected to other physical quantities.

#### 2.1.1 One-Particle Green's Function: Definition

The retarded one-particle Green's function<sup>2</sup> is defined as

$$G_{\mathbf{k}}(t) = -i\theta(t) \left\langle \left\{ c_{\mathbf{k}}(t), c_{\mathbf{k}}^{\dagger} \right\} \right\rangle_{T}, \qquad (2.1)$$

where  $\langle \dots \rangle_T$  denotes the average value in the grand canonical ensemble at temperature T, the curly brackets  $\{,\}$  denote the anticommutator, while

$$c_{\mathbf{k}}(t) = e^{iKt} c_{\mathbf{k}} e^{-iKt}, \quad \text{and} \quad K = H - \tilde{\mu} \hat{N}.$$
(2.2)

Here,  $\hat{N}$  is the electron number operator. Although in some methods, such as the cumulant expansion, Green's function is calculated directly on the real-time axis, it is much more common to work with

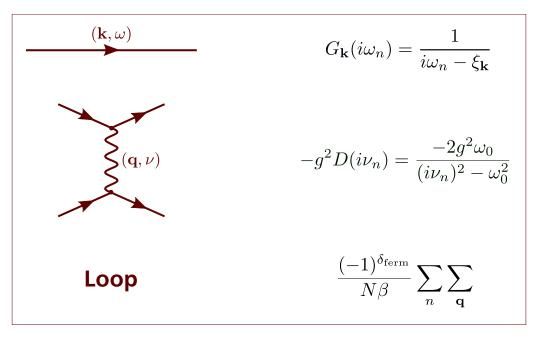
<sup>&</sup>lt;sup>1</sup>Except for the transport properties - these are introduced in Part III of this thesis.

<sup>&</sup>lt;sup>2</sup>For the remainder of this thesis, the abbreviated term "Green's function" refers to the one-particle Green's function, unless explicitly specified otherwise.

methods where the calculation is predominantly carried out in the frequency space

$$G_{\mathbf{k}}(\omega) = \lim_{\varepsilon \to 0^{+}} \int_{-\infty}^{\infty} \mathrm{d}t \, e^{i(\omega + i\varepsilon)t} \, G_{\mathbf{k}}(t) \,. \tag{2.3}$$

In fact, perturbation expansion is also usually performed in the Fourier space. The corresponding Feynman rules can be read off directly from the Hamiltonian in Eq. (1.2), and are summarized in Fig. 2.1.



**Figure 2.1:** Feynman rules for the Holstein model. The quantity  $\delta_{\text{ferm}}$  is equal to unity if the loop is fermionic, white being zero otherwise.

Furthermore, the Fourier space  $G_{\mathbf{k}}(\omega)$  enables us to easily find the spectral function

$$A_{\mathbf{k}}(\omega) = -\frac{1}{\pi} \mathrm{Im} G_{\mathbf{k}}(\omega), \qquad (2.4)$$

which is closely connected to experiments through ARPES measurements. It is important to emphasize that throughout this whole thesis, we assume that the electron concentration is vanishingly small  $n_e \rightarrow 0$ . Some important simplifications arise in this limit, which we now investigate. In fact, we will see that this limit formally allows us to work in the canonical ensemble, with only a single electron in the entire system.

### 2.1.2 One-Particle Green's Function: Simplifications in the Limit of Vanishingly Small Electron Concentration $n_e \rightarrow 0$

In the grand canonical ensemble, the limit of vanishingly small concentration can be formally obtained by setting the chemical potential to be far below the conduction band  $\tilde{\mu} \to -\infty$ . This limit gives rise to some important simplifications. For example, it turns out that the phononic propagator remains unrenormalized [56]. This is easily understood because the creation and annihilation of electron-hole pairs are responsible for the renormalization of the phononic propagator, and there are no holes in the limit  $n_e \to 0$ . As a consequence, the most general self-energy Feynman diagram consists of a single fermion line, and an arbitrary number of attached phonon propagators. Another simplification arising in the limit  $n_e \to 0$  is that we can formally redefine the Green's function, as if there is only a single electron in the whole system. We discuss this further in the following text.

#### **Redefinition of the Green's Function**

Starting from Eq. (2.1), let us expand that expression in the energy basis, i.e., let us use the Lehmann spectral representation

$$G_{\mathbf{k}}(t) = -i\theta(t)\langle c_{\mathbf{k}}(t)c_{\mathbf{k}}^{\dagger}\rangle_{T} - i\theta(t)\langle c_{\mathbf{k}}^{\dagger}c_{\mathbf{k}}(t)\rangle_{T}$$
(2.5a)

$$= \frac{-i\theta(t)}{\mathcal{Z}} \sum_{n} \langle n|e^{-\beta K} e^{iKt} c_{\mathbf{k}} e^{-iKt} c_{\mathbf{k}}^{\dagger}|n\rangle - \frac{i\theta(t)}{\mathcal{Z}} \sum_{n} \langle n|e^{-\beta K} c_{\mathbf{k}}^{\dagger} e^{iKt} c_{\mathbf{k}} e^{-iKt}|n\rangle.$$
(2.5b)

Here  $\mathcal{Z} = \text{Tr}\left[e^{-\beta K}\right]$  is the partition function, and  $|n\rangle$  is the energy basis  $K|n|\rangle = K_n|n\rangle$ . This can be further simplified as follows

$$G_{\mathbf{k}}(t) = \frac{-i\theta(t)}{\mathcal{Z}} \sum_{n} e^{-\beta K_{n}} e^{iK_{n}t} \langle n|c_{\mathbf{k}} \mathbb{1}e^{-iKt}c_{\mathbf{k}}^{\dagger}|n\rangle - \frac{i\theta(t)}{\mathcal{Z}} \sum_{n} e^{-\beta K_{n}} e^{-iK_{n}t} \langle n|c_{\mathbf{k}}^{\dagger} \mathbb{1}e^{iKt}c_{\mathbf{k}}|n\rangle.$$
(2.6)

In the previous expression, we introduced the identity operator 1, which we now expand as  $1 = \sum_{m} |m\rangle \langle m|$ , and obtain

$$G_{\mathbf{k}}(t) = \frac{-i\theta(t)}{\mathcal{Z}} \sum_{n,m} e^{-\beta K_n} e^{i(K_n - K_m)t} \langle n|c_{\mathbf{k}}|m\rangle \langle m|c_{\mathbf{k}}^{\dagger}|n\rangle - \frac{i\theta(t)}{\mathcal{Z}} \sum_{n,m} e^{-\beta K_n} e^{-i(K_n - K_m)t} \langle n|c_{\mathbf{k}}^{\dagger}|m\rangle \langle m|c_{\mathbf{k}}|n\rangle.$$
(2.7)

Since  $e^{-\beta K_n} = e^{-\beta(E_n - \tilde{\mu}\hat{N})}$ , only the terms where  $|n\rangle$  has zero electrons and an arbitrary number of phonons can give a nonzero contribution to  $G_k(t)$ . The second line of Eq. (2.7) thus has to be zero, since it contains  $c_k |n\rangle$ . We are left with only the first line of Eq. (2.7), which corresponds to the first term on the right-hand side of Eq. (2.5a). Hence, we conclude that

$$G_{\mathbf{k}}(t) = \frac{-i\theta(t)}{\mathcal{Z}} \sum_{n,m} e^{-\beta K_n} e^{i(K_n - K_m)t} |\langle n|c_{\mathbf{k}}|m\rangle|^2$$
(2.8a)

$$= \frac{-i\theta(t)}{\mathcal{Z}} \sum_{n} \langle n | e^{-\beta K} e^{iKt} c_{\mathbf{k}} e^{-iKt} c_{\mathbf{k}}^{\dagger} | n \rangle$$
(2.8b)

Furthermore, we note that the states  $|n\rangle$  with zero electrons and an arbitrary number of phonons are also the only ones that give a contribution to the partition function

$$\mathcal{Z} = \sum_{n} \langle n | e^{-\beta K} | n \rangle = \sum_{n} e^{-\beta K_n} = \sum_{n} e^{-\beta E_n} e^{\beta \tilde{\mu} \hat{N}}.$$
(2.9)

This is seen as a consequence of the factor  $e^{\beta \tilde{\mu} \hat{N}}$ , which suppresses the contribution of states with a non-zero number of electrons in the  $\tilde{\mu} \to \infty$  limit. In the following text, this partition function, with only the phononic contribution, will sometimes be denoted by  $Z_p$ .

From Eq. (2.8a), we see that the Green's function in Fourier space can be calculated as

$$G_{\mathbf{k}}(\omega) = -\frac{i}{\mathcal{Z}} \sum_{n,m} |\langle m | c_{\mathbf{k}}^{\dagger} | n \rangle|^2 e^{-\beta K_n} \int_0^{\infty} dt e^{it(\omega + K_n - K_m)}.$$
(2.10)

The corresponding spectral function  $A_{\mathbf{k}}(\omega) = -\frac{1}{\pi} \text{Im} G_{\mathbf{k}}(\omega)$  can be obtained using the following identity

$$\int_0^\infty dt e^{itx} = \pi \delta(x) + i\pi \mathcal{P}\frac{1}{x},\tag{2.11}$$

#### 2.2 - Weak Coupling Regime: Migdal Approximation

giving

$$A_{\mathbf{k}}(\omega) = \frac{1}{\mathcal{Z}} \sum_{n,m} e^{-\beta K_n} |\langle m | c_{\mathbf{k}}^{\dagger} | n \rangle|^2 \delta(\omega + K_n - K_m).$$
(2.12)

We note that the states  $|m\rangle$  have to contain exactly one electron, for the matrix element in Eq. (2.12) to be nonzero. Having in mind that the states  $|n\rangle$  have zero electrons, it follows that  $K_n - K_m = E_n - E_m + \tilde{\mu}$ . Since  $\tilde{\mu} \to -\infty$ , we can ensure that the spectral weight of  $A_k(\omega)$  occurs at finite frequencies if we redefine the spectral function as follows  $A_k(\omega) \to A_k(\omega - \tilde{\mu})$ . An equivalent way to obtain the same result is to simply change  $K \to H$ . The redefined spectral function now reads as

$$A_{\mathbf{k}}(\omega) = \frac{1}{\mathcal{Z}} \sum_{n,m} e^{-\beta E_n} |\langle m | c_{\mathbf{k}}^{\dagger} | n \rangle|^2 \delta(\omega + E_n - E_m).$$
(2.13)

The corresponding Green's function on a real-time axis can be directly read off from Eq. (2.8b) by substituting  $K \to H$ . We note that, since the states  $|n\rangle$  have zero electrons, we can also substitute  $e^{-\beta H} \to e^{-\beta H_{\rm ph}}$ . Hence

$$G_{\mathbf{k}}(\omega) = \frac{-i\theta(t)}{\mathcal{Z}_p} \sum_{n} \langle n | e^{-\beta H_{\rm ph}} e^{iHt} c_{\mathbf{k}} e^{-iHt} c_{\mathbf{k}}^{\dagger} | n \rangle = -i\theta(t) \langle c_{\mathbf{k}}(t) c_{\mathbf{k}}^{\dagger} \rangle_{T,0}, \qquad (2.14)$$

where  $c_{\mathbf{k}}(t)$  is now given by  $c_{\mathbf{k}}(t) = e^{iKt}c_{\mathbf{k}}e^{-iKt}$ , while  $\langle \dots \rangle_{T,0}$  denotes the thermal average over the states with no electrons and an arbitrary number of phonons

$$\langle x \rangle_{T,0} = \frac{\sum_{n} \langle n | e^{-H_{\rm ph}/T} x | n \rangle}{\sum_{n} \langle n | e^{-H_{\rm ph}/T} | n \rangle}.$$
(2.15)

We see that with these new definitions of Green's (and spectral) function, it is as if there is only a single electron in the system. When using these definitions, we will say that we are working in a canonical ensemble. In the remainder of this thesis, depending on the problem, we will often switch back and forth between the canonical and grand canonical ensemble, but we will always take into account the prescription  $A_k(\omega) \rightarrow A_k(\omega - \tilde{\mu})$  that is needed to relate these two.

## 2.2 Weak Coupling Regime: Migdal Approximation

As we already illustrated in Fig. 1.1, the Holstein model possesses quite a few parameter regimes. In general, finding a universal method that gives reliable results in all of these regimes is a challenging task. This is one of the goals of this thesis. However, the aim of this chapter is to get familiar with some already known results, originally derived by Migdal [55], which will help us to build an intuition and a foundation upon which other approaches will be based on.

Here, we explore the weak coupling limit of the Holstein model. In this case, a perturbative approach is possible. If g is very small, it is sufficient to take into account only the lowest-order Feynman diagram of the self-energy. This is known as the *Migdal approximation* (MA) [55]. In the grand canonical ensemble, the corresponding self-energy can be expressed as

$$\Sigma_{\mathbf{k}}(i\omega_n) = \frac{\mathbf{k}, \omega_n}{\mathbf{k}, \omega_n} \xrightarrow{\boldsymbol{\lambda}, \boldsymbol{\omega}, \boldsymbol{\lambda}} \underbrace{\mathbf{k}, \omega_n}{\boldsymbol{\omega}_n - \nu_n} \xrightarrow{\mathbf{k}, \omega_n} (2.16)$$

$$= -\frac{g^2}{\beta N} \sum_{\mathbf{q},\nu_n} \frac{1}{i\omega_n - i\nu_n - \xi_{\mathbf{k}-\mathbf{q}}} \frac{2\omega_0}{(i\nu_n)^2 - \omega^2},$$
 (2.17)

where  $\xi_{\mathbf{k}} = \varepsilon_{\mathbf{k}} - \tilde{\mu}$ . The sum over Matsubara frequencies can be performed using the well-known formula:

$$\frac{1}{\beta} \sum_{\nu_n} F(i\nu_n) = \sum_{\text{poles of F}} \text{Res}\left[-b(z)F(z)\right]$$
(2.18)

where  $b(z) = \frac{1}{e^{\beta z} - 1}$  is the Bose function. In our case:

$$F(z) = \frac{1}{i\omega_n - z - \xi_{\mathbf{k}-\mathbf{q}}} \frac{2\omega_0}{z^2 - \omega_0^2} = \frac{-1}{z - i\omega_n + \xi_{\mathbf{k}-\mathbf{q}}} \left[ \frac{1}{z - \omega_0} - \frac{1}{z + \omega_0} \right].$$

Thus, Eq. (2.17) simplifies to:

$$\Sigma_{\mathbf{k}}(i\omega_n) = \frac{g^2}{N} \sum_{\mathbf{q}} \left[ \frac{-b(\omega_0)}{\omega_0 - i\omega_n + \xi_{\mathbf{k}-\mathbf{q}}} + \frac{b(-\omega_0)}{-\omega_0 - i\omega_n + \xi_{\mathbf{k}-\mathbf{q}}} \right] - \frac{g^2}{N} \sum_{\mathbf{q}} \left[ \frac{b(i\omega_n - \xi_{\mathbf{k}-\mathbf{q}})}{i\omega_n - \xi_{\mathbf{k}-\mathbf{q}} - \omega_0} - \frac{b(i\omega_n - \xi_{\mathbf{k}-\mathbf{q}})}{i\omega_n - \xi_{\mathbf{k}-\mathbf{q}} + \omega_0} \right]$$

The last expression can be further simplified if we use the following properties

$$b(-\omega_0) = -1 - b(\omega_0),$$
 (2.19a)

$$b(i\omega_n - \xi_{\mathbf{k}-\mathbf{q}}) = -f(-\xi_{\mathbf{k}-\mathbf{q}}) = -1 + f(\xi_{\mathbf{k}-\mathbf{q}}),$$
 (2.19b)

where we introduced the Fermi function  $f(z) = \frac{1}{e^{\beta z} + 1}$ , and take into account that we are working in the limit of vanishing electron concentration  $\tilde{\mu} \to -\infty$ , in which case  $f(\xi_{\mathbf{k}-\mathbf{q}}) \approx 0$ . Hence

$$\Sigma_{\mathbf{k}}(i\omega_n) = \frac{g^2}{N} \sum_{\mathbf{q}} \left[ \frac{n_{\rm ph} + 1}{i\omega_n - \xi_{\mathbf{k}-\mathbf{q}} - \omega_0} + \frac{n_{\rm ph}}{i\omega_n - \xi_{\mathbf{k}-\mathbf{q}} + \omega_0} \right],\tag{2.20}$$

where we introduced  $n_{\rm ph} = b(\omega_0)$ . We note that the right-hand side of the above expression is actually independent of k. This is because the summation over q permits us to use a substitution  $\mathbf{q} \rightarrow \mathbf{k} - \mathbf{q}$ . Furthermore, if we perform the Wick rotation  $i\omega_n \rightarrow \omega + i0^+$ , and use a prescription from Sec. 2.1.2 to formally switch to the canonical ensemble (i.e., the formalism when there is only a single electron in the system), the self-energy acquires the following form

$$\Sigma(i\omega_n) = \frac{g^2}{N} \sum_{\mathbf{q}} \left[ \frac{n_{\rm ph} + 1}{\omega - \varepsilon_{\mathbf{q}} - \omega_0 + i0^+} + \frac{n_{\rm ph}}{\omega - \varepsilon_{\mathbf{q}} + \omega_0 + i0^+} \right].$$
(2.21)

By using the density of states  $\rho(\varepsilon)$ , we can get rid of the summation over the momenta, and rewrite the self-energy in the following form<sup>3</sup>

$$\Sigma(i\omega_n) = g^2 \int d\varepsilon \left[ \frac{n_{\rm ph} + 1}{\omega - \varepsilon - \omega_0 + i0^+} + \frac{n_{\rm ph}}{\omega - \varepsilon + \omega_0 + i0^+} \right] \rho(\varepsilon).$$
(2.22)

In Part. II of this thesis, we will see that the integrals of this type are quite relevant for a variety of methods. These will be studied in Secs. 1.8.2 and 1.8.3 of Part II. In particular, both of the terms in Eq. (2.22) are a special case of the much more general integral in Eq. (1.98) of Part II. Since Sec. 1.8.2 in Part II can be read independently of the other sections, we will not repeat the derivation of the solution and just use the end result. In the case of a 1D system with only the nearest neighbor hopping, we can use the solution in Eq. (1.108) of Part II, where we should substitute  $B = \frac{\omega - \omega_0 + i0^+}{2t_0}$  and  $B = \frac{\omega + \omega_0 + i0^+}{2t_0}$  for the first and the second term in Eq. (2.22), respectively.

<sup>&</sup>lt;sup>3</sup>We set the volume of the unit cell to 1.

**Remark 1.** Expressions in Eq. (1.106) of Part II can also be used as a solution of the integral we are examining. However, then we always need to take into account the term  $i0^+$ . In contrast, Eq. (1.108) in Part II permits the  $i0^+$  term to be dropped. This is why the latter form of the solution is much more convenient for numerical implementations.

We note that the solution we obtained for  $\Sigma(\omega)$  can also be written in a more compact form

$$\Sigma(\omega) = g^2 (n_{\rm ph} + 1) S(\omega - \omega_0) + g^2 n_{\rm ph} S(\omega + \omega_0), \qquad (2.23)$$

where  $S(\omega)$  is determined by the following set of relations

$$S(\omega) = (\omega^2 - 4t_0^2)^{-1/2}, \quad \text{for } \omega > 0, \quad (2.24)$$
  

$$\operatorname{Re}S(-\omega) = -\operatorname{Re}S(\omega), \quad \text{for } \omega > 0, \quad (2.25)$$
  

$$\operatorname{Im}S(-\omega) = \operatorname{Im}S(\omega), \quad \text{for } \omega > 0. \quad (2.26)$$

**Remark 2.** The self-energy within the Migdal approximation can also be calculated in the 2D case. However, the analytic solution is not necessarily attainable on a general lattice. The difficulty lies in the calculation of the real part of  $\Sigma(\omega)$ . In contrast,  $\text{Im}\Sigma(\omega)$  can always be expressed in terms of the noninteracting density of states. This is easily seen from Eq. (2.22), since the Plemelj-Sokhotski theorem

$$\frac{1}{x+i0^{+}} = \mathcal{P}\frac{1}{x} - i\pi\delta(x).$$
(2.27)

directly implies that

$$\mathrm{Im}\Sigma(\omega) = -\pi g^2 (n_{\mathrm{ph}} + 1)\rho(\omega - \omega_0) - \pi g^2 n_{\mathrm{ph}}\rho(\omega + \omega_0).$$
(2.28)

## 2.3 Atomic Limit

The atomic limit corresponds to a regime where the atomic sites are completely decoupled, i.e.,  $t_0 = 0$ . As a result, we can concentrate on just a single site, meaning that the relevant Hamiltonian reads as

$$H = -gc^{\dagger}c(a^{\dagger} + a) + \omega_0 a^{\dagger}a.$$
(2.29)

In this case, is is known that this Hamiltonian can be diagonalized by using a unitary, Lang-Fisrov transformation [1, 38]

$$U = e^{\frac{g}{\omega_0}c^{\dagger}c(a-a^{\dagger})} \equiv e^S, \quad \text{where} \quad S \equiv \frac{g}{\omega_0}c^{\dagger}c(a-a^{\dagger}). \tag{2.30}$$

To explicitly check this, let us first investigate how does this unitary transformation affect c and a. Using the Baker–Campbell–Hausdorff theorem, we see that

$$e^{S}ce^{-S} = c + [S,c] + \frac{1}{2!}[S,[S,c]] + \frac{1}{3!}[S,[S,[S,c]]] + \dots$$
 (2.31)

Each of these terms is calculated straightforwardly

$$[S,c] = \left[\frac{gc^{\dagger}c(a-a^{\dagger})}{\omega_{0}},c\right] = -\frac{g}{\omega_{0}}(a-a^{\dagger})\{c^{\dagger},c\}c = -\frac{g}{\omega_{0}}(a-a^{\dagger})c$$
$$[S,[S,c]] = \left[\frac{gc^{\dagger}c}{\omega_{0}}(a-a^{\dagger}), -\frac{g}{\omega_{0}}(a-a^{\dagger})c\right] = \left(-\frac{g(a-a^{\dagger})}{\omega_{0}}\right)^{2}c$$
$$\vdots$$
$$\underbrace{[S,[S,\dots,[S,c]]]}_{n \text{ times}} = \left(-\frac{g(a-a^{\dagger})}{\omega_{0}}\right)^{n}c.$$
(2.32)

Hence, we obtain

$$e^{S}ce^{-S} = \exp\left\{-\frac{g}{\omega_0}(a-a^{\dagger})\right\}c.$$
(2.33)

For a, the analysis is even simpler

$$e^{S}ae^{-S} = a + [S, a] + \frac{1}{2!}[S, [S, a]] + \frac{1}{3!}[S, [S, [S, a]]] + \dots$$
  
$$[S, a] = \frac{gc^{\dagger}c}{\omega_{0}}[a - a^{\dagger}, a] = \frac{ga^{\dagger}a}{\omega_{0}}$$
  
$$[S, [S, a]] = 0, \qquad (2.34)$$

giving

$$e^{S}ae^{-S} = a + \frac{gc^{\dagger}c}{\omega_{0}}.$$
(2.35)

Therefore, the Hamiltonian is transformed as

$$e^{S}He^{-S} = -ge^{S}c^{\dagger}e^{-S}e^{S}ce^{-S}\left(e^{S}a^{\dagger}e^{-S} + e^{S}ae^{-S}\right) + \omega_{0}e^{S}a^{\dagger}e^{-S}e^{S}ae^{-S}$$

$$= -gc^{\dagger}e^{\frac{g}{\omega_{0}}(a-a^{\dagger})}e^{-\frac{g}{\omega_{0}}(a-a^{\dagger})}c\left(a^{\dagger} + \frac{gc^{\dagger}c}{\omega_{0}} + a + \frac{gc^{\dagger}c}{\omega_{0}}\right)$$

$$+ \omega_{0}\left(a^{\dagger} + \frac{gc^{\dagger}c}{\omega_{0}}\right)\left(a + \frac{gc^{\dagger}c}{\omega_{0}}\right)$$

$$= \omega_{0}a^{\dagger}a - \frac{g^{2}c^{\dagger}c}{\omega_{0}},$$
(2.36)

where we used the fact that  $(c^{\dagger}c)^2 = c^{\dagger}c$ . As we see, the Hamiltonian has been diagonalized. Its ground-state energy can be directly read-off, and is given by

$$E_p = -\frac{g^2}{\omega_0}.\tag{2.37}$$

One can now proceed with the calculation of the Green's function. This is actually not completely trivial, even though the Hamiltonian has been diagonalized, due to the fact that  $e^{S}ce^{-S}$  and  $e^{S}ae^{-S}$  do not commute with each other. Nevertheless, this calculation is possible to perform completely analytically using the Feynman disentangling of operators [1], and the result reads as

$$G(\omega) = \sum_{n=0}^{\infty} \frac{\alpha^{2n} e^{-\alpha^2}}{n!} \frac{1}{\omega - n\omega_0 - E_p + i0^+}, \qquad \text{for} \quad T = 0, \qquad (2.38a)$$

$$G(\omega) = \sum_{n=-\infty}^{\infty} \frac{I_n \left( 2\alpha^2 \sqrt{n_{\rm ph}(n_{\rm ph}+1)} \right)}{\omega - n\omega_0 - E_p + i0^+} e^{-(2n_{\rm ph}+1)\alpha^2 + n\frac{\omega_0}{2T}}, \qquad \text{for} \quad T \neq 0.$$
(2.38b)

Here,  $n_{\rm ph} = (e^{\omega_0/T} - 1)^{-1}$ , while  $I_n$  are the modified Bessel functions of the first kind. At T = 0, we see that the spectrum<sup>4</sup> consists of the polaron (ground state) delta peak at  $\omega = E_p$ , which is the lowest energy peak, and a series of delta functions at a distance  $\omega_0$  from each other. Additionally, at finite temperatures, more delta peaks emerge even below the polaron peak.

<sup>4</sup>The spectrum  $A(\omega) = -\frac{1}{\pi} \text{Im} G(\omega)$  is most easily obtained using Eq. (2.27).

## 2.4 Spectral Sum Rules

The *n*th spectral sum rule is defined as follows

$$\mathcal{M}_n(\mathbf{k}) = \int_{-\infty}^{\infty} d\omega A_{\mathbf{k}}(\omega) \omega^n.$$
(2.39)

In principle, knowing all the sum rules is equivalent to knowing the exact spectral function. Therefore, an important characteristic of a given method is its ability to correctly reproduce the spectral sum rules. However, as discussed by Ref. [53], it is much more important for a method to satisfy all the sum rules with decent accuracy, than to be able to reproduce only the first few of them exactly. Nevertheless, even the first few sum rules can give an important insight. In Part II of this thesis, we will use these to show that the so-called cumulant expansion method is not exact in the high-temperature limit.

Within the Holstein mode, it turns out that the arbitrary sum rule can be calculated analytically. One of the ways to do this is using the equation of motion technique, which we briefly review following along the line of Ref [57]. To apply this technique, we first notice that Eq. (2.39) can be rewritten as

$$\mathcal{M}_n(\mathbf{k}) = \left(i\frac{d}{dt}\right)^n \int_{-\infty}^{\infty} d\omega e^{-i\omega t} A_{\mathbf{k}}(\omega) \bigg|_{t\to 0}.$$
(2.40)

Using Eq. (2.13), we obtain

$$\mathcal{M}_{n}(\mathbf{k}) = \left(i\frac{d}{dt}\right)^{n} \frac{1}{\mathcal{Z}} \sum_{n,m} e^{-\beta E_{n}} \langle n|c_{\mathbf{k}}|m\rangle \langle m|c_{\mathbf{k}}^{\dagger}|n\rangle e^{-it(E_{m}-E_{n})} \bigg|_{t\to0}$$
$$= \left(i\frac{d}{dt}\right)^{n} \frac{1}{\mathcal{Z}} \sum_{n,m} e^{-\beta E_{n}} \langle n|e^{iHt}c_{\mathbf{k}}e^{-iHt}|m\rangle \langle m|c_{\mathbf{k}}^{\dagger}|n\rangle \bigg|_{t\to0} = \left(i\frac{d}{dt}\right)^{n} \langle c_{\mathbf{k}}(t)c_{\mathbf{k}}^{\dagger}\rangle \bigg|_{t\to0}. \quad (2.41)$$

As a consequence of the Heisenberg equation of motion  $\frac{dc_k}{dt} = -i[c_k, H]$ , the above expression can be cast into a following form

$$\mathcal{M}_{n}(\mathbf{k}) = \left\langle \underbrace{\left[\dots\left[\left[c_{\mathbf{k}},H\right],H\right]\dots,H\right]}_{n \text{ times}}c_{\mathbf{k}}^{\dagger}\right\rangle_{T}.$$
(2.42)

Within the Holstein model, this can be evaluated for arbitrary n [57]. Although cumbersome, this calculation is completely straightforward. The end results for  $0 \le n \le 8$  are listed in Sec. 2.3 of Part II.

## Part II

# Single particle properties

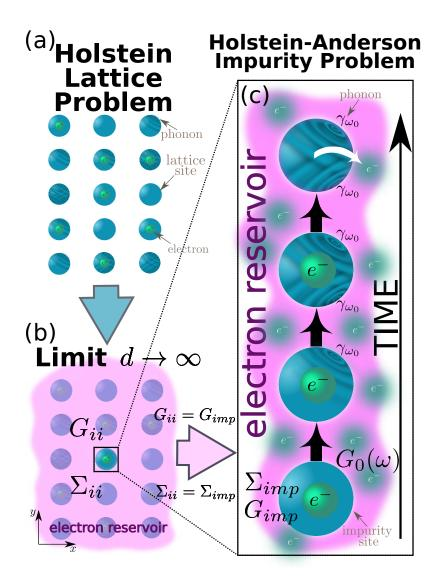
## **Dynamical Mean-Field Theory**

## **1.1 Introduction**

The DMFT is a simple non-perturbative technique that has emerged as a method of choice for the studies of the Mott physics within the Hubbard model [33, 58]. It was developed in the early 1990's [58] and has since significantly contributed to our understanding of the systems with strong electronic correlations [33]. This method fully takes into account local quantum fluctuations and it becomes exact in the limit of infinite coordination number (i.e., the limit of infinite dimensions  $d \to \infty$ ), when the correlations become completely local, meaning that the self-energy  $\Sigma(\omega)$  becomes k-independent. It is approximate in the case of finite-dimensional systems, but its predictions are often reliable in 3D, where the coordination number is already quite large, such as Z = 6 in the case of a simple cubic lattice, or Z = 12 in the case of a face-centered cubic lattice.

It turns out that the DMFT can also be applied to the Holstein model directly on the real frequency axis [56], completely avoiding the use of numerically unstable analytical continuation. It was soon recognized [59, 60] that the DMFT gives qualitatively correct spectral functions and conductivity for the 3D Holstein model. Lowering the number of dimensions of the system increases the importance of non-local correlations. Thus, one might expect that the DMFT solution would not be as accurate in lower-dimensional systems, particularly in 1D. However, this was never explicitly checked, and only the DMFT solution for the Bethe lattice was used in comparisons with the numerically exact results for the ground state properties in one dimension [43, 61]. The quantitative agreement was rather poor suggesting that the DMFT cannot provide a realistic description of the low-dimensional Holstein model due to the importance of nonlocal correlations [39, 43, 61]. It turns out that this is actually a misconception. The FTLM results from Ref. [46] showed that the self-energy has only small k dependence in the 1D Holstein model, for the regime when the electron-phonon coupling strength is comparable to the phonon frequency and the hopping parameter. Guided by this indication, we applied the DMFT in the case of a Holstein model for the finite-dimensional hypercubic lattice [62]. We solved the numerical instabilities that emerged, constructed a highly efficient numerical scheme, gave a comprehensive analysis of this method, and thus explicitly demonstrated that the DMFT can in fact give an accurate description of the single particle properties of the Holstein model in 1D. Having in mind that 1D is the least favorable case for the DMFT since the non-local correlations are the strongest, it is expected that reliable predictions of this method will persist in any number of dimensions as well.

In the subsequent sections of this chapter, we present a detailed review of the dynamical mean-field theory, following Refs. [58, 63] and references therein.



**Figure 1.1:** (a) Our original Holstein lattice problem. Blue and green balls represent lattice sites and electrons, respectively. Phonons are represented as little waves on blue balls. (b) In the  $d \to \infty$  limit we can focus on just one single site, regarding everything else as an electron reservoir. In this limit the problem is fully characterized using only the local Green's function  $G_{ii}$  and local self-energy  $\Sigma_{ii}$ . (c) In the  $d \to \infty$  limit the problem can be fully mapped to the impurity problem. The figure shows one possible scenario of the impurity's time evolution. Since the impurity problem is characterized by the impurity Green's function  $G_{imp}$  and impurity self-energy  $\Sigma_{imp}$ , the mapping is realized by equating  $G_{ii} = G_{imp}$  and  $\Sigma_{ii} = \Sigma_{imp}$ .

## **1.2 Getting to Know DMFT: An Intuitive Approach**

Before giving a formal derivation of the DMFT equations in the subsequent sections, let us first try to understand the foundational concepts using a less rigorous approach<sup>1</sup>. Since DMFT is, as noted in Sec. 1.1, exact when  $d \rightarrow \infty$ , this limit will be used to motivate the main ideas behind this method. Let us start with the finite-dimensional Holstein lattice problem on a hypercubic lattice, shown in Fig. 1.1(a). Since all lattice sites are equivalent, let us focus on one arbitrary lattice site, which we call the *impurity*. One could now ask themselves, how does the impurity perceive its surroundings? In 1D, 2D, and 3D cases, it sees a discrete set of sites with a finite number (2d) of nearest neighbors. However, if we keep increasing the number of dimensions, the impurity's surroundings starts to acquire

<sup>&</sup>lt;sup>1</sup>This is also a convenient place to introduce the terminology that is standardly used.

a structureless form, which we call the (electron) *reservoir*. Thus, it is intuitively clear<sup>2</sup> that in the limit  $d \to \infty$ , our original Holstein lattice problem is equivalent (i.e., reduces to) an effective single-site problem, called the (Holstein-Anderson) *impurity* problem; see Fig. 1.1(b). This is simpler than the original problem, but much more sophisticated than the regular mean-field theory which reduces the original problem to a single-particle problem. In fact, the dynamics of the impurity problem is quite rich, and is illustrated in Fig. 1.1(c). We see that the electrons can hop back and forth between the impurity and the reservoir, and this dynamics can be described by introducing the so-called *Weiss* field  $G_0(\omega)$ , playing the role of the dynamical (i.e., frequency-dependent) mean-field. Furthermore, the impurity site can also accompany an arbitrary number of phonons, where the phonon frequency and electron-phonon coupling strength remain the same as in the lattice formulation of the problem, shown in panel 1.1(a).

The electron-phonon interaction on the impurity site is not taken into account by  $G_0(\omega)$ , which can thus be interpreted as a free propagator. The complete description of the impurity problem, therefore, requires the introduction of another quantity: the full (or interacting) Green's function  $G_{imp}(\omega)$ , which (in the time domain) represents the probability amplitude that the electron will stay at the impurity site. The interpretation of  $G_0(\omega)$  and  $G_{imp}(\omega)$  as the free and interacting Green's function suggests that we could also define the impurity self-energy using the Dyson equation

$$\Sigma_{\rm imp}(\omega) = G_0^{-1}(\omega) - G_{\rm imp}^{-1}(\omega). \tag{1.1}$$

Although this seems unnecessary at this point, this enables us to connect the lattice problem from panel 1.1(a) to the impurity problem from panels 1.1(b) and 1.1(c). To accomplish this, it is natural to require that  $\Sigma_{imp}(\omega)$  and  $G_{imp}(\omega)$  coincide with the corresponding quantities from the original lattice problem  $\Sigma_{ii}(\omega)$  and  $G_{ii}(\omega)$  respectively. This allows us to make the notation simpler in the following text by dropping the subscripts and simply writing

$$\Sigma_{\rm imp}(\omega) = \Sigma_{ii}(\omega) = \Sigma(\omega); \qquad G_{\rm imp}(\omega) = G_{ii}(\omega) = G(\omega)$$
(1.2)

While all of this will be mathematically justified in the sections to come, it is important to note that none of this would be possible if the electron-phonon interaction was not local, meaning that all creation and annihilation operators of the interaction terms have to correspond to the same lattice site. Otherwise, there would be some more complicated interaction between the impurity site and the rest of the lattice, so we could not describe the full dynamics using only the two quantities which are connected via the Dyson equation: the self-energy  $\Sigma_{imp}$  (describing the interaction on the impurity site) and the Weiss field  $G_0$  (describing the hopping, i.e., hybridization between the impurity and the rest of the system).

We have now successfully rewritten our original lattice problem as an impurity problem. However, two questions arise:

- 1. The Weiss field  $G_0(\omega)$  is still unknown. How can we calculate this quantity?
- 2. Once  $G_0(\omega)$  is known, how can we solve the impurity problem? Stated differently, how is the self-energy  $\Sigma(\omega)$  calculated in the impurity problem if  $G_0(\omega)$  is given?

<sup>&</sup>lt;sup>2</sup>Although we give a rigorous proof of all of these statements in the following sections, this statement becomes much more apparent if we note that the self-energy becomes local  $\Sigma_{ij}(\omega) = \Sigma_{ii}(\omega)\delta_{i,j}$  in the limit  $d \to \infty$ . This will be proved in Sec. 1.4 using the skeleton expansion of the self-energy and the fact that it features the Green's functions that scale as  $G_{j_1j_2} \propto 1/\sqrt{Z_{j_1j_2}}$ , where  $Z_{j_1j_2}$  represents the number of sites  $j_2$  which are equivalent to site  $j_1$ . This scaling can be seen as a consequence of the fact that  $G_{j_1j_2}$  is interpreted as the probability amplitude for a particle to hop from between sites  $j_1$  and  $j_2$ .

Starting with the second question, it turns out that the impurity problem can actually be solved completely analytically in terms of the continued fraction expansion. These can also be expressed as recursion relations which are much more convenient for numerical implementations. The derivation will be presented in Sec. 1.9, but for now we just list the results:

$$\Sigma(\omega) = G_0^{-1}(\omega) - G^{-1}(\omega), \qquad (1.3a)$$

$$G(\omega) = \sum_{n=0}^{\infty} \frac{(1 - e^{-\omega_0/T})e^{-n\omega_0/T}}{G_0^{-1}(\omega) - A_n^{(0)}(\omega) - B_n^{(0)}(\omega)},$$
(1.3b)

$$A_n^{(p)}(\omega) = \frac{(n-p)g^2}{G_0^{-1}(\omega + (p+1)\omega_0) - A_n^{(p+1)}(\omega)},$$
(1.3c)

$$B_n^{(p)}(\omega) = \frac{(n+p+1)g^2}{G_0^{-1}(\omega - (p+1)\omega_0) - B_n^{(p+1)}(\omega)},$$
(1.3d)

$$A_n^{(n)}(\omega) = 0, \quad B_n^{(\infty)}(\omega) = 0.$$
 (1.3e)

Eq. (1.3) is known as the *impurity solver*: it takes  $G_0(\omega)$  as an input, and provides  $\Sigma(\omega)$  as an output. To use it, we first need to calculate the quantities  $A_n^{(0)}$  and  $B_n^{(0)}$ , which are determined recursively, starting from (1.3e) and going back to (1.3d) and (1.3c). Then,  $G(\omega)$  is calculated using (1.3b), which enables us to use Dyson Eq. (1.3a) to obtain  $\Sigma(\omega)$ . For T = 0 the equations simplify and the self-energy can be written as

$$\Sigma(\omega) = B_0^{(0)}(\omega). \tag{1.4}$$

Rewriting it as a continued fraction,  $A_n^{(0)}(\omega)$  represents just a finite fraction that takes into account the emission of phonons, while  $B_n^{(0)}(\omega)$  is an infinite continued fraction, which takes into account the absorption of phonons.

Let us now go back to the first question. The Weiss field  $G_0(\omega)$ , and thus the self-energy  $\Sigma(\omega)$  can be determined using the self-consistency loop, as shown in Fig. 1.2. We start by using some initial guess for  $G_0$ , and calculate  $\Sigma(\omega)$  using the impurity solver. Then, we calculate the full Green's function  $G(\omega)$  using

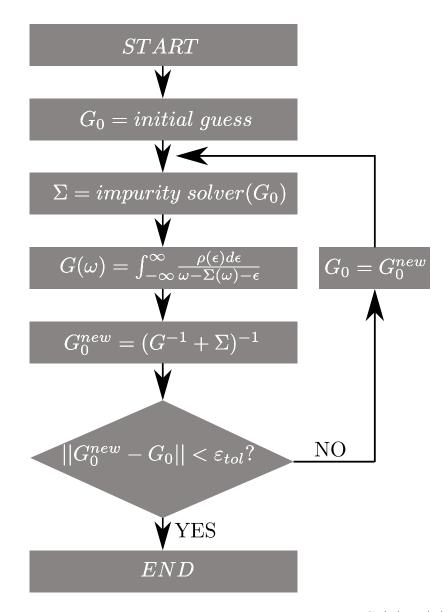
$$G(\omega) = G_{ii}(\omega) = \frac{1}{N} \sum_{\mathbf{k}} \frac{1}{\omega - \Sigma(\omega) - \varepsilon_{\mathbf{k}}} = \int_{-\infty}^{\infty} \frac{\rho(\varepsilon) \, d\varepsilon}{\omega - \Sigma(\omega) - \varepsilon},\tag{1.5}$$

where N is the number of lattice sites,  $\varepsilon_{\mathbf{k}}$  is the noninteracting dispersion relation, and  $\rho(\varepsilon)$  is the noninteracting density of states. Then, the Weiss field in the next interaction  $G_0^{\text{new}}(\omega)$  can be calculated via the Dyson equation. Now, we check whether

$$|G_0^{new}(\omega) - G_0(\omega)| < \varepsilon_{tol}, \tag{1.6}$$

where  $\varepsilon_{tol}$  is a fixed predetermined value of tolerance which is typically somewhere around  $\varepsilon_{tol} \sim 10^{-4}$  or smaller. If Eq. (1.6) is satisfied, the DMFT loop terminates and  $\Sigma$ ,  $G_0$  and G are found. Otherwise,  $G_0^{new}$  is used in the impurity solver and the procedure is repeated until convergence is reached.

We note that the density of states  $\rho(\varepsilon)$  in Eq. (1.5) is the only place where the lattice type comes into play. Hence, even though the DMFT equations were formally derived in the limit  $d \to \infty$ , the algorithm in Fig. 1.2 can also be used in finite-dimensional case, with appropriately chosen  $\rho(\varepsilon)$ . Of course, DMFT should then be regarded as an approximate method.



**Figure 1.2:** Visualization of the DMFT algorithm which connects  $G_0(\omega)$ ,  $\Sigma(\omega)$  and  $G(\omega)$  selfconsistently. The self-energy  $\Sigma(\omega)$  takes into account all many-body effects on the impurity site, whereas  $G_0(\omega)$  is the "free" impurity propagator which incorporates the effects of all other sites.  $G(\omega)$ is the local Green's function.

It should also be mentioned that Eq. (1.5) admits an exact solution in 1D and 2D square lattices with nearest neighbour hopping (see Sec. 1.8):

$$G^{1D}(\omega) = \operatorname{Re} \frac{1}{2t_0 a B(\omega) \sqrt{1 - \frac{1}{B(\omega)^2}}} + i \operatorname{Im} \frac{-i}{2t_0 a \sqrt{1 - B(\omega)^2}}.$$
(1.7)

$$G^{\rm 2D}(\omega) = \frac{K\left(\frac{2}{B(\omega)}\right)}{B(\omega)\pi t_0},\tag{1.8}$$

where  $K(k) \equiv \int_0^{\pi/2} d\theta / \sqrt{1 - k^2 \sin^2 \theta}$  is the complete elliptic integral of the first kind, while

$$B(\omega) = (\omega - \Sigma(\omega))/2t_0. \tag{1.9}$$

In the rest of this chapter, we present a detailed derivation of the DMFT equations. We start by discussing the limit  $d \to \infty$ .

# **1.3 Renormalization of the Physical Quantities in the Limit of Infinite Number of Dimensions** $d \to \infty$

Building upon the heuristic treatment from Secs. 1.1 and 1.2, we now present a more formal analysis of the limit  $d \to \infty$  [58, 63, 64]. To begin with, it is important to note that this limit cannot be performed completely straightforwardly. Otherwise, as we will see, the kinetic energy might become infinitely larger than the potential energy, making this limit trivial. To avoid this, we will show that it is necessary to renormalize the hopping parameter as follows  $t_0 \to t_0/\sqrt{2d}$ . This will turn out to have direct consequences on the scaling of the Green's functions (with respect to d), and most importantly on the self-energy which ultimately proves to be momentum-independent in the  $d \to \infty$  limit.

#### **1.3.1** Renormalization of the Hopping Parameter in the Limit $d \rightarrow \infty$

Before starting our analysis it is important to point out that all energy quantities need to be normalized with respect to the number of lattice sites (or volume) and the concentration of charge carriers  $n_e$ in order to make them finite. This is not a property of the  $d \to \infty$  limit, and needs to be done in the finite-dimensional case as well. The normalization with respect to the concentration of charge carriers is necessary since we are working in the limit when the chemical potential<sup>3</sup> is  $\tilde{\mu} \to -\infty$ . In the following text, we will make our phrasing concise by simply using the term (kinetic or potential) energy, assuming that the given quantity is normalized appropriately.

Let us now determine the scaling of potential and kinetic energy with respect to d. Since the electron-phonon interaction is local in the Holstein model, we see that the potential energy scales as  $O(d^0)$ . However, the electron kinetic part is different. The corresponding noninteracting kinetic energy can be written as

$$\frac{E_{\rm kin}}{Nn_e} = \frac{\int_{-\infty}^{\infty} d\omega \,\omega e^{-\beta\omega} \rho(\omega)}{\int_{-\infty}^{\infty} d\omega \, e^{-\beta\omega} \rho(\omega)},\tag{1.10}$$

where  $\rho(\omega)$  is the density of states, which in the case of hypercubic lattice in d dimensions can be expressed as follows

$$\rho(\omega) = \frac{1}{N} \sum_{\mathbf{k}} \delta(\omega - \varepsilon_{\mathbf{k}}) = \frac{1}{N} \sum_{\mathbf{k}} \delta\left(\omega + 2t_0 \sum_{j=1}^d \cos k_j\right)$$
$$= \int_0^{2\pi} \cdots \int_0^{2\pi} \frac{d^d k}{(2\pi)^d} \delta\left(\omega + 2t_0 \sum_{j=1}^d \cos k_j\right),$$
(1.11)

where we used that the noninteracting dispersion is  $\varepsilon_{\mathbf{k}} = -2t_0 \sum_{j=1}^d \cos k_j$ . Let us now interpret  $k_i$  as a random variable with a probability distribution  $p(k_i) = \frac{1}{2\pi}$ . Then,  $\varepsilon_{\mathbf{k}}$  can be written as a sum

$$\varepsilon_{\mathbf{k}} = \sum_{j=1}^{d} Y_j, \tag{1.12}$$

where  $Y_j = -2t_0 \cos k_j$  are also random variables, while Eq. (1.11) can be is the expectation value

$$\rho(\omega) = \left\langle \delta\left(\omega - \sum_{j=1}^{d} Y_j\right) \right\rangle, \tag{1.13}$$

<sup>&</sup>lt;sup>3</sup>In the case when the chemical potential is finite, the normalization with respect to  $n_e$  is unnecessary.

which can be interpreted as the expectation value of the random variable  $\varepsilon_{\mathbf{k}} = \sum_{j=1}^{d} Y_j$ . Hence, according to the central limit theorem [65], in the limit  $d \to \infty$ , the density of states becomes a Gaussian

$$\rho(\omega) = \frac{1}{\sigma\sqrt{2\pi}} e^{-\frac{\omega^2}{2\sigma^2}},\tag{1.14}$$

where the variance is determined by

$$\sigma^{2} = d\left\langle Y^{2}\right\rangle = 4dt_{0}^{2} \int_{0}^{2\pi} \frac{dk}{2\pi} \cos^{2}k = 2dt_{0}^{2}.$$
(1.15)

Plugging all of this back into Eq. (1.10), we see that the kinetic energy, in the limit of infinite number of dimensions, becomes

$$\frac{E_{\rm kin}}{Nn_e} = \frac{-\beta\sigma^2 e^{\frac{\beta^2\sigma^2}{2}}}{e^{\frac{\beta^2\sigma^2}{2}}} = -\beta\sigma^2.$$
(1.16)

We conclude that, in order to make the kinetic energy scale the same way as the potential energy  $O(d^0)$ , and in order keep the Gaussian variance finite, we need to renormalize the hopping parameter

$$t_0 \to \frac{t_0}{\sqrt{2d}},\tag{1.17}$$

or equivalently to introduce a parameter  $t^*$  that is finite by definition and equal to  $t^* = 2dt_0^2$ .

#### **1.3.2** Renormalization of the Green's Function in the Limit $d \rightarrow \infty$

Let us now inspect what are the consequences of the scaling  $t_0 \propto 1/\sqrt{d}$  on the Green's functions  $G_{ij}(\omega)$ . Before we start, we note that in this section we will consider that the chemical potential is a large, but finite, negative number (instead of  $\tilde{\mu} \rightarrow -\infty$ ). For all our purposes, this is physically equivalent, but makes the analysis somewhat easier since the energy now only needs to be normalized with respect to the number of lattice sites, and not with respect to the charge carrier concentration. We could have also done this in the previous section, in which case we would conclude that  $E_{\rm kin}/N$  is finite if we renormalize the hopping parameter such that  $t_0 \propto 1/\sqrt{d}$ .

#### **1.3.2.1** Renormalization of $G_{ij}(\omega)$ when *i* and *j* are Nearest Neighbours

The kinetic energy can be written as

$$E_{\rm kin} = -t_0 \sum_i \sum_{j \in \delta_i} \langle c_i^{\dagger} c_j \rangle = it_0 \sum_i \sum_{j \in \delta_i} G_{ij}(t \to 0^-), \qquad (1.18)$$

where  $\delta_i$  denotes the sites that are nearest neighbours to site *i*. Since the system is translationally invariant, we conclude that  $G_{ij} = G_{|i-j|}$ , implying that the sum over *i* in Eq. (1.18) actually contains N identical terms. Thus, we conclude that

$$\frac{E_{\rm kin}}{N} = it_0 \sum_{j \in \delta_i} G_{|i-j|}(t \to 0^-).$$
(1.19)

Since the left hand side scales as  $\mathcal{O}(d^0)$ ,  $t_0$  is scaled as  $\mathcal{O}(d^{-\frac{1}{2}})$ , and the sum  $\sum_{j \in \delta_i}$  scales as  $\mathcal{O}(d)$ , we deduce that

$$G_{ij} \propto \frac{1}{\sqrt{d}},$$
 (1.20)

in the case when i and j are nearest neighbours.

#### **1.3.2.2** Renormalization of $G_{ij}(\omega)$ in the Case of Arbitrary *i* and *j*

We first note that the scaling of Green's function with respect to d should not depend on the strength of electron-phonon coupling or the temperature. Hence, the scaling of  $G_{ij}$  can be determined by inspecting the free propagator at T = 0, which can be written as a resolvent [63]

$$G_{ij}(\omega) = \left\langle i \left| \frac{1}{\omega \mathbb{1} - \hat{t}} \right| j \right\rangle, \tag{1.21}$$

where  $\mathbb{1}$  is the identity matrix, and  $\hat{t}$  is the hopping matrix<sup>4</sup>. The scaling of the Green's function  $G_{ij}$  with respect to d is thus solely a consequence of its functional dependence on  $t_0$ . Therefore, one of the ways to proceed is to calculate the leading terms, with respect to  $t_0$ , of the co-factors and determinant of the matrix  $\omega \mathbb{1} - \hat{t}$ . The ratio of these two quantities represents the leading term of Eq. (1.21). These are most easily calculated using

$$\begin{vmatrix} a_{11} & a_{12} & a_{13} & a_{14} & \dots \\ a_{21} & a_{22} & a_{23} & a_{24} & \dots \\ a_{31} & a_{32} & a_{33} & a_{34} & \dots \\ a_{41} & a_{42} & a_{43} & a_{44} & \dots \\ \vdots & \vdots & \vdots & \vdots & \ddots \end{vmatrix} = \sum_{\sigma} \operatorname{sign}(\sigma) a_{1\sigma(1)} a_{2\sigma(2)} a_{3\sigma(3)} a_{4\sigma(4)} \dots,$$
(1.22)

where we sum over all possible permutations  $\sigma$ . Using this, we get

$$G_{ij} \propto d^{-\frac{1}{2} \|\mathbf{R}_i - \mathbf{R}_j\|},\tag{1.23}$$

where  $\|\mathbf{R} - \mathbf{R}'\|$  denotes the so-called Manhattan distance. It is defined by

$$\|\mathbf{R} - \mathbf{R}'\| = \sum_{r=1}^{d} |\mathbf{R}_r - \mathbf{R}'_r|.$$
(1.24)

This result could have been expected since it is in line with our physical intuition: since the hopping part of the Hamiltonian connects only the nearest neighbors, the particle needs  $||\mathbf{R}_i - \mathbf{R}_j||$  hops in order to get from site *i* to site *j*. Due to the fact that the Green's function between nearest neighbors scales as  $1/\sqrt{d}$  (see Eq. (1.20)), we could anticipate that  $G_{ij} \propto (1/\sqrt{d})^{||\mathbf{R}_i - \mathbf{R}_j||}$ . However, it is important to note that we cannot set  $G_{ij} \rightarrow 0$ , even in the strict limit  $d \rightarrow \infty$ . This is because, although  $G_{ij}$  gives infinitely small contribution, there are infinitely many paths that an electron can take. Thus, the overall contribution can be finite.

Our next task is to see what kind of implications does the scaling law of Green's function has on the self-energy.

## **1.4** Self-energy in the Limit of an Infinite Number of Dimensions

The self-energy can be written as a sum of one-particle irreducible Feynman diagrams, as shown in the first row of Fig. 1.3. Since the Green's functions are scaled as in Eq. (1.23), it is expected that this will have direct consequences on the self-energy: in fact, it turns out that the self-energy is local  $\Sigma_{ij}(\omega) = \Sigma_{ii}(\omega) \cdot \delta_{i,j}$ . In other words, the self-energy is momentum independent in the Fourier space  $\Sigma_{\mathbf{k}}(\omega) = \Sigma(\omega)$ . This was originally proved by Metzner and D. Vollhardt. Here, we review the proof of that statement.

In the first row of Fig. 1.3, the self-energy is written as a functional of the free propagator  $\Sigma[G_0]$ . It is also possible to express it as functional of the interacting propagator  $\Sigma[G]$ , by replacing the solid

<sup>&</sup>lt;sup>4</sup>Hopping matrix looks the same as the Hamiltonian matrix if we set  $g \to 0$  and  $\omega_0 \to 0$ .

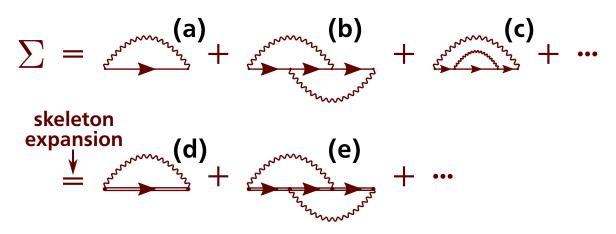
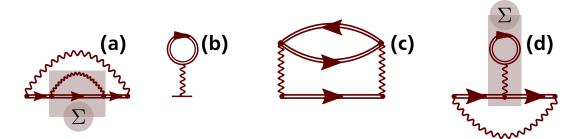


Figure 1.3: Feynman diagrams for the self-energy.

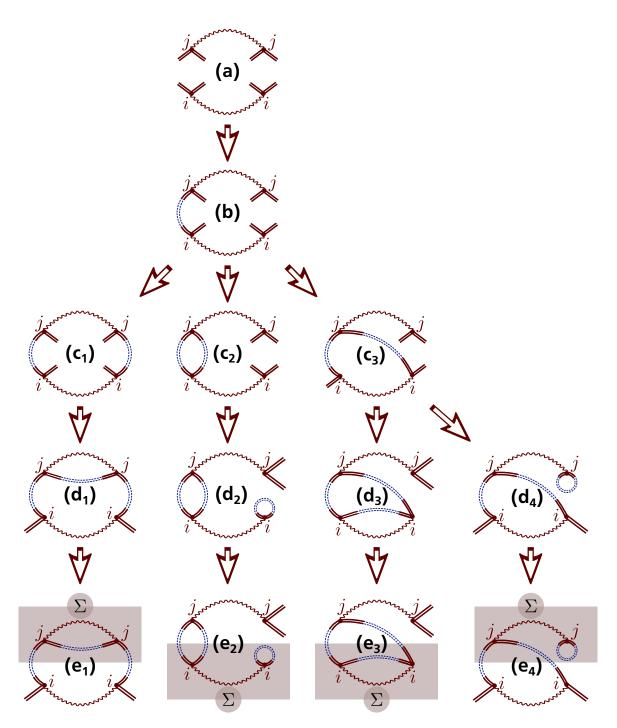
lines (noninteracting propagators) with double solid lines (interacting propagators), and omitting the diagrams that have the self-energy insertions (for example, see Fig.1.4(a)) in order to avoid double counting of the diagrams. As a result, we get the so-called *skeleton expansion*, which is shown in the second row of Fig. 1.3. In Fig. 1.4 we show some diagrams that are omitted in the skeleton



**Figure 1.4:** Examples of diagrams that are not included in the skeleton expansion of the self-energy. Panel (a) is not included as the fermion line has self-energy insertion. Panels (b) and (c) do not contribute in the limit of vanishing electron concentration, which is the case we are considering. Otherwise, these diagrams would be included. The diagram in panel (d) is not contributing in the limit of vanishing electron concentration, it also has a self-energy insertion.

expansion, either due to the self-energy insertions or due to the fact that they do not contribute in the limit of vanishing electron concentration. We note that the derivation that we present (about the k-independence of the self-energy) will also work in the case when the electron concentration is finite, i.e., in the case when the diagrams in Figs. 1.4(b)-1.4(c) would be included.

To proceed, we first prove that every two vertices of the self-energy skeleton diagrams have to be connected by at least three distinct paths. We will prove this by contradiction. Suppose that there exist two vertices *i* and *j* (see panel 1.5(a)), in the skeleton expansion of the self-energy, that are connected by two or less distinct paths. We immediately see that a path between these necessarily has to exist, in order for the diagram to be connected; see Fig. 1.5(b). In fact, there also needs to be a second path between *i* and *j*. Otherwise, the diagram would not be one-particle irreducible. All three possibilities in which two paths can connect *i* and *j* are shown in Figs. 1.5(c<sub>1</sub>)-1.5(c<sub>3</sub>). Now, we need to establish what happens to the rest of the fermion lines that are not connected to anything. From the form of the bare electron-phonon vertex, we see that each fermion line is connected to either a vertex or to an ingoing/outgoing line. Thus, two fermion lines from Figs. 1.5(c<sub>1</sub>)-1.5(c<sub>3</sub>) have to be connected to an ingoing/outgoing line (there is only one ingoing and one outgoing line), while other two are somehow connected. As we supposed that there is no third path that connects *i* and *j*, Figs. 1.5(d<sub>1</sub>)-1.5(d<sub>4</sub>)



**Figure 1.5:** Visual proof that every two vertices (here denoted by i and j) have to be connected by at least three distinct paths (the blue dotted line denotes one distinct path, which does not have to go directly from i to j, and may traverse intermediate vertices in between.).

illustrate all forms that a diagram might assume. However, each of these diagrams has a self-energy insertion see Figs.  $1.5(e_1)-1.5(e_4)$ . Hence, these are not skeleton diagrams, which is a contradiction. We conclude that the assumption must have been false, which means that there are at least three distinct paths between each two vertices of the self-energy skeleton diagrams.

Let us now choose arbitrary vertex i, and keep it fixed. Then, for every other internal vertex j, we need to take into account at least three distinct paths between i and j, and the summation over j. The sites j, and thus the summation over j, can be divided into classes, such that each class consists of mutually equivalent sites. In each of these classes,  $\|\mathbf{R}_i - \mathbf{R}_j\|$  is constant. Thus, the contribution of propagators, going from i to j is of the order of  $\mathcal{O}(d^{-\frac{3}{2}}\|\mathbf{R}_i - \mathbf{R}_j\|)$ , or less if we pass through some

additional sites between *i* and *j* (see Eq. (1.23)). Furthermore, the contribution of the sum over the class we are considering can be at most of the order of  $\mathcal{O}(d^{\|\mathbf{R}_i-\mathbf{R}_j\|})$ . The overall contribution for  $i \neq j$  is thus of the order of  $\mathcal{O}(d^{-\frac{1}{2}\|\mathbf{R}_i-\mathbf{R}_j\|})$ , or less, while it is of the order of  $\mathcal{O}(d^0)$  for i = j. From here, we can deduce that all propagators in the skeleton expansion of the self-energy are local propagators  $G_{ii}(\omega)$ . As a consequence, we do not have to worry about the conservation of momentum at the vertices. Furthermore, we can also see that the self-energy is diagonal in coordinate representation  $\Sigma_{ij}(\omega) = \Sigma_{ii}(\omega)\delta_{i,j}$ , i.e., momentum independent in Fourier space  $\Sigma_{\mathbf{k}}(\omega) = \Sigma(\omega)$ . This can be further confirmed from the definition of Fourier transform, using the translational invariance  $\Sigma_{i,j}(\omega) = \Sigma_{i-j}(\omega)$ 

$$\Sigma_{\mathbf{k}}(\omega) = \sum_{j} e^{i\mathbf{k}\mathbf{R}_{j}} \Sigma_{j}(\omega).$$
(1.25)

As before, we can break the sum into the sum over different classes, and a sum within each class. Then,  $\Sigma_j(\omega)$  scales as  $\mathcal{O}(d^{-\frac{3}{2}\|\mathbf{R}_j\|})$ , as there are at least three paths between site 0 and j. Furthermore, the sum over the elements of one class scales as  $\mathcal{O}(d^{\|\mathbf{R}_j\|})$ . Hence, only the term j = 0 gives a nonvanishing contribution in the limit  $d \to \infty$ , proving that the self-energy is indeed local.

Our next step is to prove that the Holstein lattice model can be mapped onto the impurity problem, in the limit  $d \to \infty$ . Before we do that, let us first reduce the number of degrees of freedom by integrating out the phonons. This way, the rest of the derivation will be completely analogous to the derivation in the Hubbard model.

## **1.5** Integrating out the Phononic Degrees of Freedom

The Hamiltonian in Eq. (1.2) defines the Holstein model. Equivalently, we can also switch to the functional formalism, where the partition function can be written as a path integral over the electronic and phononic degrees of freedom of  $e^{-S}$ , where S is the action of our theory. As we will see, the integral over the phononic degrees of freedom can be performed exactly as a consequence of the fact that the Hamiltonian (1.2) is linear with respect to  $a^{\dagger}$  and a. As a result, we get an effective action, where only the electronic degrees of freedom are left. Now the resulting electron-electron interaction is much more complicated: although still local, it is now time (i.e., frequency) dependent. These retardation effects are a compensation for the phonons<sup>5</sup>. Nevertheless, we will see that we can still perform an exact mapping to the impurity problem in the limit  $d \to \infty$ . This is a consequence of the fact that DMFT can capture temporal correlations exactly, while spatial correlations are neglected.

Let us now be more mathematically formal. Let  $\phi$  be phononic field, and  $\psi$  Grasmann electron field. Then, the partition function can be written as follows [66, 67]

$$\mathcal{Z} = \int D[\bar{\psi}, \psi] \int D[\bar{\phi}, \phi] \exp\left\{-S_{\rm el}[\bar{\psi}, \psi] - S_{\rm ph}[\bar{\phi}, \phi] - S_{\rm el-ph}[\bar{\phi}, \phi, \bar{\psi}, \psi]\right\},\tag{1.26}$$

where

$$S_{\rm el}[\bar{\psi},\psi] = \int_0^\beta d\tau \left[\sum_j \bar{\psi}_j(\tau) \left(\frac{\partial}{\partial \tau} - \tilde{\mu}\right) \psi_j(\tau) + H_{\rm el}(\bar{\psi},\psi)\right],\tag{1.27a}$$

$$S_{\rm ph}[\bar{\phi},\phi] = \int_0^\beta d\tau \left[ \sum_j \bar{\phi}_j(\tau) \frac{\partial}{\partial \tau} \phi_j(\tau) + H_{\rm ph}(\bar{\phi},\phi) \right], \qquad (1.27b)$$

$$S_{\rm el-ph}[\bar{\phi},\phi,\bar{\psi},\psi] = \int_0^\beta d\tau H_{\rm el-ph}[\bar{\phi},\phi,\bar{\psi},\psi].$$
(1.27c)

<sup>&</sup>lt;sup>5</sup>The analogous situation happens in a more familiar example of electrodynamics.

 $H_{\rm el}(\bar{\psi},\psi), H_{\rm ph}(\bar{\phi},\phi)$ , and  $H_{\rm el-ph}[\bar{\phi},\phi,\bar{\psi},\psi]$  are given by<sup>6</sup> Eq. (1.2), after we perform the substitution  $c \to \psi(\tau), c^{\dagger} \to \bar{\psi}(\tau), a \to \phi(\tau)$ , and  $a^{\dagger} \to \bar{\phi}(\tau)$ , which works both in the coordinate and Fourier space. Let us write these out explicitly:

$$H_{\rm el} = -t_0 \sum_{\langle ij\rangle} \left( \bar{\psi}_i(\tau) \psi_j(\tau) + \bar{\psi}_j(\tau) \psi_i(\tau) \right) = \sum_{\mathbf{k}} \varepsilon_{\mathbf{k}} \bar{\psi}_{\mathbf{k}}(\tau) \psi_{\mathbf{k}}(\tau), \qquad (1.28a)$$

$$H_{\rm ph} = \omega_0 \sum_i \bar{\phi}_i(\tau) \phi_i(\tau) = \omega_0 \sum_{\mathbf{k}} \bar{\phi}_{\mathbf{k}}(\tau) \phi_{\mathbf{k}}(\tau), \qquad (1.28b)$$

$$H_{\rm el-ph} = -g \sum_{i} \bar{\psi}_{i}(\tau) \psi_{i}(\tau) \left( \bar{\phi}_{i}(\tau) + \phi_{i}(\tau) \right)$$
  
$$= -\frac{g}{\sqrt{N}} \sum_{\mathbf{k},\mathbf{q}} \bar{\psi}_{\mathbf{k}+\mathbf{q}}(\tau) \psi_{\mathbf{k}}(\tau) \left( \bar{\phi}_{-\mathbf{q}}(\tau) + \phi_{\mathbf{q}}(\tau) \right)$$
  
$$= -\frac{g}{\sqrt{N}} \sum_{\mathbf{q}} n_{-\mathbf{q}}(\tau) \left( \bar{\phi}_{-\mathbf{q}}(\tau) + \phi_{\mathbf{q}}(\tau) \right), \qquad (1.28c)$$

where  $n_{\mathbf{q}} = \sum_{\mathbf{k}} \bar{\psi}_{\mathbf{k}} \psi_{\mathbf{k}+\mathbf{q}}$  is the Fourier transform of  $n_i = \bar{\psi}_i \psi_i$ . Let us now rewrite Eq. (1.26) as

$$\mathcal{Z} = \int D[\bar{\psi}, \psi] e^{-S_{\rm el}[\bar{\psi}, \psi]} \underbrace{\int D[\bar{\phi}, \phi] \exp\left\{-S_{\rm ph}[\bar{\phi}, \phi] - S_{\rm el-ph}[\bar{\phi}, \phi, \bar{\psi}, \psi]\right\}}_{\mathcal{Z}_1}.$$
 (1.29)

If we integrate over  $\bar{\phi}$  and  $\phi$ , we can introduce  $S_1$  such that  $\mathcal{Z}_1 = const \cdot e^{-S_1[\bar{\psi},\psi]}$ , and the whole partition function can be written as

$$\mathcal{Z} = const \cdot \int D[\bar{\psi}, \psi] e^{-S_{\rm el}[\bar{\psi}, \psi]} e^{-S_1[\bar{\psi}, \psi]} \equiv const \cdot \int D[\bar{\psi}, \psi] e^{-S_{\rm eff}[\bar{\psi}, \psi]}.$$
 (1.30)

Here, we introduced the so-called effective action  $e^{-S_{\text{eff}}[\bar{\psi},\psi]}$ , where the phononic degrees of freedom have been integrated out. Calculating this quantity is the main task of this section.

To do so, we first perform the Fourier transform of the field operators from the imaginary time  $\tau$  to the Matsubara frequency space, in order to get rid of the derivative with respect to  $\tau$  in Eq. (1.27)

$$\phi_{\mathbf{q},n} = \frac{1}{\sqrt{\beta}} \int_0^\beta d\tau \phi_{\mathbf{q}}(\tau) e^{i\nu_n \tau}, \qquad \qquad \phi_{\mathbf{q}}(\tau) = \frac{1}{\sqrt{\beta}} \sum_n \phi_{\mathbf{q},n} e^{-i\nu_n \tau}, \qquad (1.31a)$$

$$\psi_{\mathbf{q},n} = \frac{1}{\sqrt{\beta}} \int_0^\beta d\tau \psi_{\mathbf{q}}(\tau) e^{i\omega_n \tau}, \qquad \qquad \psi_{\mathbf{q}}(\tau) = \frac{1}{\sqrt{\beta}} \sum_n \psi_{\mathbf{q},n} e^{-i\omega_n \tau}, \qquad (1.31b)$$

where  $\nu_n = 2n\pi T$  and  $\omega_n = (2n+1)\pi T$  are the bosonic and fermionic Matsubara frequencies respectively. Since  $n_{-q}$  consists of two fermionic operators, it is a bosonic operator. Hence:

$$n_{-\mathbf{q}}(\tau) = \frac{1}{\sqrt{\beta}} \sum_{n} n_{-\mathbf{q},n} e^{-i\nu_n \tau},$$
(1.32a)

$$n_{-\mathbf{q},n} = \frac{1}{\sqrt{\beta}} \int_0^\beta d\tau n_{-\mathbf{q}}(\tau) e^{i\nu_n\tau} = \frac{1}{\sqrt{\beta}} \int_0^\beta d\tau \sum_{\mathbf{k}} \bar{\psi}_{\mathbf{k}+\mathbf{q}}(\tau) \psi_{\mathbf{k}}(\tau) e^{i\nu_n\tau}.$$
 (1.32b)

<sup>6</sup>We note that Eq. (1.2) is written in the 1D case, while now we need to work in the *d* dimensional case. This is only reflected in  $H_{\rm el}$ , which in this case reads as  $H_{\rm el} = -t_0 \sum_{\langle ij \rangle} \left( c_i^{\dagger} c_j + \text{H.c.} \right) = -\sum_{ij} t_{ij} c_i^{\dagger} c_j$ , where  $t_{ij} = t_0$  if *i* and *j* are nearest neighbours, while otherwise being  $t_{ij} = 0$ .

Now, plugging Eqs. (1.32), (1.31) into Eq. (1.28), and all of this into Eq. (1.27), we see that  $\mathcal{Z}_1$  from Eq. (1.30) can be straightforwardly calculated as follows

$$\mathcal{Z}_{1} = \int D[\bar{\phi}, \phi] \exp\left\{-\sum_{\mathbf{q}, n} \bar{\phi}_{\mathbf{q}, n}(\omega_{0} - i\nu_{n})\phi_{\mathbf{q}, n} + \frac{g}{\sqrt{N}}\sum_{\mathbf{q}, n} n_{-\mathbf{q}, n}\left(\phi_{\mathbf{q}, -n} + \bar{\phi}_{-\mathbf{q}, n}\right)\right\}.$$
 (1.33)

The factor  $g/\sqrt{N}$  multiplies two terms: let us make the substitution  $n \to -n$  in the first of those terms and a substitution  $\mathbf{q} \to -\mathbf{q}$  in the second of those terms

$$\mathcal{Z}_{1} = \int D[\bar{\phi}, \phi] \exp\left\{-\sum_{\mathbf{q}, n} \bar{\phi}_{\mathbf{q}, n}(\omega_{0} - i\nu_{n})\phi_{\mathbf{q}, n} + \frac{g}{\sqrt{N}}\sum_{\mathbf{q}, n} \left(n_{-\mathbf{q}, -n}\phi_{\mathbf{q}, n} + n_{\mathbf{q}, n}\bar{\phi}_{\mathbf{q}, n}\right)\right\}.$$
 (1.34)

This is now a standard Gaussian integral that is calculated as follows

$$\int D[\bar{v}, v] e^{-\bar{v}Av + \bar{w}v + \bar{v}w'} = \frac{1}{\det A} e^{\bar{w}A^{-1}w}.$$
(1.35)

Thus  $\mathcal{Z}_1$  reduces to

$$\mathcal{Z}_{1} = \prod_{\mathbf{q},n} \frac{1}{\omega_{0} - i\nu_{n}} \exp\left\{\frac{g^{2}}{N} \sum_{\mathbf{q},n} \frac{n_{-\mathbf{q},-n} n_{\mathbf{q},n}}{\omega_{0} - i\nu_{n}}\right\}$$
$$= \prod_{\mathbf{q},n} \frac{1}{\omega_{0} - i\nu_{n}} \exp\left\{\frac{g^{2}}{N} \sum_{\mathbf{q},n} \frac{\omega_{0}}{\omega_{0}^{2} + \nu_{n}^{2}} n_{-\mathbf{q},-n} n_{\mathbf{q},n}\right\},$$
(1.36)

where the last equality is obtained using the fact that  $\sum_{n} \frac{i\nu_n}{\omega_0^2 + \nu_n^2} n_{-\mathbf{q},-n} n_{\mathbf{q},n}$  is vanishing. This is seen as a consequence of the fact that the expression under the summation is an odd function of n. Hence, we finally obtain an expression for  $S_{\text{eff}}$  from Eq. (1.30)

$$S_{\text{eff}}[\bar{\psi},\psi] = S_{\text{el}}[\bar{\psi},\psi] + S_{1}[\bar{\psi},\psi] = S_{\text{el}}[\bar{\psi},\psi] - \ln \mathcal{Z}_{1}$$
$$= S_{\text{el}}[\bar{\psi},\psi] - \frac{g^{2}}{N} \sum_{\mathbf{q},n} \frac{\omega_{0}}{\omega_{0}^{2} + \nu_{n}^{2}} n_{-\mathbf{q},-n} n_{\mathbf{q},n} + \sum_{\mathbf{q},n} \ln \left(\omega_{0} - i\nu_{n}\right).$$
(1.37)

The first and the last term represent the free electron and the free phonon action respectively, while the middle term represents the effective electron-electron interaction. Since we are interested in the electron Green's function, the free phonon action is unimportant, and will hence be dropped in the further analysis.

Let us now concentrate on the effective electron-electron interaction

$$S_{\rm eff}^{\rm el-el}[\bar{\psi},\psi] = -\frac{g^2}{N} \sum_{\mathbf{q},n} \frac{\omega_0}{\omega_0^2 + \nu_n^2} n_{-\mathbf{q},-n} n_{\mathbf{q},n}.$$
 (1.38)

If we go back to the  $\tau$  domain, we can explicitly see the retarded nature of effective electron-electron interaction

$$S_{\text{eff}}^{\text{el-el}}[\bar{\psi},\psi] = -\frac{g^2}{N} \sum_{\mathbf{q}} \frac{\omega_0}{\omega_0^2 + \nu_n^2} \frac{1}{\sqrt{\beta}} \int_0^\beta d\tau_1 \sum_{\mathbf{k}_1} \bar{\psi}_{\mathbf{k}_1-\mathbf{q}}(\tau_1) \psi_{\mathbf{k}_1}(\tau_1) e^{i\nu_n\tau_1} \\ \times \frac{1}{\sqrt{\beta}} \int_0^\beta d\tau_2 \sum_{\mathbf{k}_2} \bar{\psi}_{\mathbf{k}_2+\mathbf{q}}(\tau_2) \psi_{\mathbf{k}_2}(\tau_2) e^{-i\nu_n\tau_2}.$$
(1.39)

If we now recall that the phonon propagator reads as

$$D_{\mathbf{q}}(\tau - \tau') \equiv -\left\langle \hat{T}_{\tau} \left( a_{\mathbf{q}}(\tau) + a_{-\mathbf{q}}^{\dagger}(\tau) \right) \left( a_{\mathbf{q}}(\tau') + a_{-\mathbf{q}}^{\dagger}(\tau') \right) \right\rangle$$
$$= \frac{1}{\beta} \sum_{n} \frac{2\omega_{0}}{(i\nu_{n})^{2} - \omega_{0}^{2}} e^{-i\nu_{n}(\tau - \tau')} \equiv D(\tau - \tau'), \qquad (1.40)$$

then Eq. (1.39) can be straightforwardly transformed to

$$S_{\text{eff}}^{\text{el-el}}[\bar{\psi},\psi] = \frac{g^2}{2N} \int_0^\beta d\tau_2 \int_0^\beta d\tau_1 \sum_{\mathbf{q},\mathbf{k}_1,\mathbf{k}_2} D(\tau_2 - \tau_1) \bar{\psi}_{\mathbf{k}_2+\mathbf{q}}(\tau_2) \bar{\psi}_{\mathbf{k}_1-\mathbf{q}}(\tau_1) \psi_{\mathbf{k}_1}(\tau_1) \psi_{\mathbf{k}_2}(\tau_2). \quad (1.41)$$

If we now also go back from the momentum to coordinate space, the whole  $S_{\rm eff}$  can be written as<sup>7</sup>

$$S_{\text{eff}}[\bar{\psi},\psi] = \int_{0}^{\beta} d\tau \left\{ \sum_{j} \bar{\psi}_{j}(\tau) \left( \frac{\partial}{\partial \tau} - \tilde{\mu} \right) \psi_{j}(\tau) - t_{0} \sum_{\langle ij \rangle} \left( \bar{\psi}_{i}(\tau) \psi_{j}(\tau) + \bar{\psi}_{j}(\tau) \psi_{i}(\tau) \right) + \frac{g^{2}}{2} \int_{0}^{\beta} d\tau' D(\tau - \tau') \sum_{j} \bar{\psi}_{j}(\tau) \bar{\psi}_{j}(\tau') \psi_{j}(\tau') \psi_{j}(\tau) \right\}$$
(1.42)

In order to see how this effective action is connected to the impurity problem, we use the so-called cavity method.

## 1.6 Cavity Method

#### 1.6.1 Overview

In this section, we start analyzing how is our original lattice problem connected to the impurity problem, and how the exact mapping can be performed in the limit  $d \to \infty$ . To do this, we start from the effective action in Eq. (1.42) (see Fig. 1.6(a)) and separate the contribution from one arbitrary site (see Fig. 1.6(c)), its connection to the other sites (see Fig. 1.6(d)), and the rest of the lattice (see Fig. 1.6(b)). The site we selected plays the role of the impurity site, and everything else will be integrated over, in the functional formalism. Later, we will show that the resulting action coincides with the action of the impurity problem in the limit  $d \to \infty$ . This approach is known as the *cavity method*. Let us now present a more formal, mathematical derivation.

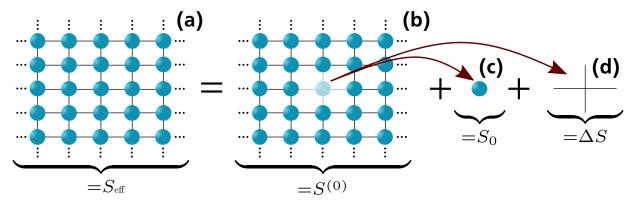


Figure 1.6: Illustration of the cavity method.

<sup>&</sup>lt;sup>7</sup>As we discussed, the free phonon part will be dropped.

#### **1.6.2** Cavity Construction

As we explained above, the effective action  $S_{\rm eff}$  can be rewritten as follows

$$S_{\rm eff} = S^{(0)} + S_0 + \Delta S, \tag{1.43}$$

where

$$S^{(0)} = \int_0^\beta d\tau \Biggl\{ \sum_{i\neq 0} \bar{\psi}_i(\tau) \left( \frac{\partial}{\partial \tau} - \tilde{\mu} \right) \psi_i(\tau) - \sum_{i,j\neq 0} t_{ij} \bar{\psi}_i(\tau) \psi_j(\tau) + \frac{g^2}{2} \int_0^\beta d\tau' D(\tau - \tau') \sum_{i\neq 0} \bar{\psi}_i(\tau) \bar{\psi}_i(\tau') \psi_i(\tau') \psi_i(\tau) \Biggr\}$$
(1.44a)

$$S_{0} = \int_{0}^{\beta} d\tau \left\{ \bar{\psi}_{0}(\tau) \left( \frac{\partial}{\partial \tau} - \tilde{\mu} \right) \psi_{0}(\tau) + \frac{g^{2}}{2} \int_{0}^{\beta} d\tau' D(\tau - \tau') \bar{\psi}_{0}(\tau) \bar{\psi}_{0}(\tau') \psi_{0}(\tau') \psi_{0}(\tau) \right\}$$
(1.44b)

$$\Delta S = -\int_{0}^{\beta} d\tau \underbrace{\sum_{i} \left[ t_{i0} \bar{\psi}_{i}(\tau) \psi_{0}(\tau) + t_{0i} \bar{\psi}_{0}(\tau) \psi_{i}(\tau) \right]}_{\equiv -\Delta S(\tau)} = \int_{0}^{\beta} d\tau \Delta S(\tau).$$
(1.44c)

In order to make the notation somewhat simpler, we introduced  $\Delta S(\tau)$  and also  $t_{ij}$ , that is nonzero only when *i* and *j* are nearest neighbors, in which case it is equal to  $t_0$ . Now, we want to integrate over all  $\psi_i$  and  $\bar{\psi}_i$  for  $i \neq 0$  in Eq. (1.30). It is thus natural to rewrite the partition function as follows

$$\mathcal{Z} = \int D[\bar{\psi}_0, \psi_0] e^{-S_0} \int \prod_{i \neq 0} D[\bar{\psi}_i, \psi_i] e^{-S^{(0)} - \Delta S}.$$
(1.45)

While this cannot be calculated analytically in general, it is possible to express it in terms of the Green's functions. This can be done as follows

$$\int \prod_{i \neq 0} D[\bar{\psi}_{i}, \psi_{i}] e^{-S^{(0)} - \Delta S} = \int \prod_{i \neq 0} D[\bar{\psi}_{i}, \psi_{i}] e^{-S^{(0)}} \exp\left\{-\int_{0}^{\beta} d\tau \Delta S(\tau)\right\} \\
= \int \prod_{i \neq 0} D[\bar{\psi}_{i}, \psi_{i}] e^{-S^{(0)}} \\
\times \exp\left\{-\int_{0}^{\beta} d\tau \sum_{j} \left[t_{j0} \bar{\psi}_{j}(\tau) \psi_{0}(\tau) + t_{0j} \bar{\psi}_{0}(\tau) \psi_{j}(\tau)\right]\right\}. \quad (1.46)$$

Using the fact that  $t_{j0} = t_{0j}$ , and introducing  $\eta_j \equiv t_{j0}\psi_0$ , the previous expression becomes

$$\int \prod_{i \neq 0} D[\bar{\psi}_i, \psi_i] e^{-S^{(0)} - \Delta S} = \int \prod_{i \neq 0} D[\bar{\psi}_i, \psi_i] e^{-S^{(0)}} \\ \times \exp\left\{ -\int_0^\beta d\tau \sum_j \left[ \bar{\eta}_j(\tau) \psi_j(\tau) + \bar{\psi}_j(\tau) \eta_j(\tau) \right] \right\}.$$
(1.47)

We derived that the right-hand side of Eq. (1.47) is actually a generating functional [67, 68] of a lattice with a cavity, where  $\eta_j$  and  $\bar{\eta}_j$  represent the source terms. It is thus possible to imminently express  $\int \prod_{i\neq 0} D[\bar{\psi}_i, \psi_i] e^{-S^{(0)} - \Delta S}$  in terms of the Green's functions. However, we will employ a more pedestrian approach.

#### **1.6.3** Expressing the Generating Functional in Terms of the Green's Functions

In general, if S is the action of the theory<sup>8</sup>, then the Green's functions are defined as

$$(-1)^{n}G^{(n)}(\alpha_{1}\tau_{1}\dots\alpha_{n}\tau_{n}|\alpha_{2n}\tau_{2n}\dots\alpha_{n+1}\tau_{n+1}) = \frac{1}{\mathcal{Z}}\int\prod_{i}D[\bar{\psi}_{\alpha_{i}},\psi_{\alpha_{i}}]e^{-S[\bar{\psi}_{\alpha_{i}},\psi_{\alpha_{i}}]}\psi_{\alpha_{1}}(\tau_{1})\dots\psi_{\alpha_{n}}(\tau_{n})\bar{\psi}_{\alpha_{n+1}}(\tau_{n+1})\bar{\psi}_{\alpha_{2n}}(\tau_{2n}) \\ = \frac{1}{\mathcal{Z}}\mathrm{Tr}\left[e^{-\beta(H-\tilde{\mu}\hat{N})}\hat{T}_{\tau}c_{\alpha_{1}}(\tau_{1})\dots c_{\alpha_{n}}(\tau_{n})c_{\alpha_{n+1}}^{\dagger}(\tau_{n+1})c_{\alpha_{2n}}^{\dagger}(\tau_{2n})\right] \\ = \left\langle\hat{T}_{\tau}c_{\alpha_{1}}(\tau_{1})\dots c_{\alpha_{n}}(\tau_{n})c_{\alpha_{n+1}}^{\dagger}(\tau_{n+1})c_{\alpha_{2n}}^{\dagger}(\tau_{2n})\right\rangle.$$
(1.48)

In the last two lines, we listed the corresponding expressions in the operator formalism. These can be used to easily switch between the functional and operator formalisms.

Going back to Eq. (1.47), we can expand the second line in the Taylor series

$$\int \prod_{i \neq 0} D[\bar{\psi}_i, \psi_i] e^{-S^{(0)} - \Delta S}$$
$$= \int \prod_{i \neq 0} D[\bar{\psi}_i, \psi_i] e^{-S^{(0)}} \sum_{n=0}^{\infty} \frac{1}{n!} \left[ -\sum_j \int_0^\beta d\tau \left( \bar{\eta}_j(\tau) \psi_j(\tau) + \bar{\psi}_j(\tau) \eta_j(\tau) \right) \right]^n. \quad (1.49)$$

If we switched back to the operator formalism, there would be averaging over the field operators for  $i \neq 0$ , but not for i = 0, due to the factor  $\int \prod_{i\neq 0} D[\bar{\psi}_i, \psi_i] e^{-S^{(0)}}$ . Hence, terms with odd n in Eq. (1.49) are necessarily vanishing, as they have odd number of creation/annihilation operators that are averaged over. Thus

$$\int \prod_{i \neq 0} D[\bar{\psi}_{i}, \psi_{i}] e^{-S^{(0)} - \Delta S} \\
= \int \prod_{i \neq 0} D[\bar{\psi}_{i}, \psi_{i}] e^{-S^{(0)}} \sum_{n=0}^{\infty} \sum_{j_{1} \dots j_{2n}} \int_{0}^{\beta} d\tau_{\tilde{j}_{1}} \cdots \int_{0}^{\beta} d\tau_{\tilde{j}_{2n}} \frac{1}{(2n)!} \\
\times \left[ \bar{\eta}_{j_{1}}(\tau_{\tilde{j}_{1}}) \psi_{j_{1}}(\tau_{\tilde{j}_{1}}) + \bar{\psi}_{j_{1}}(\tau_{\tilde{j}_{1}}) \eta_{j_{1}}(\tau_{\tilde{j}_{1}}) \right] \dots \left[ \bar{\eta}_{j_{2n}}(\tau_{\tilde{j}_{2n}}) \psi_{j_{2n}}(\tau_{\tilde{j}_{2n}}) + \bar{\psi}_{j_{2n}}(\tau_{\tilde{j}_{2n}}) \eta_{j_{2n}}(\tau_{\tilde{j}_{2n}}) \right] \quad (1.50)$$

In the last line, when we multiply everything out, there are 2n terms (note that  $(2n)! > 2^{2n}$  for n > 1). However, only terms with an equal number of creation and annihilation operators are nonzero, and there are only  $\binom{2n}{n} = (2n)!/(n!)^2$  of these. Furthermore, all of these terms are equal. This can be seen as a consequence of: i) the fact that both  $\bar{\eta}\psi$  and  $\bar{\psi}\eta$  are bosonic (i.e., commuting); ii) the fact that we sum over  $j_1 \dots j_{2n}$  and integrate over  $\tau_{\tilde{j}_1} \dots \tau_{\tilde{j}_{2n}}$ , thus we can always perform arbitrary permutation of indices. Hence, our expression simplifies as follows

$$\int \prod_{r \neq 0} D[\bar{\psi}_r, \psi_r] e^{-S^{(0)} - \Delta S} \\
= \int \prod_{r \neq 0} D[\bar{\psi}_r, \psi_r] e^{-S^{(0)}} \sum_{n=0}^{\infty} \frac{1}{(2n)!} \sum_{i_1 \dots i_n} \sum_{j_1 \dots j_n} \int_0^\beta d\tau_{\tilde{i}_1} \dots \int_0^\beta d\tau_{\tilde{i}_n} \int_0^\beta d\tau_{\tilde{j}_1} \dots \int_0^\beta d\tau_{\tilde{j}_n} \\
\times {\binom{2n}{n}} \bar{\eta}_{i_1}(\tau_{\tilde{i}_1}) \dots \bar{\eta}_{i_n}(\tau_{\tilde{i}_n}) \psi_{i_1}(\tau_{\tilde{i}_1}) \dots \psi_{i_n}(\tau_{\tilde{i}_n}) \bar{\psi}_{j_1}(\tau_{\tilde{j}_1}) \dots \bar{\psi}_{j_n}(\tau_{\tilde{j}_n}) \eta_{j_1}(\tau_{\tilde{j}_1}) \dots \eta_{j_n}(\tau_{\tilde{j}_n}). \quad (1.51)$$

<sup>8</sup>We are here just stating a general definition of Green's function. This is still not restricted to the case of the lattice with a cavity.

We will now permute the fields, taking into account that they are Grasmann variables, in order to make the same arrangement of indices as in Eq. (1.48)

$$\int \prod_{r \neq 0} D[\bar{\psi}_r, \psi_r] e^{-S^{(0)} - \Delta S} \\
= \int \prod_{r \neq 0} D[\bar{\psi}_r, \psi_r] e^{-S^{(0)}} \sum_{n=0}^{\infty} \frac{(-1)^{n+1}}{(n!)^2} \sum_{i_1 \dots i_n} \sum_{j_1 \dots j_n} \int_0^\beta d\tau_{\tilde{i}_1} \cdots \int_0^\beta d\tau_{\tilde{i}_n} \int_0^\beta d\tau_{\tilde{j}_1} \cdots \int_0^\beta d\tau_{\tilde{j}_n} \\
\times \bar{\eta}_{i_1}(\tau_{\tilde{i}_1}) \dots \bar{\eta}_{i_n}(\tau_{\tilde{i}_n}) \eta_{j_1}(\tau_{\tilde{j}_1}) \dots \eta_{j_n}(\tau_{\tilde{j}_n}) \psi_{i_1}(\tau_{\tilde{i}_1}) \dots \psi_{i_n}(\tau_{\tilde{i}_n}) \bar{\psi}_{j_n}(\tau_{\tilde{j}_n}) \dots \bar{\psi}_{j_1}(\tau_{\tilde{j}_1}).$$
(1.52)

The n = 0 term is just the partition function for the lattice with a cavity

$$\mathcal{Z}^{(0)} = \int \prod_{i \neq 0} D[\bar{\psi}_i, \psi_i] e^{-S^{(0)}}.$$
(1.53)

If we separate this term, Eq. (1.52) becomes

$$\int \prod_{r \neq 0} D[\bar{\psi}_{r}, \psi_{r}] e^{-S^{(0)} - \Delta S} 
= \mathcal{Z}^{(0)} - \mathcal{Z}^{(0)} \sum_{n=1}^{\infty} \frac{1}{(n!)^{2}} \sum_{i_{1}...i_{n}} \sum_{j_{1}...j_{n}} \int_{0}^{\beta} d\tau_{\tilde{i}_{1}} \cdots \int_{0}^{\beta} d\tau_{\tilde{j}_{n}} \int_{0}^{\beta} d\tau_{\tilde{j}_{n}} \cdots \int_{0}^{\beta} d\tau_{\tilde{j}_{n}} \\
\times \bar{\eta}_{i_{1}}(\tau_{\tilde{i}_{1}}) \dots \bar{\eta}_{i_{n}}(\tau_{\tilde{i}_{n}}) \eta_{j_{1}}(\tau_{\tilde{j}_{1}}) \dots \eta_{j_{n}}(\tau_{\tilde{j}_{n}}) \\
\times \frac{(-1)^{n}}{\mathcal{Z}^{(0)}} \int \prod_{r \neq 0} D[\bar{\psi}_{r}, \psi_{r}] e^{-S^{(0)}} \psi_{i_{1}}(\tau_{\tilde{i}_{1}}) \dots \psi_{i_{n}}(\tau_{\tilde{i}_{n}}) \bar{\psi}_{j_{n}}(\tau_{\tilde{j}_{n}}) \dots \bar{\psi}_{j_{1}}(\tau_{\tilde{j}_{1}}).$$
(1.54)

Using Eq. (1.48), we see that the last line of the previous expression represents the cavity Green's function. Hence

$$\int \prod_{r \neq 0} D[\bar{\psi}_r, \psi_r] e^{-S^{(0)} - \Delta S} 
= \mathcal{Z}^{(0)} - \mathcal{Z}^{(0)} \sum_{n=1}^{\infty} \frac{1}{(n!)^2} \sum_{i_1 \dots i_n} \sum_{j_1 \dots j_n} \int_0^\beta d\tau_{\tilde{i}_1} \dots \int_0^\beta d\tau_{\tilde{i}_n} \int_0^\beta d\tau_{\tilde{j}_1} \dots \int_0^\beta d\tau_{\tilde{j}_n} 
\times \bar{\eta}_{i_1}(\tau_{\tilde{i}_1}) \dots \bar{\eta}_{i_n}(\tau_{\tilde{i}_n}) \eta_{j_1}(\tau_{\tilde{j}_1}) \dots \eta_{j_n}(\tau_{\tilde{j}_n}) G_{i_1 \dots i_n, j_1 \dots j_n}^{(0)}(\tau_{\tilde{i}_1} \dots \tau_{\tilde{i}_n}, \tau_{\tilde{j}_1} \dots \tau_{\tilde{j}_n}), \quad (1.55)$$

where  $G^{(0)}$  represents the cavity Green's function.

# **1.6.4** Expressing the Generating Functional in Terms of the Connected Green's Functions

We managed to express the left-hand side of Eq. (1.55) in terms of the cavity Green's function. As we already noted, this was expected, as the left-hand side is actually a generating functional. Here, we will be more precise and define the generating functional  $Z^{(0)}[\bar{\eta}, \eta]$  with a proper normalization<sup>9</sup>

$$Z^{(0)}[\bar{\eta},\eta] = \frac{1}{\mathcal{Z}^{(0)}} \int \prod_{i \neq 0} D[\bar{\psi}_i,\psi_i] e^{-S^{(0)} - \Delta S}.$$
(1.56)

<sup>&</sup>lt;sup>9</sup>The generating functional is normalized such that  $Z^{(0)}[0,0] = 1$ 

Let us remind ourselves that we started from Eq. (1.45), with the goal to calculate the effective action<sup>10</sup> that is obtained when the integrals over all  $\psi_i$ , except for i = 0, have been carried out. It is thus much better to express  $Z^{(0)}[\bar{\eta}, \eta]$  as an exponential of some function. In that sense, the result we obtained in Eq. (1.55) is not suitable in this particular form. Luckily, the solution to our problem is provided by the linked cluster theorem [68]: it tells us that the generating functional  $Z^{(0)}[\bar{\eta}, \eta]$  can also be written as an exponential of the second term in Eq. (1.55), if we substitute  $\mathcal{Z}^{(0)} \to 1$  and  $G^{(0)} \to G^{(0,c)}$ , where  $G^{(0,c)}$  is the connected Green's function

$$\int \prod_{r \neq 0} D[\bar{\psi}_{r}, \psi_{r}] e^{-S^{(0)} - \Delta S} = \mathcal{Z}^{(0)} Z^{(0)}[\bar{\eta}, \eta]$$

$$= \mathcal{Z}^{(0)} \cdot \exp\left\{-\sum_{n=1}^{\infty} \frac{1}{(n!)^{2}} \sum_{i_{1}...i_{n}} \sum_{j_{1}...j_{n}} \int_{0}^{\beta} d\tau_{\tilde{i}_{1}} \cdots \int_{0}^{\beta} d\tau_{\tilde{j}_{n}} \int_{0}^{\beta} d\tau_{\tilde{j}_{n}} \cdots \int_{0}^{$$

If we now go back to Eq. (1.45), we finally obtain

$$\tilde{S}_{\text{eff}} = S_0 + \sum_{n=1}^{\infty} \frac{1}{(n!)^2} \sum_{i_1 \dots i_n} \sum_{j_1 \dots j_n} \int_0^\beta d\tau_{\tilde{i}_1} \dots \int_0^\beta d\tau_{\tilde{i}_n} \int_0^\beta d\tau_{\tilde{j}_1} \dots \int_0^\beta d\tau_{\tilde{j}_n} \\ \times \bar{\eta}_{i_1}(\tau_{\tilde{i}_1}) \dots \bar{\eta}_{i_n}(\tau_{\tilde{i}_n}) \eta_{j_1}(\tau_{\tilde{j}_1}) \dots \eta_{j_n}(\tau_{\tilde{j}_n}) G^{(0,c)}_{i_1 \dots i_n, j_1 \dots j_n}(\tau_{\tilde{i}_1} \dots \tau_{\tilde{i}_n}, \tau_{\tilde{j}_1} \dots \tau_{\tilde{j}_n}).$$
(1.58)

#### **1.6.5** Simplifications in the Limit $d \to \infty$

So far, all expressions that we derived are exact. Here, we can introduce the approximation such that only  $S_0$  and the n = 1 term is kept in Eq. (1.58), while everything else is neglected. It turns out that in the limit  $d \to \infty$  this is not an approximation, but actually an exact result. The main task of this section will be to prove this statement.

First of all, we note that  $i_1 \dots i_n, j_1 \dots j_n$  are all nearest neighbors to site 0. This can be seen from the fact that  $\eta_i = t_{i0}\psi_0$ , and  $t_{i0}$  is nonzero only if *i* and 0 are nearest neighbors. Let us now use the scaling laws (with respect to *d*) of the hopping parameter and the Green's function, to see how the *n*-th term in Eq. (1.58) behaves is the limit  $d \to \infty$ .

The n = 1 term contains

$$\sum_{ij} \bar{\eta}_i \eta_j G_{ij}^{(0,c)}.$$
 (1.59)

Each source term is of the form  $\eta_i = t_{i0}\psi_0$ , where  $t_{i0} \propto 1/\sqrt{d}$ , while  $G_{ij}^{(0,c)} \propto d^{-\|\mathbf{R}_i - \mathbf{R}_j\|/2}$ . As *i* and *j* are both nearest neighbours to site 0, and the lattice is hypercubic, we conclude: i) that we need at least two hops to go from *i* to *j*, which implies that  $G_{ij}^{(0,c)} \propto 1/d$ ; ii) that  $\sum_{ij} \propto d^2$ . Combining all of this, we deduce that the n = 1 term scales as

$$\sum_{ij} \bar{\eta}_i \eta_j G_{ij}^{(0,c)} \propto d^2 \frac{1}{\sqrt{d}} \frac{1}{\sqrt{d}} \frac{1}{\sqrt{d}} \frac{1}{d} \propto \mathcal{O}(d^0), \qquad (1.60)$$

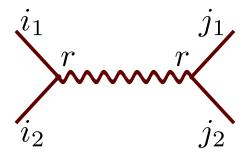
which is finite in the limit  $d \to \infty$ .

A similar analysis can be conducted for the n = 2 term

$$\sum_{i_1,i_2,j_1,j_2} \bar{\eta}_{i_1} \bar{\eta}_{i_2} \eta_{j_1} \eta_{j_2} G^{(0,c)}_{i_1 i_2 j_1 j_2}.$$
(1.61)

<sup>&</sup>lt;sup>10</sup>We note that we use the term effective action for both the action that is obtained by integrating out the phononic degrees of freedom and also for the action when we further integrate over  $\psi_i$  for  $i \neq 0$ . In mathematical expressions these will be denoted by  $S_{\text{eff}}$  and  $\tilde{S}_{\text{eff}}$ , respectively. In the text, the context will make it clear to which one we are referring.

The only nontrivial part is to determine how does  $G_{i_1i_2j_1j_2}^{(0,c)}$  scale with respect to d. We will illustrate this using the lowest-order Feynman diagram, shown in Fig. 1.7. From the diagram, we can read off



**Figure 1.7:** Lowest order Feynman diagram for connected two-particle Green's function  $G_{i_1i_2j_1j_2}^{(0,c)}$ .

$$G_{i_1 i_2 j_1 j_2}^{(0,c)} \propto \sum_{r} G_{i_1 r}^{(0)} G_{i_2 r}^{(0)} G_{j_1 r}^{(0)} G_{j_2 r}^{(0)}.$$
(1.62)

We note that  $i_1, i_2, j_1, j_2$  are all nearest neighbors to site 0, as seen from Eq. (1.61) and the fact that  $\eta_i \propto t_{i0}$ . If we take r from Eq. (1.62) to also be a nearest neighbor of site 0, such that it does not coincide with any of the indices  $i_1, i_2, j_1, j_2$ , then we can conclude that: i)  $\sum_r \propto d$ ; ii) we need exactly two hops to go from r to any one of  $i_1, i_2, j_1, j_2$ , meaning that  $G_{i_1r}^{(0)} \propto 1/d$ ,  $G_{i_2r}^{(0)} \propto 1/d$ ,  $G_{j_1r}^{(0)} \propto 1/d$ ,  $G_{j_2r}^{(0)} \propto 1/d$ . Thus, the two-particle Green's function from Eq. (1.62) scales as  $G_{i_1i_2j_1j_2}^{(0,c)} \propto 1/d^3$ . Going back to Eq. (1.61), we see that in this case, the whole term  $\sum_{i_1,i_2,j_1,j_2} \bar{\eta}_{i_1} \bar{\eta}_{i_2} \eta_{j_1} \eta_{j_2} G_{i_1i_2j_1j_2}^{(0,c)}$  scales as  $\propto d^4(\frac{1}{\sqrt{d}})^4 \frac{1}{d^3} = \frac{1}{d}$ , which vanishes in the limit  $d \to \infty$ . The same conclusion would be reached even if r was not the nearest neighbor of site 0. Let us now analyze what happens if r coincides with one of the indices  $i_1, i_2, j_1, j_2$ . Without the loss of generality, let us assume that r coincides with  $i_1$ . Then, Eq. (1.62) implies that

$$G_{i_1i_2j_1j_2}^{(0,c)} \propto \frac{1}{\sqrt{d^{\|\mathbf{R}_{i_1} - \mathbf{R}_{i_2}\|}}} \frac{1}{\sqrt{d^{\|\mathbf{R}_{i_1} - \mathbf{R}_{j_1}\|}}} \frac{1}{\sqrt{d^{\|\mathbf{R}_{i_1} - \mathbf{R}_{j_2}\|}}}.$$
(1.63)

If  $i_1, i_2, j_1, j_2$  are all different, then  $||\mathbf{R}_{i_1} - \mathbf{R}_{i_2}|| = ||\mathbf{R}_{i_1} - \mathbf{R}_{j_1}|| = ||\mathbf{R}_{i_1} - \mathbf{R}_{j_2}|| = 2$ , implying that  $G_{i_1i_2j_1j_2}^{(0,c)} \propto 1/d^3$ . This is completely analogous to the case we previously analyzed, so we can imminently conclude that Eq. (1.61) scales as 1/d, which vanishes in the limit of an infinite number of dimensions. If  $i_1 = i_2 \neq j_1 \neq j_2$ , then the Green's function falls off slower  $G_{i_1i_2j_1j_2}^{(0,c)} \propto 1/d^2$ , but the sum in Eq. (1.61) now contributes only as  $d^3$ . Hence, the scaling of Eq. (1.61) remains the same  $\propto 1/d$ . The same results are obtained even for  $i_1 = i_2 = j_1 \neq j_2$ , or  $i_1 = i_2 = j_1 = j_2$ . In these cases, the Green's function is falling off even slower (as the d is increased), but this is compensated by the fact that we are summing over fewer indices, so the contribution of the sum is smaller. We conclude that the n = 2 term completely vanishes in the limit  $d \to \infty$ .

Analogous reasoning can be used to show that all n > 1 terms in Eq. (1.58) vanish in the limit of an infinite number of dimensions, giving

$$\tilde{S}_{\text{eff}} = S_0 + \sum_{ij} \int_0^\beta d\tau_{\tilde{i}} \int_0^\beta d\tau_{\tilde{j}} \bar{\eta}_i(\tau_{\tilde{i}}) \eta_j(\tau_{\tilde{j}}) G_{ij}^{(0,c)}(\tau_{\tilde{i}},\tau_{\tilde{j}}) 
= \int_0^\beta d\tau \left\{ \bar{\psi}_0(\tau) \left( \frac{\partial}{\partial \tau} - \tilde{\mu} \right) \psi_0(\tau) + \frac{g^2}{2} \int_0^\beta d\tau' D(\tau - \tau') \bar{\psi}_0(\tau) \bar{\psi}_0(\tau') \psi_0(\tau') \psi_0(\tau) \right\} 
+ \sum_{ij} \int_0^\beta d\tau \int_0^\beta d\tau' t_{i0} \bar{\psi}_0(\tau) G_{ij}^{(0,c)}(\tau - \tau') \psi_0(\tau') t_{0j}.$$
(1.64)

Let us now transform the first term, to be of the same form as the third term

$$\int_{0}^{\beta} d\tau \bar{\psi}_{0}(\tau) \left(\frac{\partial}{\partial \tau} - \tilde{\mu}\right) \psi_{0}(\tau) = \int_{0}^{\beta} d\tau \bar{\psi}_{0}(\tau) \left(\frac{\partial}{\partial \tau} - \tilde{\mu}\right) \int_{0}^{\beta} d\tau' \delta(\tau - \tau') \psi_{0}(\tau')$$
$$= \int_{0}^{\beta} d\tau \int_{0}^{\beta} d\tau' \bar{\psi}_{0}(\tau) \left[\left(\frac{\partial}{\partial \tau} - \tilde{\mu}\right) \delta(\tau - \tau')\right] \psi_{0}(\tau'). \quad (1.65)$$

Hence, the effective action can be written as

$$\tilde{S}_{\text{eff}} = \int_{0}^{\beta} d\tau \int_{0}^{\beta} d\tau' \bar{\psi}_{0}(\tau) \left[ \left( \frac{\partial}{\partial \tau} - \tilde{\mu} \right) \delta(\tau - \tau') + \sum_{ij} t_{i0} t_{0j} G_{ij}^{(0)}(\tau - \tau') \right] \psi_{0}(\tau') \\
+ \frac{g^{2}}{2} \int_{0}^{\beta} d\tau \int_{0}^{\beta} d\tau' D(\tau - \tau') \bar{\psi}_{0}(\tau) \bar{\psi}_{0}(\tau') \psi_{0}(\tau') \psi_{0}(\tau),$$
(1.66)

where we substituted  $G_{ij}^{(0,c)} \to G_{ij}^{(0)}$ , since the one-particle Green's function is necessarily connected. In the following, we will see that this action has exactly the same form as the action for the Holstein-Anderson impurity problem. Thus, our next task is to precisely define what is the Holstein-Anderson impurity problem and to prove that its effective action coincides with Eq. (1.66). This will prove that the mapping of the lattice model to the impurity problem is exact in the limit  $d \to \infty$ .

## **1.7 Holstein-Anderson Impurity Problem**

In this section, we will review the model in which a site, called the *impurity site*, is submerged into the so-called *electron bath*. The electrons in the bath are mutually noninteracting, but there exists a hybridization between them and the impurity site. Furthermore, the impurity site can contain an electron and phonons, while the interaction between them is of the Holstein type. Such a model is called the *Holstein-Anderson impurity problem* [56]. The main goal of this section is to convince ourselves that the action of the Holstein-Anderson impurity problem has exactly the same form as Eq. (1.66), meaning that there exists an exact mapping between the lattice problem in the limit  $d \to \infty$ , and the impurity problem. In the following sections, we will see that the impurity problem admits an exact analytic solution in terms of the continued fraction expansion [56]. This implies that the  $d \to \infty$ lattice problem can also be solved exactly.

The Hamiltonian of the Holstein-Anderson impurity problem is given by

$$H = \underbrace{\sum_{\mathbf{k}} E_{\mathbf{k}} c_{\mathbf{k}}^{\dagger} c_{\mathbf{k}}}_{H_{\text{res}}} + \underbrace{\sum_{\mathbf{k}} \left( V_{\mathbf{k}} c_{\mathbf{k}}^{\dagger} d + \bar{V}_{\mathbf{k}} d^{\dagger} c_{\mathbf{k}} \right)}_{H_{\text{hybrid}}} + \underbrace{\omega_{0} a^{\dagger} a}_{H_{\text{ph}}} \underbrace{-g d^{\dagger} d(a + a^{\dagger})}_{H_{\text{int}}}.$$
(1.67)

Here, we explicitly see the contribution of the electrons in the bath  $H_{\text{res}}$ , hybridization between the impurity site and the bath  $H_{\text{hybrid}}$ , the free phonons  $H_{\text{ph}}$ , and the interaction between the phonons and the electrons on the impurity site  $H_{\text{int}}$ . Let us proceed in the functional formalism

$$\mathcal{Z} = \int D[\bar{\chi}, \chi] \int D[\bar{\psi}_{\mathbf{k}}, \psi_{\mathbf{k}}] \int D[\bar{\phi}, \phi] e^{-S[\bar{\psi}_{\mathbf{k}}, \psi_{\mathbf{k}}, \bar{\chi}, \bar{\chi}, \bar{\phi}, \phi]},$$
(1.68)

where S is the action, which can be written as

$$S[\bar{\psi}_{\mathbf{k}},\psi_{\mathbf{k}},\bar{\chi},\chi,\bar{\phi},\phi] = S_{\rm imp}[\bar{\chi},\chi] + S_{\rm res}[\bar{\psi}_{\mathbf{k}},\psi_{\mathbf{k}}] + S_{\rm hybrid}[\bar{\psi}_{\mathbf{k}},\psi_{\mathbf{k}},\bar{\chi},\chi] + S_{\rm ph}[\bar{\phi},\phi] + S_{\rm int}[\bar{\chi},\chi,\bar{\phi},\phi], \qquad (1.69)$$

where

$$S_{\rm imp}[\bar{\chi},\chi] = \int_0^\beta d\tau \bar{\chi}(\tau) \frac{\partial}{\partial \tau} \chi(\tau), \qquad (1.70a)$$

$$S_{\rm res}[\bar{\psi}_{\mathbf{k}},\psi_{\mathbf{k}}] = \int_0^\beta d\tau \sum_{\mathbf{k}} \bar{\psi}_{\mathbf{k}}(\tau) \left(\frac{\partial}{\partial\tau} + E_{\mathbf{k}}\right) \psi_{\mathbf{k}}(\tau), \qquad (1.70b)$$

$$S_{\text{hybrid}}[\bar{\psi}_{\mathbf{k}},\psi_{\mathbf{k}},\bar{\chi},\chi] = \int_{0}^{\beta} d\tau \sum_{\mathbf{k}} \left( V_{\mathbf{k}}\bar{\psi}_{\mathbf{k}}(\tau)\chi(\tau) + \bar{V}_{\mathbf{k}}\bar{\chi}(\tau)\psi_{\mathbf{k}} \right), \qquad (1.70c)$$

$$S_{\rm ph}[\bar{\phi},\phi] = \int_0^\beta d\tau \bar{\phi}(\tau) \left(\frac{\partial}{\partial \tau} + \omega_0\right) \phi(\tau), \qquad (1.70d)$$

$$S_{\rm int}[\bar{\chi},\chi,\bar{\phi},\phi] = -g \int_0^\beta d\tau \rho(\tau) \left(\phi(\tau) + \bar{\phi}(\tau)\right).$$
(1.70e)

Here,  $\rho(\tau) = \bar{\chi}(\tau)\chi(\tau)$ , while  $\psi, \phi, \chi$  represent the fields of the free electrons in the bath, phonons, and electrons on the impurity site, respectively.

Let us first integrate Eq. (1.68) over the phononic degrees of freedom  $\phi$ . These are present only in terms  $S_{\rm ph}$  and  $S_{\rm int}$ . As in Sec. 1.5, we will rewrite these in the Matsubara frequency space (see Eqs. (1.31) and (1.32))

$$S_{\rm ph}[\bar{\phi},\phi] = \sum_{n} \bar{\phi}_n(\omega_0 - i\nu_n)\phi_n, \qquad (1.71)$$

$$S_{\rm int}[\bar{\chi},\chi,\bar{\phi},\phi] = -g\sum_{n}\rho_n\left(\phi_{-n}+\bar{\phi}_n\right).$$
(1.72)

Hence

$$\mathcal{Z} = \int D[\bar{\chi}, \chi] \int D[\bar{\psi}_{\mathbf{k}}, \psi_{\mathbf{k}}] e^{-S_{\text{res}}[\bar{\psi}_{\mathbf{k}}, \psi_{\mathbf{k}}] - S_{\text{hybrid}}[\bar{\psi}_{\mathbf{k}}, \psi_{\mathbf{k}}, \bar{\chi}, \chi] - S_{\text{imp}}[\bar{\chi}, \chi]} \\ \times \int D[\bar{\phi}, \phi] \exp\left\{-\sum_{n} \bar{\phi}_{n}(\omega_{0} - i\nu_{n})\phi_{n} + g\sum_{n} \rho_{-n}\phi_{n} + g\sum_{n} \rho_{n}\bar{\phi}_{n}\right\}.$$
(1.73)

The integral in the bottom line is completely analogous to the one in Eq. (1.34). Thus, we can simply read off the solution from Eq. (1.36)

$$\mathcal{Z} = \int D[\bar{\chi}, \chi] \int D[\bar{\psi}_{\mathbf{k}}, \psi_{\mathbf{k}}] e^{-S_{\text{res}}[\bar{\psi}_{\mathbf{k}}, \psi_{\mathbf{k}}] - S_{\text{hybrid}}[\bar{\psi}_{\mathbf{k}}, \psi_{\mathbf{k}}, \bar{\chi}, \chi] - S_{\text{imp}}[\bar{\chi}, \chi]} \times \frac{1}{\prod_{n} (\omega_{0} - i\nu_{n})} \exp\left\{g^{2} \sum_{n} \frac{\omega_{0}}{\omega_{0}^{2} + \nu_{n}^{2}} \rho_{n} \rho_{-n}\right\}. \quad (1.74)$$

Next, we want to integrate over  $\psi$ . As before, we first express  $S_{\rm res}$  and  $S_{\rm hybrid}$  in Matsubara frequency space

$$S_{\rm res}[\bar{\psi}_{\mathbf{k}},\psi_{\mathbf{k}}] = \sum_{\mathbf{k},n} \bar{\psi}_{\mathbf{k},n} (E_{\mathbf{k}} - i\omega_n) \psi_{\mathbf{k},n}, \qquad (1.75)$$

$$S_{\text{hybrid}}[\bar{\psi}_{\mathbf{k}},\psi_{\mathbf{k}},\bar{\chi},\chi] = \sum_{\mathbf{k},n} \left( V_{\mathbf{k}}\bar{\psi}_{\mathbf{k},n}\chi_n + \bar{V}_{\mathbf{k}}\bar{\chi}_n\psi_{\mathbf{k},n} \right).$$
(1.76)

Plugging this back into Eq. (1.74)

$$\mathcal{Z} = \frac{1}{\prod_{n}(\omega_{0} - i\nu_{n})} \int D[\bar{\chi}, \chi] \exp\left\{g^{2} \sum_{n} \frac{\omega_{0}}{\omega_{0}^{2} + \nu_{n}^{2}} \rho_{n} \rho_{-n}\right\} e^{-S_{\text{imp}}[\bar{\chi}, \chi]} \\ \times \int D[\bar{\psi}_{\mathbf{k}}, \psi_{\mathbf{k}}] \exp\left\{-\sum_{\mathbf{k}, n} \bar{\psi}_{\mathbf{k}, n} (E_{\mathbf{k}} - i\omega_{n}) \psi_{\mathbf{k}, n} - \sum_{\mathbf{k}, n} \left(V_{\mathbf{k}} \bar{\psi}_{\mathbf{k}, n} \chi_{n} + \bar{V}_{\mathbf{k}} \bar{\chi}_{n} \psi_{\mathbf{k}, n}\right)\right\}, \quad (1.77)$$

where the bottom line is again the Gaussian integral. However, this time we need to take into account that  $\psi$  is a Grasmann variable, so

$$\int D[\bar{\psi}, \psi] e^{-\bar{\psi}A\psi + \bar{\eta}\psi + \bar{\psi}\eta} = \det A \cdot e^{\bar{\eta}A^{-1}\eta}.$$
(1.78)

Hence, we obtain

$$\mathcal{Z} = \frac{\prod_{\mathbf{k},m} (E_{\mathbf{k}} - i\omega_m)}{\prod_n (\omega_0 - i\nu_n)} \int D[\bar{\chi}, \chi] \exp\left\{-S_{\rm imp}[\bar{\chi}, \chi] + g^2 \sum_n \frac{\omega_0}{\omega_0^2 + \nu_n^2} \rho_n \rho_{-n} + \sum_{\mathbf{k},n} |V_{\mathbf{k}}|^2 \bar{\chi}_n \frac{1}{E_{\mathbf{k}} - i\omega_n} \chi_n\right\}.$$
 (1.79)

If we also express  $S_{imp}[\bar{\chi}, \chi]$  in Matsubara frequency space

$$S_{\rm imp}[\bar{\chi},\chi] = \sum_{n} \bar{\chi}_n(-i\omega_n)\chi_n,\tag{1.80}$$

then we can simply read off the effective impurity action

$$S_{\text{eff}} = \underbrace{-\sum_{n} \bar{\chi}_{n} \left[ i\omega_{n} - \sum_{\mathbf{k}} \frac{|V_{\mathbf{k}}|^{2}}{i\omega_{n} - E_{\mathbf{k}}} \right] \chi_{n}}_{\equiv -\sum_{n} \bar{\chi}_{n} G_{0}^{-1} (i\omega_{n}) \chi_{n}} - g^{2} \sum_{n} \frac{\omega_{0}}{\omega_{0}^{2} + \nu_{n}^{2}} \rho_{n} \rho_{-n}, \qquad (1.81)$$

where we got rid of the terms in Eq. (1.79) that correspond to free phonons and free electrons from the reservoir, which is justified as we are interested only in the Green's function of the electrons on the impurity site. As indicated by the underbrace, the first term in Eq. (1.81) determines the free Green's function  $G_0$ , which on the real-frequency axis reads as

$$G_0^{-1}(\omega) = \omega - \sum_{\mathbf{k}} \frac{|V_{\mathbf{k}}|^2}{\omega - E_{\mathbf{k}}}.$$
(1.82)

Let us now prove that Eq. (1.81) is of the same form as Eq. (1.66). To do so, we will rewrite Eq. (1.81) in terms of the fields  $\chi$  in the  $\tau$  domain. The first term in Eq. (1.81) can thus be expressed as follows

$$-\sum_{n} \bar{\chi}_{n} G_{0}^{-1}(i\omega_{n})\chi_{n} = -\int_{0}^{\beta} d\tau \int_{0}^{\beta} d\tau' \bar{\chi}(\tau) G_{0}^{-1}(\tau-\tau')\chi(\tau').$$
(1.83)

**Remark 3.** The last expression defines  $G_0^{-1}(\tau - \tau')$  as an inverse Fourier transform of  $G_0^{-1}(i\omega_n)$ . Although it would be clearer if these quantities were denoted differently, this is standardly done in the literature.

The second term in Eq. (1.81) has the same form as the right-hand side of Eq. (1.38). Therefore, using the result in Eq. (1.41), we deduce that

$$-g^{2}\sum_{n}\frac{\omega_{0}}{\omega_{0}^{2}+\nu_{n}^{2}}\rho_{n}\rho_{-n} = \frac{g^{2}}{2}\int_{0}^{\beta}d\tau\int_{0}^{\beta}d\tau'\bar{\chi}(\tau)\bar{\chi}(\tau')\chi(\tau')\chi(\tau)D(\tau-\tau'),$$
(1.84)

where  $D(\tau - \tau')$  is given by Eq. (1.40). Putting all of this together

$$S_{\text{eff}} = -\int_{0}^{\beta} d\tau \int_{0}^{\beta} d\tau' \bar{\chi}(\tau) G_{0}^{-1}(\tau - \tau') \chi(\tau') + \frac{g^{2}}{2} \int_{0}^{\beta} d\tau \int_{0}^{\beta} d\tau' \bar{\chi}(\tau) \bar{\chi}(\tau') \chi(\tau') \chi(\tau) D(\tau - \tau'). \quad (1.85)$$

Comparing Eqs. (1.81) and (1.66), we see that they have exactly the same form if we impose that

$$G_0^{-1}(\tau - \tau') = -\left(\frac{\partial}{\partial \tau} - \tilde{\mu}\right) \delta(\tau - \tau') - \sum_{ij} t_{i0} t_{0j} G_{ij}^{(0)}(\tau - \tau').$$
(1.86)

## **1.8 Self-consistency Condition**

#### **1.8.1** Derivation of the Self-consistency Condition

While Eq. (1.86) connects the quantities  $G_0$  and  $G_{ij}^{(0)}$ , neither of these quantities are initially known. As we will see, this requires the introduction of the self-consistently relation, which will be derived in this section.

We start from Eq. (1.86) in Fourier space<sup>11</sup>:

$$G_0^{-1}(i\omega_n) = \tilde{\mu} + i\omega_n - \sum_{ij} t_{i0} t_{0j} G_{ij}^{(0)}(i\omega_n).$$
(1.87)

While on the left-hand side we have  $G_0^{-1}$ , which is a characteristic of the impurity problem, on the right-hand side there is  $G_{ij}^{(0)}$ , which represents the Green's function of the lattice with a cavity. We want to relate that quantity to the quantity we started from: the Green's function of a lattice without cavity [58]

$$G_{ij}^{(0)}(i\omega_n) = G_{ij}(i\omega_n) - \frac{G_{i0}(i\omega_n)G_{0j}(i\omega_n)}{G_{00}(i\omega_n)}.$$
(1.88)

This formula can be actually traced back to Hubbard [69]. Formally, it can be proved using the expansion around the atomic limit [58, 70], but it is also quite easy to understand it intuitively: the Green's function  $G_{ij}$  is interpreted as probability amplitude for the particle to propagate from j to i. This is also true for  $G_{ij}^{(0)}$ , but the electron in this case cannot propagate through site 0, because this site was removed. Hence,  $G_{ij}^{(0)}$  can be obtained from  $G_{ij}$  by subtracting the paths that go through 0. Furthermore, in the limit we are considering  $d \to \infty$ , it turns out that we only need to take into account the paths that go once through 0, and these are given by  $G_{i0}(i\omega_n)G_{0j}(i\omega_n)$ . This last expression, however, has some double counting which is most easily explained using the example in the  $\tau$  domain as follows: if the electron was to propagate from j at  $\tau = 0$  to i at  $\tau = \tilde{\tau}/3$ , and then hop to site i. As we explained, this contribution needs to be subtracted from  $G_{ij}^{(0)}$ . However, in the expression  $G_{i0}G_{0j}$ , the term  $G_{i0}$  takes into account paths in which the electron waits on the site 0 in the interval

<sup>&</sup>lt;sup>11</sup>See Remark 3.

 $\tau \in (\tilde{\tau}/3, \tilde{\tau}/3 + \Delta t)$ , while  $G_{0j}$  takes into account paths in which waiting on the site 0 happens in the interval  $\tau \in (\tilde{\tau}/3 + \Delta t, 2\tilde{\tau}/3)$ . But this is an overcounting, as all of these paths for different  $\Delta t$ , such that  $0 \leq \Delta t \leq \tilde{\tau}/3$ , physically represent the same path in which the electron waits at the site 0 in the interval  $\tau \in (\tilde{\tau}/3, 2\tilde{\tau}/3)$ . This overcounting can be easily taken into account in frequency space by using the normalization  $G_{00}^{-1}(i\omega_n)$ , as we did in Eq. (1.88).

Plugging Eq. (1.88) in Eq. (1.87), we get

$$G_{0}^{-1}(i\omega_{n}) = \tilde{\mu} + i\omega_{n} - \sum_{ij} t_{i0}t_{0j}G_{ij}(i\omega_{n}) + G_{00}^{-1}(i\omega_{n})\left(\sum_{i} t_{i0}G_{i0}(i\omega_{n})\right)\left(\sum_{j} t_{0j}G_{0j}(i\omega_{n})\right)$$
$$= \tilde{\mu} + i\omega_{n} - \sum_{ij} t_{i0}t_{0j}G_{ij}(i\omega_{n}) + G_{00}^{-1}(i\omega_{n})\left(\sum_{j} t_{j0}G_{j0}(i\omega_{n})\right)^{2}.$$
(1.89)

This can be further simplified if we use the Fourier representation of the Green's function as

$$\sum_{j} t_{j0} G_{j0}(i\omega_n) = \sum_{j} t_{j0} \frac{1}{N} \sum_{\mathbf{k}} e^{-i\mathbf{k}\mathbf{R}_j} G_{\mathbf{k}}(i\omega_n) = \sum_{\mathbf{k}} G_{\mathbf{k}}(i\omega_n) \frac{1}{N} \underbrace{\sum_{j} t_{j0} e^{-i\mathbf{k}\mathbf{R}_j}}_{\varepsilon_{\mathbf{k}}}$$
$$= \frac{1}{N} \sum_{\mathbf{k}} \varepsilon_{\mathbf{k}} G_{\mathbf{k}}(i\omega_n), \qquad (1.90)$$

and

$$\sum_{ij} t_{i0} t_{0j} G_{ij}(i\omega_n) = \sum_{j_1 j_2} t_{j_1 0} t_{0j_2} \frac{1}{N} \sum_{\mathbf{k}} e^{-i\mathbf{k}(\mathbf{R}_{j_1} - \mathbf{R}_{j_2})} G_{\mathbf{k}}(i\omega_n)$$
$$= \frac{1}{N} \sum_{\mathbf{k}} G_{\mathbf{k}}(i\omega_n) \underbrace{\left(\sum_{j_1} t_{j_1 0} e^{-i\mathbf{k}\mathbf{R}_{j_1}}\right)^2}_{\varepsilon_{\mathbf{k}}^2}$$
$$= \frac{1}{N} \sum_{\mathbf{k}} \varepsilon_{\mathbf{k}}^2 G_{\mathbf{k}}(i\omega_n), \qquad (1.91)$$

where  $\varepsilon_{\mathbf{k}}$  is the noninteracting dispersion relation. Furthermore, since we proved that the self-energy is local, the Green's function is given by

$$G_{\mathbf{k}}(i\omega_n) = \frac{1}{i\omega_n - \varepsilon_{\mathbf{k}} - \Sigma(i\omega_n) + \tilde{\mu}} = \frac{1}{\xi - \varepsilon_{\mathbf{k}}},$$
(1.92)

where we introduced the k independent parameter  $\xi \equiv i\omega_n + \tilde{\mu} - \Sigma(i\omega_n)$ . Now, Eqs. (1.91) and (1.90) can be rewritten in terms of the local Green's function  $G_{ii} = \sum_{\mathbf{k}} G_{\mathbf{k}}(i\omega_n)/N$  as

$$\frac{1}{N}\sum_{\mathbf{k}}\varepsilon_{\mathbf{k}}G_{\mathbf{k}}(i\omega_{n}) = \frac{1}{N}\sum_{\mathbf{k}}\frac{\varepsilon_{\mathbf{k}}-\xi+\xi}{\xi-\varepsilon_{\mathbf{k}}} = \frac{1}{N}\sum_{\mathbf{k}}\left[-1+\xi G_{\mathbf{k}}(i\omega_{n})\right]$$
$$= -1+\xi\frac{1}{N}\sum_{\mathbf{k}}G_{\mathbf{k}}(i\omega_{n}) = -1+\xi G_{ii}(i\omega_{n})$$
(1.93)

and

$$\frac{1}{N}\sum_{\mathbf{k}}\varepsilon_{\mathbf{k}}^{2}G_{\mathbf{k}}(i\omega_{n}) = \frac{1}{N}\sum_{\mathbf{k}}\varepsilon_{\mathbf{k}}^{2}\frac{1}{\xi-\varepsilon_{\mathbf{k}}} = \frac{1}{N}\sum_{\mathbf{k}}\frac{\varepsilon_{\mathbf{k}}(\varepsilon_{\mathbf{k}}-\xi)+\varepsilon_{\mathbf{k}}\xi}{\xi-\varepsilon_{\mathbf{k}}}$$

$$= \frac{\xi}{N}\sum_{\mathbf{k}}\frac{\varepsilon_{\mathbf{k}}}{\xi-\varepsilon_{\mathbf{k}}} = \frac{\xi}{N}\sum_{\mathbf{k}}\varepsilon_{\mathbf{k}}G_{\mathbf{k}}(i\omega_{n}) = -\xi+\xi^{2}G_{ii}(\omega_{n}), \quad (1.94)$$

where we used the fact that the noninteracting dispersion relation is symmetric, i.e.  $\sum_{\mathbf{k}} \varepsilon_{\mathbf{k}} = 0$ . Let us now use all of these results in Eq. (1.89), to obtain

$$G_0^{-1}(i\omega_n) = \tilde{\mu} + i\omega_n - \left[-\xi + \xi^2 G_{ii}(\omega_n)\right] + G_{00}^{-1}(\omega_n) \left[-1 + \xi G_{ii}(i\omega_n)\right]^2.$$
(1.95)

As a consequence of the translational symmetry  $G_{ii} = G_{00}$ , so the previous expression simplifies and becomes

$$G_0^{-1}(i\omega_n) = \Sigma(i\omega_n) + G_{ii}^{-1}(i\omega_n).$$
(1.96)

This is the self-consistency relation we were looking for. It is actually just a Dyson equation. Since we are formulating our DMFT loop completely on the real-frequency axis, this result can be simply analytically continued by substituting  $i\omega_n \to \omega$ .

As we know, the local Green's function  $G_{ii}(\omega)$  reads as

$$G_{ii}(\omega) = \frac{1}{N} \sum_{\mathbf{k}} G_{\mathbf{k}}(\omega) = \frac{1}{N} \sum_{\mathbf{k}} \frac{1}{\omega - \varepsilon_{\mathbf{k}} - \Sigma(\omega) + \tilde{\mu}}.$$
(1.97)

However, as we explained in Sec. 2.1.2 of Part I, in the limit (which we are considering) of vanishing electron density, we need to set the chemical potential far below the conduction band  $\tilde{\mu} \to -\infty$ , but at the end of the calculation we substitute  $\omega \to \omega - \tilde{\mu}$ ,  $\Sigma(\omega - \tilde{\mu}) \to \Sigma(\omega)$ ,  $G(\omega - \tilde{\mu}) \to G(\omega)$ . If we apply this prescription to Eq. (1.97), we would obtain the result that looks the same as if the chemical potential  $\tilde{\mu}$  was simply erased

$$G_{ii}(\omega) = \frac{1}{N} \sum_{\mathbf{k}} \frac{1}{\omega - \varepsilon_{\mathbf{k}} - \Sigma(\omega)} = \int d\varepsilon \frac{\rho(\varepsilon)}{\omega - \Sigma(\omega) - \varepsilon}.$$
(1.98)

In the last equality, we rewrote the result using the noninteracting density of states  $\rho(\varepsilon)$ . Although this result is exact in the limit  $d \to \infty$ , it actually enables us to easily apply DMFT as an approximate method in the finite-dimensional case as well. We just need to use the appropriate noninteracting density of states  $\rho(\varepsilon)$ .

**Remark 4.** The DMFT formalism is applicable both to the case of a finite and infinite number of lattice sites N. The first equality in Eq. (1.98) is much better suited for the case of a finite N, whereas the second equality is better for the thermodynamic limit  $(N \to \infty)$ .

In the following, we will see that the integral in Eq. (1.98) can be solved exactly in the case of a 1D system and the 2D square lattice in thermodynamic limit.

#### **1.8.2** Local Green's Function in the 1D Case

The straightforward numerical implementation of Eq. (1.98) may encounter issues, arising from the fact that we are working on a real frequency axis and the denominator can be very close to zero for certain  $\varepsilon$ . In Sec. 1.8.4 we will derive a numerical scheme that solves this problem. However, in 1D this problem can be solved even more directly, by explicitly solving the integral in Eq. (1.98).

To do so, we first need an expression for the 1D density of states  $\rho(\varepsilon)$ . It is given by

$$\rho(\epsilon) = \frac{\theta(4t_0^2 - \epsilon^2)}{\pi\sqrt{4t_0^2 - \epsilon^2}},$$
(1.99)

where  $\theta$  is the Heaviside step function. Plugging this into Eq. (1.98) and using the substitution  $\epsilon = 2t_0 \sin x$ , we obtain

$$G(\omega) = \frac{1}{4t_0\pi} \int_{-\pi}^{\pi} \frac{dx}{B(\omega) - \sin x},$$
(1.100)

where we introduced an auxiliary quantity

$$B(\omega) = \frac{\omega - \Sigma(\omega)}{2t_0}.$$
(1.101)

Additional substitution  $z = e^{ix}$  leads us to

$$G(\omega) = \frac{1}{4t_0\pi} \oint_{|z|=1} \frac{dz}{iz} \frac{1}{B(\omega) - \frac{1}{2i}(z - \frac{1}{z})} = \frac{1}{2t_0\pi} \oint_{|z|=1} \frac{dz}{-z^2 + 2izB(\omega) + 1}.$$
 (1.102)

As we see, we obtained a counterclockwise complex integral over the unit circle |z| = 1. This integral can be solved using the method of residues. To do so, we express the polynomial in the denominator of Eq. (1.102) in its factorized form

$$-z^{2} + 2izB(\omega) + 1 = -(z - z_{+})(z - z_{-}), \qquad (1.103)$$

where  $z_{\pm}$  are given by

$$z_{\pm} = iB(\omega) \pm \sqrt{1 - B(\omega)^2}.$$
 (1.104)

Then,  $G(\omega)$  becomes

$$G(\omega) = -\frac{1}{2t_0 \pi} \oint_{|z|=1} \frac{dz}{(z-z_+)(z-z_-)}.$$
(1.105)

Lastly, to apply the method of residues, we need to determine which poles of the subintegral function are inside the contour we are integrating over, i.e., we need to find out whether  $z_{\pm}$  are inside the complex unit circle |z| = 1 or not. It turns our that  $|z_{\pm}| < 1$ , while  $|z_{\pm}| > 1$ , meaning that only the pole at  $z_{\pm}$  gives a non-vanishing contribution to the Eq. (1.105). This can be proved as a consequence of the causality  $\text{Im}\Sigma(\omega) < 0$ , since it implies that  $\text{Im}B(\omega) > 0$ . Hence, the result is given by

$$G(\omega) = \frac{-i}{t_0} \frac{1}{z_+ - z_-} = \underbrace{\frac{-i}{2t_0\sqrt{1 - B(\omega)^2}}}_{\equiv G^I(B)} = \underbrace{\frac{1}{2t_0B(\omega)\sqrt{1 - \frac{1}{B(\omega)^2}}}_{G^{II}(B)}.$$
(1.106)

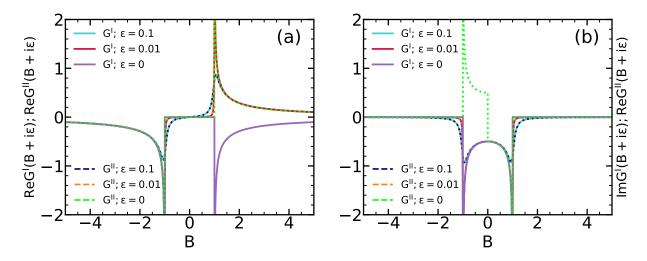
In Eq. (1.106), we wrote the solution in two ways:  $G^I$  and  $G^{II}$ . They are completely equivalent in our case when  $\text{Im}B(\omega) > 0$ , but can otherwise give different results. Since  $B(\omega)$  can be arbitrarily close to the real axis, it is important to ensure additional numerical stability by requiring that the expression for  $G(\omega)$  satisfies that the  $\text{Im}B(\omega) = 0$  solution coincides with the solution in the limit  $\text{Im}B(\omega) \to 0$ . Neither expression in Eq. (1.106), fully satisfies this property. However, it turns out that

$$\operatorname{Re}\lim_{\operatorname{Im}B\to 0} G(B) = \operatorname{Re}G^{II}(\operatorname{Re}B) \neq \operatorname{Re}G^{I}(\operatorname{Re}B)$$
(1.107a)

$$\operatorname{Im} \lim_{\operatorname{Im} B \to 0} G(B) = \operatorname{Im} G^{I}(\operatorname{Re} B) \neq \operatorname{Im} G^{II}(\operatorname{Re} B)$$
(1.107b)

This is illustrated in Fig. 1.8. Hence, the desired property can be obtained by combining the imaginary and the real parts of different solutions  $G^{I}$  and  $G^{II}$ , as follows

$$G(\omega) = \operatorname{Re} \frac{1}{2t_0 B(\omega) \sqrt{1 - \frac{1}{B(\omega)^2}}} + i \operatorname{Im} \frac{-i}{2t_0 \sqrt{1 - B(\omega)^2}}.$$
 (1.108)



**Figure 1.8:** Two different solutions for the local Green's function in 1D. (a) Illustration that  $\operatorname{Re}\lim_{\varepsilon\to 0} G(B + i\varepsilon) = \operatorname{Re}G^{II}(B) \neq \operatorname{Re}G^{I}(B)$ . (b) Illustration that  $\operatorname{Im}\lim_{\varepsilon\to 0} G(B + i\varepsilon) = \operatorname{Im}G^{I}(B) \neq \operatorname{Im}G^{II}(B)$ . In both panels  $B \in \mathbb{R}$ .

### **1.8.3** Local Green's Function in the Case of 2D Square Lattice

Before presenting a numerical scheme for numerical implementation of Eq. (1.98), let us show that this integral can also be solved in the case of 2D square lattice as well.

First, let us rewrite Eq. (1.98) using the Fourier representation of the density of states <sup>12</sup>

$$G(\omega) = \int_{-\infty}^{\infty} d\varepsilon \frac{1}{\omega - \Sigma(\omega) - \varepsilon} \cdot \int_{-\infty}^{\infty} dx e^{ix\varepsilon} \hat{\rho}(x).$$
(1.109)

If we now interchange the order of integrals, and use the auxiliary parameter  $B(\omega)$  that we defined in Eq. (1.101), the previous expression becomes

$$G(\omega) = -\int_{-\infty}^{\infty} dx \hat{\rho}(x) \int_{-\infty}^{\infty} d\varepsilon \frac{e^{ix\varepsilon}}{\varepsilon - 2t_0 B(\omega)}.$$
(1.110)

The integral over  $\varepsilon$  can be solved using the residue theorem. It is thus important to notice that the subintegral function has only a single pole at  $\varepsilon_{\text{pole}} = 2t_0 B(\omega)$ , that is situated at the upper half-plane, i.e.  $\text{Im}B(\omega) > 0$  (since  $\text{Im}\Sigma(\omega) < 0$ ). Hence

$$G(\omega) = -2\pi i \int_{-\infty}^{\infty} dx \hat{\rho}(x) e^{2ixt_0 B(\omega)} \theta(x).$$
(1.111)

Up to now, everything was general. The only place where we actually specify the lattice we are working with is through a mathematical form of  $\hat{\rho}(x)$ , which we now calculate

$$\hat{\rho}(x) = \frac{1}{2\pi} \int_{-\infty}^{\infty} d\varepsilon e^{-ix\varepsilon} \rho(\varepsilon) 
= \frac{1}{2\pi} \int_{-\infty}^{\infty} d\varepsilon e^{-ix\varepsilon} \cdot \frac{1}{N} \sum_{\mathbf{k}} \delta(\varepsilon - \varepsilon_{\mathbf{k}}) 
= \frac{1}{2\pi} \int_{-\infty}^{\infty} d\varepsilon e^{-ix\varepsilon} \cdot \frac{1}{(2\pi)^2} \int_{0}^{2\pi} dk_x \int_{0}^{2\pi} dk_y \delta(\varepsilon + 2t_0 \cos k_x + 2t_0 \cos k_y) 
= \frac{1}{(2\pi)^3} \int_{0}^{2\pi} dk_x \int_{0}^{2\pi} dk_y e^{-ix(-2t_0 \cos k_x - 2t_0 \cos k_y)} = \frac{1}{2\pi} \left[ \int_{0}^{2\pi} dk e^{2it_0 x \cos k} \right]^2. \quad (1.112)$$

<sup>12</sup>The Fourier transform of  $\rho(\varepsilon)$  will be denoted by  $\hat{\rho}(x)$ 

Hence, recognizing the integral representation of the Bessel function  $J_0$  of the first kind of order zero, we get

$$\hat{\rho}(x) = \frac{J_0(2t_0x)^2}{2\pi}.$$
(1.113)

Plugging this back into Eq. (1.111), we finally obtain

$$G(\omega) = \frac{K\left(\frac{2}{B(\omega)}\right)}{B(\omega)\pi t_0},\tag{1.114}$$

where  $K(k) \equiv \int_0^{\pi/2} d\theta / \sqrt{1 - k^2 \sin^2 \theta}$  is the complete elliptic integral of the first kind.

# **1.8.4** Numerical Scheme for Calculating the Local Green's Function in General case

Here we finally present a numerical procedure for the calculation of the local Green's function (1.98) for arbitrary density of states  $\rho(\epsilon)$ , that completely eliminates the potential numerical singularity that can arise at  $\epsilon = \omega - \Sigma(\omega)$ .

Let us suppose that the self-energy and the density of states are known only on a finite, equidistant grid  $\omega_0, \omega_1...\omega_{N-1}$ , where  $\Delta \omega = \omega_{i+1} - \omega_i$ . Further, suppose that the density of states is vanishing outside some closed interval  $[D_1, D_2]$  and that the grid is wide enough so that there are at least a couple of points outside that closed interval:  $\rho(\omega_0) = ... = \rho(\omega_3) = 0$  and  $\rho(\omega_{N-1}) = ... = \rho(\omega_{N-4}) = 0$ . These are quite general assumptions that are always satisfied in the systems we are examining. The local Green's function can now be rewritten as

$$G(\omega) = \sum_{i=0}^{N-2} \int_{\omega_i}^{\omega_{i+1}} d\epsilon \frac{\rho(\epsilon)}{\omega - \Sigma(\omega) - \epsilon}.$$
(1.115)

At each sub-interval  $[\omega_i, \omega_{i+1}]$  the density of states is only known at the endpoints, so it is natural to approximate it using a linear function

$$\rho(\epsilon) = a_i + b_i(\epsilon - \omega_i), \qquad (1.116)$$

where<sup>13</sup>  $a_i = \rho(\omega_i)$ ,  $b_i = (\rho(\omega_{i+1}) - \rho(\omega_i))/\Delta\omega$ . Plugging this into Eq. (1.115), and introducing a shorthand notation  $\xi = \omega - \Sigma(\omega)$ , we analytically evaluate that

$$G(\omega) = \sum_{i=0}^{N-2} b_i (\omega_i - \omega_{i+1}) + \sum_{i=0}^{N-2} a_i \left[ \ln(\xi - \omega_i) - \ln(\xi - \omega_{i+1}) \right] + \sum_{i=0}^{N-2} b_i (\xi - \omega_i) \left[ \ln(\xi - \omega_i) - \ln(\xi - \omega_{i+1}) \right].$$
(1.117)

The first line is just a telescoping series that is vanishing

$$\sum_{i=0}^{N-2} b_i(\omega_i - \omega_{i+1}) = \rho(\omega_0) - \rho(\omega_{N-1}) = 0.$$
(1.118)

<sup>&</sup>lt;sup>13</sup>Since we used a grid where the first and the last few points are outside of the interval where  $\rho$  is nonzero, then  $a_0 = a_{N-2} = b_0 = \dots = b_3 = b_{N-3} = \dots = b_{N-1} = 0.$ 

The second line in Eq. (1.117) can be transformed by separating the two terms, shifting the indices  $i + 1 \rightarrow i$  in the first term, and using the fact that  $a_0 = a_{N-2} = 0$ 

$$\sum_{i=0}^{N-2} a_i \left[ \ln(\xi - \omega_i) - \ln(\xi - \omega_{i+1}) \right] = \sum_{i=1}^{N-2} a_i \ln(\xi - \omega_i) - \sum_{i=0}^{N-3} a_i \ln(\xi - \omega_{i+1})$$
$$= \sum_{i=0}^{N-3} a_{i+1} \ln(\xi - \omega_{i+1}) - \sum_{i=0}^{N-3} a_i \ln(\xi - \omega_{i+1})$$
$$= \sum_{i=0}^{N-3} [a_{i+1} - a_i] \ln(\xi - \omega_{i+1})$$
$$= \sum_{i=0}^{N-3} (\omega_{i+1} - \omega_i) b_i \ln(\xi - \omega_{i+1})$$
(1.119)

In the last line, we used the identity  $a_i - a_{i-1} = (\omega_i - \omega_{i-1})b_{i-1}$ . Plugging this back into Eq. (1.117) and using the fact that  $b_{N-2} = 0$ , we get:

$$G_{1}(\omega) = \sum_{i=0}^{N-3} (\omega_{i+1} - \omega_{i}) b_{i} \ln(\xi - \omega_{i+1}) + \sum_{i=0}^{N-2} b_{i}(\xi - \omega_{i}) \ln(\xi - \omega_{i}) - \sum_{i=0}^{N-3} b_{i}(\xi - \omega_{i}) \ln(\xi - \omega_{i+1}) = \sum_{i=0}^{N-3} b_{i}(\omega_{i+1} - \xi) \ln(\xi - \omega_{i+1}) + \sum_{i=0}^{N-2} b_{i}(\xi - \omega_{i}) \ln(\xi - \omega_{i})$$
(1.120)

By shifting the index in the first term we get:

$$G(\omega) = \sum_{i=0}^{N-3} (b_i - b_{i+1})(\xi - \omega_i) \ln(\xi - \omega_i).$$
(1.121)

Since we are using the equidistant grid, it follows that

$$b_{i} - b_{i+1} = \frac{\rho(\omega_{i+1}) - 2\rho(\omega_{i}) + \rho(\omega_{i-1})}{\Delta\omega}.$$
(1.122)

Finally, we obtain

$$G(\omega) = \sum_{i=0}^{N-3} \frac{\rho(\omega_{i+1}) - 2\rho(\omega_i) + \rho(\omega_{i-1})}{\Delta \omega} \left(\omega - \omega_i - \Sigma(\omega)\right) \ln\left(\omega - \omega_i - \Sigma(\omega)\right)$$
(1.123)

This expression now has no numerical instabilities. This is most easily seen from the fact that it has the form  $x \ln x$  which is well defined even in the limit  $x \to 0$ , where it vanishes. Of course, the results were obtained by using the linear interpolation of the density of states. This is completely justified if  $\rho(\epsilon)$  is smooth or has finitely many cusps. However, the presence of van Hove singularities in  $\rho(\epsilon)$  may require some special analytical treatment around them.

### **1.9 Impurity Solver**

Holstein-Anderson impurity problem was introduced in Sec. 1.7. Its Hamiltonian is defined by Eq. (1.67). We showed that the corresponding effective action of this problem can be written as in Eq. (1.85), where the noninteracting Green's function  $G_0$  was defined in Eq. (1.82). Now, our task is to find the impurity Green's function (i.e., the corresponding self-energy) for a given  $G_0$ . We will use the same notation, as in Sec. 1.7, along with some new quantities that we now introduce

$$K = H - \tilde{\mu}\tilde{N} \tag{1.124a}$$

$$\tilde{N} = d^{\dagger}d \tag{1.124b}$$

$$H_0 = H - H_{\rm int} \tag{1.124c}$$

$$K_0 = K - H_{\text{int}}.$$
 (1.124d)

**Remark 5.** In Sec. 1.7, we integrated out the phononic degrees of freedom (that were present in  $H_{\rm ph}$  and  $H_{\rm int}$ ) and obtained the retarded electron-electron interaction. Then, we integrated out the free electrons, and obtained the free Green's function  $G_0$ . Hence, the free Green's function  $G_0$  corresponds to the Hamiltonian  $K - H_{\rm int} - H_{\rm ph} = K_0 - H_{\rm ph}$  (from our notation, one might expect that the Green's function  $G_0$  corresponds to the Hamiltonian  $K_0$ , but this is not the case.).

### **1.9.1** Expressing Green's Function in Terms of a Resolvent of K

By definition, impurity Green's function is given by

$$G(t) = -i\theta(t)\langle\{d(t), d^{\dagger}\}\rangle_{T}, \qquad (1.125)$$

where  $d(t) = e^{iKt} de^{-iKt}$ , {, } is the anticommutator, and  $\langle \dots \rangle_T$  denotes the average value in the grand canonical ensemble at temperature T. As explained in Sec. 2.1.2, in the limit of vanishing electron concentration  $\tilde{\mu} \to -\infty$ , the Green's function can also be written as

$$G(t) = -i\theta(t)\langle d(t), d^{\dagger}\rangle_{T} = \frac{-i\theta(t)}{\mathcal{Z}} \sum_{n} \langle n|e^{-\beta K}e^{iKt}de^{-iKt}d^{\dagger}|n\rangle, \qquad (1.126)$$

$$\mathcal{Z} = \sum_{n} \langle n | e^{-\beta K} | n \rangle = \sum_{n} e^{-\beta K_{n}}, \qquad (1.127)$$

where  $|n\rangle$ , in both Eqs. (1.126) and (1.127), represents the eigenstates of K with zero electrons and an arbitrary number of phonons, while  $K_n$  are the corresponding eigenvalues  $K|n\rangle = K_n|n\rangle$ . Hence

$$G(t) = \frac{-i\theta(t)}{\mathcal{Z}} \sum_{n} e^{-\beta K_n} \langle n | d \, e^{-i(K-K_n)t} \, d^{\dagger} | n \rangle.$$
(1.128)

In the Fourier space, the corresponding relation reads as <sup>14</sup>

$$G(\omega) = \frac{1}{\mathcal{Z}} \sum_{n} e^{-\beta K_n} \langle n | d \frac{1}{\omega - (K - K_n) + i0^+} d^{\dagger} | n \rangle.$$
(1.129)

In the case of the Holstein model  $K_n = n\omega_0$ , giving

$$\mathcal{Z} = \sum_{n} e^{-\beta\omega_0 n} = \frac{1}{1 - e^{-\beta\omega_0}},$$
(1.130)

<sup>&</sup>lt;sup>14</sup>The easiest way to see this, without calculation, is to notice that Eq. (1.128) has the same functional form as the Green function of the free particle  $G(t) = -i\theta(t)e^{-i\varepsilon_{\mathbf{k}}t}$ . Since the corresponding quantity in the Fourier space is known to be  $G(\omega) = \frac{1}{\omega - \varepsilon_{\mathbf{k}} + i0^+}$ , we can deduce Eq. (1.129).

and

$$G(\omega) = (1 - e^{-\beta\omega_0}) \sum_{n} e^{-\beta\omega_0 n} \langle n | d \frac{1}{\omega + n\omega_0 - K + i0^+} d^{\dagger} | n \rangle.$$
(1.131)

Since  $|n\rangle$  is purely phononic state, it can be expressed as  $|n\rangle = \frac{(a^{\dagger})^n}{\sqrt{n!}}|0\rangle$ . Furthermore, if we introduce auxiliary quantities  $G_{n,m}(\omega)$ , such that

$$G_{n,m}(\omega) = \left\langle 0 \left| \frac{a^n}{\sqrt{n!}} d \frac{1}{\omega - K + i0^+} d^{\dagger} \frac{(a^{\dagger})^m}{\sqrt{m!}} \right| 0 \right\rangle,$$
(1.132)

then the impurity Green's function can be written as

$$G(\omega) = (1 - e^{-\beta\omega_0}) \sum_{n} e^{-\beta n\omega_0} G_{n,n}(\omega + n\omega_0).$$
(1.133)

In this expression, we represented the Green's function in terms of  $G_{n,n}$ , while these are connected to the resolvent. However,  $G_{n,n}$  are still unknown. This will be solved by rewriting  $G_{n,n}$  using a resolvent of the free Hamiltonian, and then expressing such quantity in terms of  $G_0(\omega)$ .

### **1.9.2** Expressing Green's Function in Terms of a Resolvent of K<sub>0</sub>

Let us now try to express  $\frac{1}{\omega - K + i0^+}$  from Eq. (1.132) in terms of  $\frac{1}{\omega - K_0 + i0^+}$ . To accomplish this, we start from this trivial identity, which is a consequence of Eq. (1.124d)

$$\omega + i0^{+} - K_{0} = \omega + i0^{+} - K + H_{\text{int}}.$$
(1.134)

Then, we multiply both sides from the left by  $\frac{1}{\omega+i0^+-K_0}$  and from the right by  $\frac{1}{\omega+i0^+-K}$ . We obtain

$$\frac{1}{\omega + i0^+ - K} = \frac{1}{\omega + i0^+ - K_0} - g \frac{1}{\omega + i0^+ - K_0} d^{\dagger} \mathbb{1} d(a + a^{\dagger}) \frac{1}{\omega + i0^+ - K},$$
(1.135)

where we used the definition of  $H_{\text{int}}$  from Eq. (1.67), and conveniently introduced the identity operator 1 that will be useful later. Now, the expression for  $G_{n,m}$  can be obtained by multiplying both sides of Eq. (1.135) from the left by  $\langle n|d$  and by  $d^{\dagger}|m\rangle$  from the right, with  $|n\rangle$  ( $|m\rangle$ ) being a state with zero electrons and n (m) phonons

$$\underbrace{\langle n|d\frac{1}{\omega+i0^{+}-K}d^{\dagger}|m\rangle}_{=G_{n,m}(\omega)} = \langle n|d\frac{1}{\omega+i0^{+}-K_{0}}d^{\dagger}|m\rangle - g\langle n|d\frac{1}{\omega+i0^{+}-K_{0}}d^{\dagger}\mathbb{1}d(a+a^{\dagger})\frac{1}{\omega+i0^{+}-K}d^{\dagger}|m\rangle. \quad (1.136)$$

By expanding the identity operator  $\mathbb{1} = \sum_{p} |p\rangle \langle p|$ , the bottom line becomes

$$-g\langle n|d\frac{1}{\omega+i0^{+}-K_{0}}d^{\dagger}d(a+a^{\dagger})\frac{1}{\omega+i0^{+}-K}d^{\dagger}|m\rangle$$
  
= 
$$-g\sum_{p}\langle n|d\frac{1}{\omega+i0^{+}-K_{0}}d^{\dagger}|p\rangle\langle p|d(a+a^{\dagger})\frac{1}{\omega+i0^{+}-K}d^{\dagger}|m\rangle. \quad (1.137)$$

While  $|n\rangle$  and  $|m\rangle$  are purely phononic states,  $|p\rangle$  is initially entirely general. However, upon closer examination of Eq. (1.137), we see that it too has to be purely phononic. This is most easily seen from the scalar product in the bottom line

$$\langle n|d\frac{1}{\omega+i0^+ - K_0}d^{\dagger}|p\rangle, \qquad (1.138)$$

and the fact that  $K_0$  conserves the number of electrons, while  $|n\rangle$  is purely phononic. If we now use the fact that the field operators a and d commute, and utilize

$$a^{\dagger}|p\rangle = \sqrt{p+1}|p+1\rangle, \qquad (1.139)$$

$$a|p\rangle = \sqrt{p}|p-1\rangle, \qquad (1.140)$$

Eq. (1.137) becomes

$$-g\langle n|d\frac{1}{\omega+i0^{+}-K_{0}}d^{\dagger}d(a+a^{\dagger})\frac{1}{\omega+i0^{+}-K}d^{\dagger}|m\rangle$$

$$=-g\sum_{p}\langle n|d\frac{1}{\omega+i0^{+}-K_{0}}d^{\dagger}|p\rangle\bigg(\sqrt{p+1}\langle p+1|d\frac{1}{\omega+i0^{+}-K}d^{\dagger}|m\rangle$$

$$+\sqrt{p}\langle p-1|d\frac{1}{\omega+i0^{+}-K}d^{\dagger}|m\rangle\bigg). \quad (1.141)$$

The first term in the round brackets is  $\sqrt{p+1}G_{p+1,m}(\omega)$ , while the second term is  $\sqrt{p}G_{p-1,m}(\omega)$ . Hence

$$-g\langle n|d\frac{1}{\omega+i0^{+}-K_{0}}d^{\dagger}d(a+a^{\dagger})\frac{1}{\omega+i0^{+}-K}d^{\dagger}|m\rangle$$
  
=  $-g\sum_{p}\langle n|d\frac{1}{\omega+i0^{+}-K_{0}}d^{\dagger}|p\rangle\left(\sqrt{p+1}G_{p+1,m}(\omega)+\sqrt{p}G_{p-1,n}(\omega)\right).$  (1.142)

Plugging this into Eq. (1.136), we find that

$$G_{n,m}(\omega) = \langle n | d \frac{1}{\omega + i0^{+} - K_{0}} d^{\dagger} | m \rangle - g \sum_{p} \langle n | d \frac{1}{\omega + i0^{+} - K_{0}} d^{\dagger} | p \rangle \left( \sqrt{p + 1} G_{p+1,m}(\omega) + \sqrt{p} G_{p-1,n}(\omega) \right).$$
(1.143)

In the following text, we will see how the resolvent  $\langle n|d\frac{1}{\omega+i0^+-K_0}d^{\dagger}|m\rangle$  can be expressed in terms of  $G_0$ . Hence, we will have a recurrence relation for  $G_{n,m}$  that will turn out to be solvable.

### **1.9.3** Expressing a Resolvent of $K_0$ in Terms of a Free Green's Function $G_0$

Just as we explained in Remark 5, the free Green's function  $G_0(\omega)$  corresponds to the Hamiltonian  $K_0 - H_{\rm ph}$ . This Hamiltonian does not have any phonons. Hence, analogous to the derivation we presented in Sec. 1.9.1, we deduce that  $G_0(\omega)$  must satisfy

$$G_0(\omega) = \langle 0|d \frac{1}{\omega + i0^+ - (K_0 - H_{\rm ph})} d^{\dagger}|0\rangle, \qquad (1.144)$$

as seen from Eq. (1.129) when the phononic degrees of freedom are removed. Our task is to explore the relationship between the resolvent  $\langle n | d \frac{1}{\omega + i0^+ - K_0} d^{\dagger} | m \rangle$  and Eq. (1.144):

$$\langle n|d\frac{1}{\omega+i0^{+}-K_{0}}d^{\dagger}|m\rangle = \langle n|d\frac{1}{\omega+i0^{+}-(K_{0}-H_{\rm ph})-H_{\rm ph}}d^{\dagger}|m\rangle$$

$$= \langle 0|d\frac{\delta_{n,m}}{(\omega-n\omega_{0})+i0^{+}-(K_{0}-H_{\rm ph})}d^{\dagger}|0\rangle$$

$$= \delta_{n,m}G_{0}(\omega-n\omega_{0}),$$

$$(1.145)$$

where in the second line we used that

- $|n\rangle$  and  $|m\rangle$  are purely phononic and eigenstates of  $H_{\rm ph}$ , i.e.,  $H_{\rm ph}|n\rangle = n\omega_0|n\rangle$ .
- $[K_0, H_{\rm ph}] = 0$
- There are no phonons in the Hamiltonian  $K_0-H_{\rm ph}$

# **1.9.4** Recurrence Relation for $G_{n,m}$

If we plug Eq. (1.145) into Eq. (1.143), we finally obtain a Recurrence relation for  $G_{n,m}$ 

$$G_{n,m}(\omega) = \delta_{n,m}G_0(\omega - n\omega_0) - g\sum_p \delta_{n,p}G_0(\omega - n\omega_0) \left(\sqrt{p + 1}G_{p+1,m}(\omega) + \sqrt{p}G_{p-1,m}(\omega)\right)$$
  
=  $\delta_{n,m}G_0(\omega - n\omega_0) - gG_0(\omega - n\omega_0) \left(\sqrt{n + 1}G_{n+1,m}(\omega) + \sqrt{n}G_{n-1,m}(\omega)\right)$   
=  $\delta_{n,m}G_0(\omega - n\omega_0) - gG_0(\omega - n\omega_0)\sum_p \left(\sqrt{p}\delta_{n,p-1} + \sqrt{p + 1}\delta_{n,p+1}\right)G_{p,m}(\omega).$  (1.146)

If we use a shorthand notation

$$G_{n,m} \equiv G_{n,m}(\omega)$$

$$G_0 n \equiv G_0(\omega - n\omega_0) \tag{1.147a}$$

$$X_{n,p} \equiv \sqrt{p} + 1\delta_{n,p+1} + \sqrt{p}\delta_{n,p-1}, \qquad (1.147b)$$

then Eq. (1.146) can be written as

$$G_{n,m} = G_{0n}\delta_{n,m} - g\sum_{p}G_{0n}X_{n,p}G_{p,m}.$$
(1.148)

Furthermore, if we introduce the matrices  $\tilde{G}$ ,  $\tilde{G}_0$ , and  $\tilde{X}$ , such that their elements in the *n*-th row and *m*-th column of the matrix are given by  $G_{n,m}$ ,  $G_{0n}\delta_{n,m}$ , and  $X_{n,m}$ , respectively, then the recurrence relation acquires the following form

$$\tilde{G} = \tilde{G}_0 - g\tilde{G}_0\tilde{X}\tilde{G}.$$
(1.149)

This looks like the Dyson equation. We solve it by rewriting it as

$$\left(1+g\tilde{G}_0\tilde{X}\right)\tilde{G}=\tilde{G}_0,\tag{1.150}$$

and multiplying this whole expression by  $\tilde{G}_0^{-1}$  from the left and by  $\tilde{G}^{-1}$  from the right

$$\tilde{G}^{-1} = \tilde{G}_0^{-1} + g\tilde{X} \\
= \begin{bmatrix}
G_0^{-1}(\omega) & g\sqrt{1} & 0 & 0 & \cdots \\
g\sqrt{1} & G_0^{-1}(\omega - \omega_0) & g\sqrt{2} & 0 & 0 & \cdots \\
0 & g\sqrt{2} & G_0^{-1}(\omega - 2\omega_0) & g\sqrt{3} & 0 & \cdots \\
0 & 0 & g\sqrt{3} & G_0^{-1}(\omega - 3\omega_0) & g\sqrt{4} & \cdots \\
0 & 0 & 0 & g\sqrt{4} & G_0^{-1}(\omega - 4\omega_0) & \cdots \\
\vdots & \vdots & \vdots & \vdots & \vdots & \ddots
\end{bmatrix} . (1.151)$$

Hence,  $G_{n,m}$  is found by inverting this large matrix.

### **1.9.5** Final Solution of the Impurity Problem

#### **Finite-Temperature Case**

Let us now go back to Eq. (1.133). We see that we actually only need  $G_{n,m}$  for n = m. To find these, we need to invert the matrix in Eq. (1.151) and take its *n*-th diagonal element. But this matrix is a symmetric tridiagonal matrix! A detailed solution of this problem, for a general symmetric tridiagonal matrix, was already presented in Appendix. D. Therefore, we apply Eq. (D.12), setting  $b_n^2 = ng^2$  and  $a_n = G_0^{-1}(\omega - n\omega_0)$ , and finally obtain the solution of the impurity problem in terms of the continued fraction expansion.

$$G(\omega) = (1 - e^{-\beta\omega_0}) \sum_{n} e^{-\beta n\omega_0} G_{n,n}(\omega + n\omega_0),$$
(1.152a)

$$G_{n,n}(\omega + n\omega_0) = \frac{1}{G_0^{-1}(\omega) - A_n(\omega) - B_n(\omega)},$$
(1.152b)

$$A_n(\omega) = \frac{ng^2}{G_0^{-1}(\omega + \omega_0) - \frac{(n-1)g^2}{G_0^{-1}(\omega + 2\omega_0) - \frac{(n-2)g^2}{\cdot}}},$$
(1.152c)

$$B_n(\omega) = \frac{(n+1)g^2}{G_0^{-1}(\omega - \omega_0) - \frac{(n+2)g^2}{G_0^{-1}(\omega - 2\omega_0) - \frac{(n+2)g^2}{G_0^{-1}(\omega - 3\omega_0) - \frac{(n+4)g^2}{G_0^{-1}(\omega - 3\omega_0) - \frac{(n+4)g^2}{G_0^{-1}(\omega$$

At last, the self-energy is obtained via the Dyson equation

$$\Sigma(\omega) = G_0^{-1}(\omega) - G^{-1}(\omega).$$
(1.153)

#### **Zero-Temperature Case**

In the limit  $T \to 0$  (i.e.,  $\beta \to \infty$ ), only the n = 0 term is contributing. Since  $A_0(\omega) = 0$ , we conclude that

$$G(\omega) = G_{0,0}(\omega) = \frac{1}{G_0^{-1}(\omega) - B_0(\omega)}.$$
(1.154)

Furthermore, using the Dyson equation, the self-energy reads as

$$\Sigma(\omega)\Big|_{T=0} = \frac{g^2}{G_0^{-1}(\omega - \omega_0) - \frac{2g^2}{G_0^{-1}(\omega - 2\omega_0) - \frac{3g^2}{G_0^{-1}(\omega - 3\omega_0) - \frac{4g^2}{G_0^{-1}(\omega - 3\omega_0) - \frac$$

**Remark 6.** In the atomic limit ( $t_0 = 0$ ), the Holstein lattice problem actually reduces to the Holstein-Anderson impurity problem, defined by Eq. (1.67), with  $E_{\mathbf{k}} = V_{\mathbf{k}} = 0$ . Hence, the expressions that we derived in this section actually represent the exact solution in the atomic limit, if we set  $G_0^{-1}(\omega) = \omega$ , as seen from Eq. (1.82).

### **1.9.6** Numerical Implementation of the Impurity Solver

The solution of the impurity problem (1.152) requires the calculation of continued fractions. Numerically, these quantities are calculated using iterative procedures that we formulate in the form of theorems:

### Theorem 1. Let

• 
$$A_n^{(n)}(\omega) \equiv 0$$
 and  $A_n^{(k)}(\omega) \equiv 0$ , for  $k \ge n$ .  
•  $A_n^{(p)}(\omega) = \frac{(n-p)g^2}{G_0^{-1}(\omega + (p+1)\omega_0) - A_n^{(p+1)}(\omega)}$ , for  $p < n$ ,

Then  $A_n(\omega) = A_n^{(0)}(\omega)$ .

Proof. Formally, this is proved using the method of induction. However, we will be less rigorous

$$\begin{split} A_{n}^{(0)}(\omega) &= \frac{ng^{2}}{G_{0}^{-1}(\omega+\omega_{0}) - A_{n}^{(1)}(\omega)} = \frac{ng^{2}}{G_{0}^{-1}(\omega+\omega_{0}) - \frac{(n-1)g^{2}}{G_{0}^{-1}(\omega+2\omega_{0}) - A_{n}^{(2)}(\omega)}} = \dots \\ &= \frac{ng^{2}}{G_{0}^{-1}(\omega+\omega_{0}) - \frac{(n-1)g^{2}}{G_{0}^{-1}(\omega+2\omega_{0}) - \frac{(n-2)g^{2}}{(n-1)g^{2}}}}{\frac{\cdot}{A_{n}^{(n-1)}(\omega)}} \\ &= \frac{ng^{2}}{G_{0}^{-1}(\omega+\omega_{0}) - \frac{ng^{2}}{G_{0}^{-1}(\omega+2\omega_{0}) - \frac{(n-2)g^{2}}{(n-2)g^{2}}}}{\frac{\cdot}{-\frac{g^{2}}{G_{0}^{-1}(\omega+n\omega_{0})}}}. \end{split}$$
(1.156)

This completes our proof.

#### Theorem 2. Let

• 
$$B_n^{(k=\infty)}(\omega) \equiv 0$$
,

• 
$$B_n^{(k)}(\omega) = \frac{(n+k+1)g^2}{G_0^{-1}(\omega-(p+1)\omega_0) - B_n^{(k+1)}(\omega)}$$

Then  $B_n(\omega) = B_n^{(0)}(\omega)$ .

*Proof.* This is also formally proved using the method of induction, but for the sake of brevity, we employ a less rigorous approach

$$B_{n}^{(0)}(\omega) = \frac{(n+1)g^{2}}{G_{0}^{-1}(\omega-\omega_{0}) - B_{n}^{(1)}(\omega)} = \frac{(n+1)g^{2}}{G_{0}^{-1}(\omega-\omega_{0}) - \frac{(n+2)g^{2}}{G_{0}^{-1}(\omega-2\omega_{0}) - B_{n}^{(2)}(\omega)}} = \dots$$

$$= \frac{(n+1)g^{2}}{G_{0}^{-1}(\omega-\omega_{0}) - \frac{(n+2)g^{2}}{G_{0}^{-1}(\omega-2\omega_{0}) - \frac{(n+2)g^{2}}{G_{0}^{-1}(\omega-3\omega_{0}) - \frac{(n+4)g^{2}}{G_{0}^{-1}(\omega-3\omega_{0}) - \frac{(n+4)g^{2}}{G_{0}^{-1}(\omega$$

This completes our derivation of DMFT equations.

# **Dynamical Mean-Field Theory: Numerical Results**

The results that we present in this chapter are a product of our work that we published in Ref. [62].

# 2.1 Quasiparticle Properties

The quasiparticle properties (the ground state energy and the effective mass) are simple, yet important characteristics of a given physical system. There are various ways to obtain these quantities, but we will calculate them from the Green's functions formalism, as it will help us in assessing the quality of the DMFT method.

The DMFT method gives the k-independent self-energy  $\Sigma(\omega)$ , from which the Green's function can be calculated as

$$G_{\mathbf{k}}(\omega) = \frac{1}{\omega - \varepsilon_{\mathbf{k}} - \Sigma(\omega)}.$$
(2.1)

The quasiparticle properties are encoded in the pole structure of this quantity, as guaranteed by the Lehmann spectral representation. Since there is only a single electron in the band, the Fermi wavevector is zero. Hence, to evaluate the ground-state energy  $E_p$ , we need to find the smallest  $\omega$ , which we denote by  $E_p$ , such that the real part of the denominator of Eq. (2.1), at T = 0, is vanishing

$$E_p = \varepsilon_{\mathbf{k}=0} + \operatorname{Re}\Sigma(\omega = E_p). \tag{2.2}$$

On the other hand, to find the renormalized mass  $m^*$ , we first introduce the renormalized energy  $E(\mathbf{k})$  by generalizing Eq. (2.2) for arbitrary  $\mathbf{k}$ , and impose that it should be quadratic for small momenta

$$E(\mathbf{k}) = \varepsilon_{\mathbf{k}} + \operatorname{Re}\Sigma(\omega = E(\mathbf{k})) \approx \operatorname{const.} + \frac{\mathbf{k}^2}{2m^*}, \text{ around } |\mathbf{k}| \approx \mathbf{0}.$$
 (2.3)

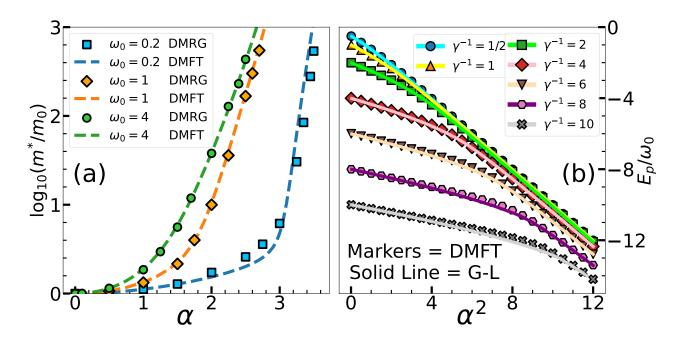
A practical way to calculate  $m^*$  is to notice that around the bottom of the band  $\nabla_{\mathbf{k}} E(\mathbf{k}) \approx \mathbf{k}/m^*$ . Hence, from Eq. (2.3) we deduce that around  $|\mathbf{k}| \approx 0$  it holds that<sup>1</sup>

$$\frac{\mathbf{k}}{m^*} = \nabla_{\mathbf{k}} E(\mathbf{k}) = \nabla_{\mathbf{k}} \varepsilon_{\mathbf{k}} + \nabla_{\mathbf{k}} \operatorname{Re}\Sigma(\omega = E(\mathbf{k})) \approx \frac{\mathbf{k}}{m_0} + \frac{\partial \operatorname{Re}\Sigma(\omega)}{\partial \omega} \bigg|_{\omega = E_n} \nabla_{\mathbf{k}} E_{\mathbf{k}}, \qquad (2.4)$$

where we introduced the band mass  $m_0$  analogous to  $m^*$  in Eq. (2.3), when the renormalized energy is substituted with the nonrenormalized dispersion  $E(\mathbf{k}) \rightarrow \varepsilon_{\mathbf{k}}$ . Going back to Eq. (2.4), we see that  $m^*$  can be expressed in terms of the self-energy as follows

$$m^* = m_0 \left( 1 - \frac{\partial \text{Re}\Sigma(\omega)}{\omega} \bigg|_{\omega = E_p} \right).$$
(2.5)

<sup>1</sup>We use that  $E(\mathbf{k}=0) = E_p$ .



**Figure 2.1:** a) Comparison of the DMFT and DMRG (taken from Refs. [40, 43]) renormalized electron mass in the 1D system, at T = 0. (b) Comparison of the ground state energy from the DMFT and the global-local variational approach (taken from Ref. [43]) in the 1D system, at T = 0.

In the case of a tight-binding model on a hypercubic lattice in d dimensions, the band mass  $m_0$  can be calculated using

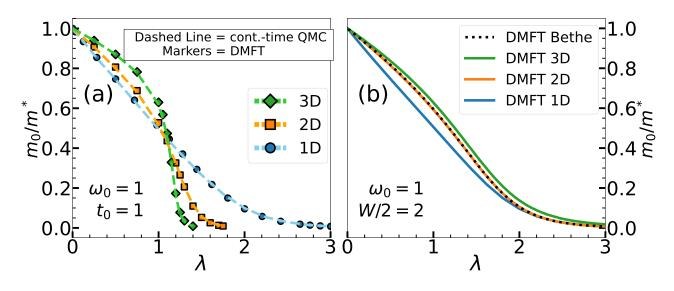
$$\varepsilon_{\mathbf{k}} = -2t_0 \sum_{i=1}^d \cos k_i \approx -2t_0 \sum_{i=1}^d (1 - \frac{k_i^2}{2}) = \text{const.} - t_0 \sum_i k_i^2 = \text{const.} - t_0 \mathbf{k}^2.$$
(2.6)

From here, it directly follows that  $m_0 = 1/(2t_0)$ , and this remains true irrespective of the number of dimensions.

Let us now examine some numerical results. We apply the DMFT algorithm from Fig. 1.2 to calculate the self-energy, and then use Eqs. (2.5) and (2.2) to calculate the quasiparticle properties. In Fig. 2.1(a) we show the DMFT results in 1D for the electron effective mass over a broad range of parameters, covering practically the whole parameter space in the  $(\gamma, \lambda)$  plane. We see that the mass renormalization is in striking agreement with the DMRG result [40, 43] which presents the best available result from the literature. Small discrepancies are visible only for stronger interaction with small  $\omega_0$ . A similar level of agreement can be seen in the comparison of the ground state (polaron) energy  $E_p$  in Fig. 2.1(b). Here, the results obtained with variational global-local method [43, 44] are taken as a reference. While the agreement in the weak coupling and in the atomic limit could be anticipated since the DMFT becomes exact in these limits, we find the quantitative agreement in the crossover regime between these two limits rather surprising, bearing in mind that the DMFT completely neglects nonlocal correlations.

We have also calculated the effective mass for two- and three-dimensional lattices (see Fig. 2.2(a)). We observe an excellent agreement with the continuous-time path-integral quantum Monte Carlo (QMC) calculation from Ref. [42], which has the reported numerical accuracy of 0.1% - 0.3%. This was now expected since the importance of nonlocal correlations decreases in higher dimensions.

It is interesting to note that none of this was not observed earlier. In the standard reference of Ciuchi *et al.* [56], the DMFT is applied only to the Bethe lattice, and this result was often used in comparison with other reliable results obtained on finite-dimensional lattices. Used in this way, it seems that the DMFT provides only a qualitative description of the Holstein model [23, 39, 43, 61, 71].



**Figure 2.2:** (a) Continuous-time QMC (taken from Ref. [42]) vs. DMFT mass renormalization in 1d, 2d and 3d, with  $\omega_0 = 1$ . (b) Comparison of the DMFT mass renormalization on different lattices. Here, the half-bandwidth W/2 is set to unity.

We illustrate this in Fig. 2.2(b), where we compare the renormalized mass results on a Bethe lattice, with the results obtained on a 1d, 2d, and 3d lattices.

**Remark 7.** The difference between the DMFT algorithm on a different lattices lies in the selfconsistency condition. In the 1D and 2D cases, these conditions are given by Eqs. (1.108) and (1.114), respectively. In the 3D case, we do not have a nice analytic solution, but Eq. (1.123) nevertheless gives a nice and stable result. A self-consistency condition for the Bethe lattice reads as

$$G_0(\omega) = \left(\omega - \frac{(W/2)^2}{4}G(\omega)\right)^{-1}.$$
(2.7)

It is rather surprising that there is a striking agreement between the effective mass for 2d and the Bethe lattice as shown in Fig. 2.2(b), even though the noninteracting densities of states are different. To make this analysis even more complete, we also provide comparisons between the 1D and 2D spectral functions with the spectral functions on a Bethe lattice; see Fig. 2.3. The Bethe lattice lacks a dispersion relation since it has no translational symmetry. Therefore in Fig. 2.3 we compare only the local spectral functions  $A(\omega) = -\frac{1}{\pi} \text{Im} G(\omega) = -\frac{1}{\pi} \text{Im} \frac{1}{N} \sum_{\mathbf{k}} G_{\mathbf{k}}(\omega)$  of the Bethe, and finite-dimensional lattices. For small couplings, the spectral functions resemble the noninteracting density of state and we find a large discrepancy, as shown in panels (a) and (b). However, as the interaction increases the spectral functions become more alike. The agreement between 2D and Bethe results is very good, even for moderate interactions. Although these findings are completely unexpected, we will not delve further into their analysis, as our main focus is establishing the quality of DMFT method for the prediction of single-particle properties within the Holstein model.

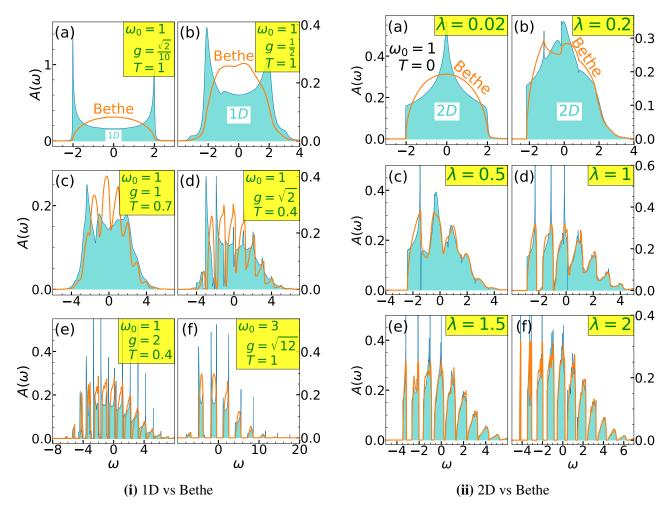


Figure 2.3: Comparison of DMFT local spectral functions on different lattices

# 2.2 Spectral Functions for Weak Electron-phonon Coupling

In the previous section, we demonstrated that the DMFT gives extremely accurate predictions of the quasiparticle properties. In doing so, we used a variety of different benchmarks from the literature. Since we now want to investigate the accuracy of DMFT spectral functions in the weak coupling limit, some benchmark methods are also needed here as well. One such promising candidate is the self-consistent Migdal approximation (SCMA).

### 2.2.1 Benchmark Method: Self-Consistent Migdal Approximation

In Sec. 2.2, we introduced the one-shot Migdal approximation. It is a perturbative method that takes into account only the lowest-order Feynman diagram in the self-energy; see Eq. (2.17). As such, it represents an exact solution of the Holstein polaron problem in the weak-coupling limit. However, in practice, it is accurate only for very small couplings g. As such, it is not a reliable benchmark for assessing the quality of the DMFT results in a somewhat broader range of parameter regimes.

Luckily, we can easily obtain a method that possesses a significantly wider range of applicability, by generalizing the Migdal approximation, such that the noninteracting fermion propagator in Eq. (2.17) is substituted with the full (interacting) propagator; see the top row of Fig. 2.4. This equation needs to be supplemented by the Dyson equation, which relates the full Green's function back to the self-energy  $\Sigma^{SCMA}$ . Hence, these equations need to be solved self-consistently. We note that some further insight about this method can be gained if we expand the full Green's function in terms of the noninteracting Green's function: As shown in the bottom row of Fig. 2.4, in addition to the Migdal diagram in

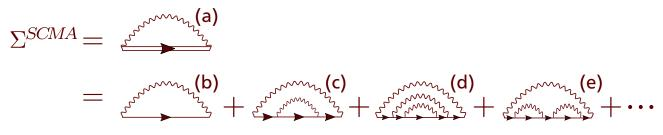


Figure 2.4: Feynman diagrams for the self-consistent Migdal approximation.

panel 2.4(b), SCMA consists of a series of non-crossing diagrams; see panels 2.4(c)–(e). However, despite the fact that this series is infinite, it fails to reproduce even some low-order diagrams; see Fig. 2.5. This is one of the shortcomings of this method.

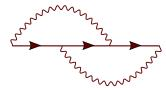


Figure 2.5: The lowest Feynman diagram missing in the SCMA.

Let us now derive the SCMA equations that are needed for the application of this method in practice. This derivation will be performed in the grand canonical ensemble. We will be concentrating on the calculation of the self-energy, since all single-particle properties are easily obtained from it. Using the Feynman rules (see Sec. 2.1.1), we see that the self-energy from Fig 2.4(a) can be written as:

$$\Sigma_{\mathbf{k}}(i\omega_n) = -\frac{g^2}{\beta N} \sum_{\mathbf{q},\nu_n} G_{\mathbf{k}-\mathbf{q}}(i\omega_n - i\nu_n) \frac{2\omega_0}{(i\nu_n)^2 - \omega_0^2},\tag{2.8}$$

where  $G_k(i\omega_n - i\nu_n)$  is the full electron propagator. The frequency dependence of this quantity can be expressed explicitly using the spectral representation

$$G_{\mathbf{k}}(i\omega_n - i\nu_n) = \int d\xi \frac{A_{\mathbf{k}}(\xi)}{(i\omega_n - i\nu_n - \xi)},$$
(2.9)

where  $A_k$  is the spectral function. Plugging this back into Eq. (2.8), we can perform the sum over Matsubara frequencies  $\nu_n$  using a well-known trick

$$\frac{1}{\beta} \sum_{\nu_n} F(i\nu_n) = -\int_C \frac{dz}{2\pi i} F(z)b(z),$$
(2.10)

where  $b(z) = 1/(e^{\beta z} - 1)$  is the Bose function and C is a counterclockwise contour around the poles and branch cuts of F(z). Integral over z is easy to solve using the residue theorem, giving

$$\Sigma_{\mathbf{k}}(i\omega_n) = \frac{g^2}{N} \sum_{\mathbf{q}} \int d\xi A_{\mathbf{k}-\mathbf{q}}(\xi) \left[ \frac{b(\omega_0) - b(i\omega_n - \xi)}{i\omega_n - \omega_0 - \xi} - \frac{b(-\omega_0) - b(i\omega_n - \xi)}{i\omega_n + \omega_0 - \xi} \right].$$
 (2.11)

This expression can be further simplified, using the properties of the Bose function  $b(i\omega_n - \xi) = -f(-\xi)$  and  $b(-\omega_0) = -1 - b(\omega_0)$ , where we introduced the Fermi function as  $f(z) = 1/(e^{\beta z} + 1)$ . Furthermore, one should notice that the subintegral function in Eq. (2.11) is actually vanishingly small, unless  $\xi$  is extremely large. This is a consequence of the fact that the spectral function  $A_{\mathbf{k}}(\xi)$  vanishes when we are very far away from  $\xi = \xi(\mathbf{k}) = \varepsilon(\mathbf{k}) - \tilde{\mu}$ , and in our case  $\tilde{\mu} \to -\infty$ . Hence, we can restrict the integration in Eq. (2.11) to a domain of very large  $\xi$ . In that case we can approximate  $f(\xi) \approx 0$  and  $f(-\xi) \approx 1$ . Combining all of these insights, we obtain

$$\Sigma_{\mathbf{k}}(i\omega_n) = \frac{g^2}{N} \sum_{\mathbf{q}} \int d\xi A_{\mathbf{k}-\mathbf{q}}(\xi) \left[ \frac{n_{\rm ph}+1}{i\omega_n-\omega_0-\xi} + \frac{n_{\rm ph}}{i\omega_n+\omega_0-\xi} \right],\tag{2.12}$$

where we introduced  $n_{\rm ph} = b(\omega_0)$ . Once again, using the spectral representation from Eq. (2.9), the above expression can be written as

$$\Sigma_{\mathbf{k}}(i\omega_n) = \frac{g^2(1+n_{\rm ph})}{N} \sum_{\mathbf{q}} G_{\mathbf{k}-\mathbf{q}}(i\omega_n-\omega_0) + \frac{g^2n_{\rm ph}}{N} \sum_{\mathbf{q}} G_{\mathbf{k}-\mathbf{q}}(i\omega_n+\omega_0).$$
(2.13)

The right-hand side can be cast into an even simpler form if we use the fact that the local Green's function  $G(\omega)$  can be written as  $G(\omega) = \frac{1}{N} \sum_{\mathbf{q}} G_{\mathbf{k}-\mathbf{q}}(\omega)$ . Furthermore, since this quantity is momentumindependent, we conclude that SCMA self-energy is also k-independent. Therefore, after performing the Wick rotation  $i\omega_n \to \omega + i0^+$  we finally obtain

$$\Sigma(\omega) = g^2 (1 + n_{\rm ph}) G(\omega - \omega_0) + g^2 n_{\rm ph} G(\omega + \omega_0).$$
(2.14)

The local Green's function on the right-hand is actually the same quantity that we already examined in Secs. 1.8.2, 1.8.3, and 1.8.4. Hence, depending on the lattice we are examining, Eqs. (1.108),(1.114), or (1.123), represent another relation between the Green's function and the self-energy. Each of these, in conjunction with Eq. (2.14), constitute a set of equations that are solved self-consistently. In practice, we start from the self-energy in the Migdal approximation and, depending on the lattice, use Eqs. (1.108),(1.114), or (1.123) to calculate the local Green's function. Then, Eq. (2.14) can be used to obtain the self-energy in the next interaction. This procedure is repeated over and over again, until the self-energy has converged.

#### 2.2.2 DMFT vs. SCMA in the Weak Coupling Limit

A comparison of the DMFT and SCMA spectral functions, for weak electron-phonon coupling, is shown in Fig. 2.6. We note that no artificial broadening was used in any of the plots. As we see, the results almost fully coincide. This proves that DMFT is in fact reliable in the weak-coupling regime.

# 2.3 Spectral Sum Rules

### **2.3.1** Introduction

In the Sec. 2.4 of Part I, we defined the spectral sume rules in Eq. (2.39). Here, we will be examining the first few sum rules within the DMFT and SCMA. This analysis is relevant when the parameters g, T are not too large. This is because the spectral functions, in this case, have a simple one or two peak structure, as we already saw in Fig. 2.6. Hence, our goal is to support and somewhat extend the conclusions of the previous chapter.

In the previous sections, we always had a benchmark method that assessed the quality of our results. Since the spectral sum rules in the Holstein model can be calculated exactly [57], we will use these as our benchmark.

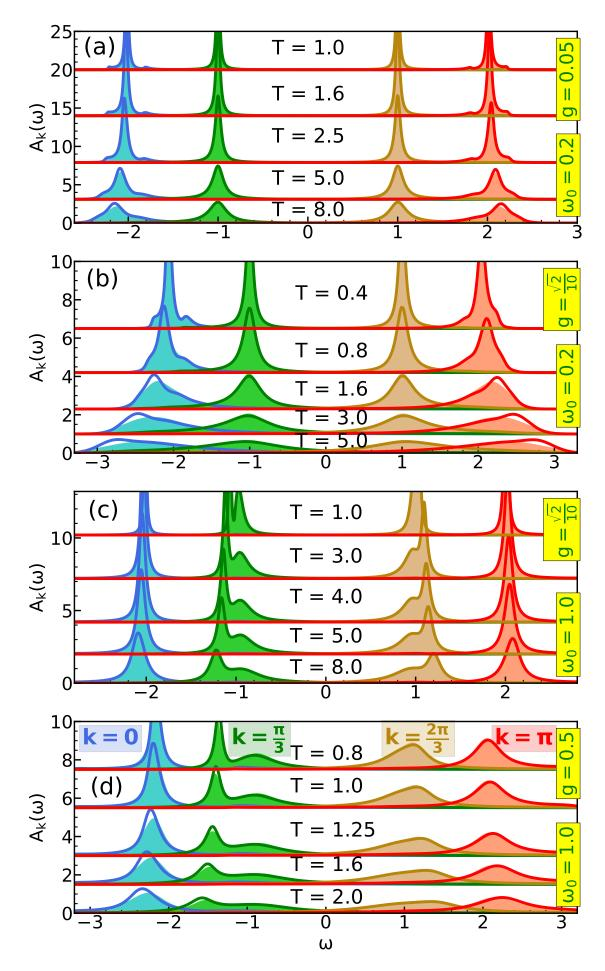


Figure 2.6: DMFT vs. SCMA spectral functions in the weak coupling regime.

### 2.3.2 Spectral Sum Rules: Exact Results

The spectral sum rules can be obtained using the expression we obtained in Eq. (2.42) of Part I. In Appendix F, we illustrate how this expression is evaluated. The results for  $0 \le n \le 8$  read as

$$\mathcal{M}_0(\mathbf{k}) = 1, \tag{2.15a}$$

$$\mathcal{M}_{1}(\mathbf{k}) = \varepsilon_{\mathbf{k}},$$

$$\mathcal{M}_{2}(\mathbf{k}) = (2n_{\rm ph} + 1)g^{2} + \varepsilon_{\mathbf{k}}^{2},$$
(2.15b)
(2.15c)

$$\mathcal{M}_{3}(\mathbf{k}) = 2(2n_{\rm ph} + 1)g^{2}\varepsilon_{\mathbf{k}} + g^{2}\omega_{0} + \varepsilon_{\mathbf{k}}^{3}, \qquad (2.15d)$$

$$\mathcal{M}_{4}(\mathbf{k}) = 3g^{4}(2n_{\rm ph}+1)^{2} + g^{2}(2n_{\rm ph}+1)\left(3\varepsilon_{\mathbf{k}}^{2} + 2t_{0}^{2} + \omega_{0}^{2}\right) + 2g^{2}\omega_{0}\varepsilon_{\mathbf{k}} + \varepsilon_{\mathbf{k}}^{4}, \qquad (2.15e)$$
$$\mathcal{M}_{5}(\mathbf{k}) = 7g^{4}(2n_{\rm ph}+1)^{2}\varepsilon_{\mathbf{k}} + g^{2}\left(3\omega_{0}\varepsilon_{\mathbf{k}}^{2} + 6t_{0}^{2}\omega_{0} + \omega_{0}^{3}\right)$$

$$\mathcal{M}_{5}(\mathbf{k}) = 7g^{4}(2n_{\rm ph} + 1)^{2}\varepsilon_{\mathbf{k}} + g^{2} \left(3\omega_{0}\varepsilon_{\mathbf{k}}^{2} + 6t_{0}^{2}\omega_{0} + \omega_{0}^{3}\right) + (2n_{\rm ph} + 1) \left(10g^{4}\omega_{0} + g^{2} \left(4t_{0}^{2}\varepsilon_{\mathbf{k}} + 2\omega_{0}^{2}\varepsilon_{\mathbf{k}} + 4\varepsilon_{\mathbf{k}}^{3}\right)\right) + \varepsilon_{\mathbf{k}}^{5}, \qquad (2.15f)$$
$$\mathcal{M}_{6}(\mathbf{k}) = \varepsilon_{\mathbf{k}}^{6} + 15g^{6}(2n_{\rm ph} + 1)^{3} + g^{4}(2n_{\rm ph} + 1)^{2} \left(12\varepsilon_{\mathbf{k}}^{2} + 18t_{0}^{2} + 15\omega_{0}^{2}\right)$$

$$\begin{split} \mathcal{M}_{6}(\mathbf{x}) &= \mathcal{O}_{\mathbf{k}}^{2} + 2\mathcal{O}_{2}^{2} \left( 2t_{0}^{2}\omega_{0}\varepsilon_{\mathbf{k}} + 4\omega_{0}\varepsilon_{\mathbf{k}}^{3} + 2\omega_{0}^{3}\varepsilon_{\mathbf{k}} \right) \\ &+ 10g^{4}\omega_{0}^{2} + g^{2} \left( 12t_{0}^{2}\omega_{0}\varepsilon_{\mathbf{k}} + 4\omega_{0}\varepsilon_{\mathbf{k}}^{3} + 2\omega_{0}^{2}\varepsilon_{\mathbf{k}} \right) \\ &+ \left( 2n_{\mathrm{ph}} + 1 \right) \left( 22g^{4}\omega_{0}\varepsilon_{\mathbf{k}} + g^{2} \left( 6t_{0}^{2}\varepsilon_{\mathbf{k}}^{2} + 3\omega_{0}^{2}\varepsilon_{\mathbf{k}}^{2} + 5\varepsilon_{\mathbf{k}}^{4} + 12t_{0}^{2}\omega_{0}^{2} + 6t_{0}^{4} + \omega_{0}^{4} \right) \right), \quad (2.15g) \\ \mathcal{M}_{7}(\mathbf{k}) &= 36g^{6}(2n_{\mathrm{ph}} + 1)^{3}\varepsilon_{\mathbf{k}} + 21g^{4}\omega_{0}^{2}\varepsilon_{\mathbf{k}} \\ &+ g^{2} \left( 18t_{0}^{2}\omega_{0}\varepsilon_{\mathbf{k}}^{2} + 3\omega_{0}^{3}\varepsilon_{\mathbf{k}}^{2} + 5\omega_{0}\varepsilon_{\mathbf{k}}^{4} + 20t_{0}^{2}\omega_{0}^{3} + 30t_{0}^{4}\omega_{0} + \omega_{0}^{5} \right) \\ &+ \left( 2n_{\mathrm{ph}} + 1 \right)^{2} \left( 105g^{6}\omega_{0} + g^{4} \left( 41t_{0}^{2}\varepsilon_{\mathbf{k}} + 32\omega_{0}^{2}\varepsilon_{\mathbf{k}} + 18\varepsilon_{\mathbf{k}}^{3} \right) \right) \\ &+ \left( 2n_{\mathrm{ph}} + 1 \right)g^{4} \left( 36\omega_{0}\varepsilon_{\mathbf{k}}^{2} + 108t_{0}^{2}\omega_{0} + 56\omega_{0}^{3} \right) \\ &+ \left( 2n_{\mathrm{ph}} + 1 \right)g^{2} \left( 2\varepsilon_{\mathbf{k}} \left( 12t_{0}^{2}\omega_{0}^{2} + 6t_{0}^{4} + \omega_{0}^{4} \right) + 8t_{0}^{2}\varepsilon_{\mathbf{k}}^{3} + 4\omega_{0}^{2}\varepsilon_{\mathbf{k}}^{3} + 6\varepsilon_{\mathbf{k}}^{5} \right) + \varepsilon_{\mathbf{k}}^{7}, \quad (2.15h) \\ \mathcal{M}_{8}(\mathbf{k}) &= 105g^{8}(2n_{\mathrm{ph}} + 1)^{4} + g^{6}(2n_{\mathrm{ph}} + 1)^{3} \left( 64\varepsilon_{\mathbf{k}}^{2} + 160t_{0}^{2} + 210\omega_{0}^{2} \right) \\ &+ g^{2} \left( 24t_{0}^{2}\omega_{0}\varepsilon_{\mathbf{k}}^{3} + 40t_{0}^{2}\omega_{0}^{3}\varepsilon_{\mathbf{k}} + 60t_{0}^{4}\omega_{0}\varepsilon_{\mathbf{k}} + 6\omega_{0}\varepsilon_{\mathbf{k}}^{5} + 4\omega_{0}^{3}\varepsilon_{\mathbf{k}}^{3} + 2\omega_{0}^{5}\varepsilon_{\mathbf{k}} \right) \\ &+ \left( 2n_{\mathrm{ph}} + 1 \right)^{2} \left( 236g^{6}\omega_{0}\varepsilon_{\mathbf{k}} + g^{4} \left( 68t_{0}^{2}\varepsilon_{\mathbf{k}}^{2} + 51\omega_{0}^{2}\varepsilon_{\mathbf{k}}^{2} + 25\varepsilon_{\mathbf{k}}^{4} + 258t_{0}^{2}\omega_{0}^{2} + 94t_{0}^{4} + 63\omega_{0}^{4} \right) \right) \\ &+ 280(2n_{\mathrm{ph}} + 1)g^{6}\omega_{0}^{2} + (2n_{\mathrm{ph}} + 1)g^{4} \left( 240t_{0}^{2}\omega_{0}\varepsilon_{\mathbf{k}} + 52\omega_{0}\varepsilon_{\mathbf{k}}^{3} + 116\omega_{0}^{3}\varepsilon_{\mathbf{k}} \right) \\ &+ 3(2n_{\mathrm{ph}} + 1)g^{2}\varepsilon_{\mathbf{k}}^{2} \left( 12t_{0}^{2}\omega_{0}^{2} + 6t_{0}^{4} + \omega_{0}^{4} \right) \\ &+ \left( 2n_{\mathrm{ph}} + 1 \right)g^{2} \left( 10t_{0}^{2}\varepsilon_{\mathbf{k}}^{4} + 5\omega_{0}^{2}\varepsilon_{\mathbf{k}}^{4} + 7\varepsilon_{\mathbf{k}}^{6} + 90t_{0}^{4}\omega_{0}^{2} + 30t_{0}^{2}\omega_{0}^{4} + 20t_{0}^{6} + \omega_{0}^{6} \right) + \varepsilon_{\mathbf{k}}^{8}. \quad (2.15i)$$

We note that the results for  $0 \le n \le 4$  originally appeared in Ref. [57], n = 5 result was calculated in Ref. [62], while the results for n = 6, 7, 8 are presented here for the first time.

#### **2.3.3** Spectral Sum Rules: SCMA Predictions

Berciu and collaborators [53, 72] introduced a nice method for determining how many sum rules a method we are examining satisfies, if we know its diagrammatic expansion (see Fig. 2.4) and the lowest order diagram that is missing from that expansion (see Fig. 2.5). We now briefly review that method, in the case of SCMA. Let

$$\widetilde{\mathcal{M}}_n(\mathbf{k}) \equiv \int d\omega \; \omega^n \; G_k(\omega). \tag{2.16}$$

Now, the spectral sum rules can be written as

$$\mathcal{M}_n(\mathbf{k}) = \int d\omega \,\,\omega^n \,\, A_k(\omega) = -\frac{1}{\pi} \mathrm{Im} \widetilde{\mathcal{M}}_n(\mathbf{k}). \tag{2.17}$$

We note that the real part of the  $\widetilde{\mathcal{M}}_n$  can even be infinite or undefined, since it is only the imaginary part that we are interested in. The Green's functon from Eq. (2.16) can now be rewritten in terms of

the self-energy, using the Dyson equation  $^2$ 

$$G_{k}(\omega) = \frac{1}{G_{0}^{-1}(\omega) - \Sigma_{k}(\omega)} = G_{0}(\omega) \left[ 1 + G_{0}(\omega)\Sigma_{k}(\omega) + (G_{0}(\omega)\Sigma_{k}(\omega))^{2} + \dots \right],$$
(2.18)

while the self-energy itself can be expanded in the series with respect to the electron-phonon coupling strength g

$$\Sigma_k(\omega) = g^2 \Sigma^{(2)}(\omega) + g^4 \Sigma^{(4)}(\omega) + \dots$$
 (2.19)

where  $\Sigma^{(n)}(\omega)$  denotes the SCMA self-energy terms which have exactly *n* vertecies. Plugging all of this back into (2.16), we get:

$$\widetilde{\mathcal{M}}_{n} = \underbrace{\int d\omega \ \omega^{n} \ G_{0}(\omega)}_{I} + \underbrace{g^{2} \int d\omega \ \omega^{n} \ G_{0}(\omega)^{2} \Sigma^{(2)}(\omega)}_{II} + \underbrace{g^{4} \int d\omega \ \omega^{n} \ G_{0}(\omega)^{2} \Sigma^{(4)}(\omega)}_{III} + \underbrace{g^{4} \int d\omega \ \omega^{n} \ G_{0}(\omega)^{3} (\Sigma^{(2)}(\omega))^{2} + \dots}_{IV}$$
(2.20)

Let us now see how much does each of these terms contribute to the spectral sum rules. Before we do that, we first need to notice that each of these terms has an integrand which is completely analytic in the upper-half complex  $\omega$  plane. Hence, if the integrand is decaying faster than  $\frac{1}{\omega}$ , for  $\omega \to \pm \infty$ , we can close the complex contour from the upper half side<sup>3</sup>. Since there are no complex poles in the upper-half plane, the integral is vanishing. Hence, we conclude that if the integrand is decaying faster than  $\frac{1}{\omega}$  for  $\omega \to \pm \infty$ , the corresponding term does not contribute to the spectral sum rule. Our task is thus reduced to finding the asymptotic expansion for each of the subintegral functions in Eq. (2.20).

In order to do this, we first note that  $G_0(\omega) \propto \frac{1}{\omega}$ , for  $\omega \to \pm \infty$ . Hence, the integrand in I behaves as  $\propto \omega^{n-1}$ , and this term contributes to spectral sum rules for arbitrary n. Before we analyze the second term, we first note that  $g^2 \Sigma^{(2)}(\omega)$  corresponds to the diagram shown in Fig. 2.4(a). This term has a single electron propagator, and hence contributes as  $\Sigma^{(2)}(\omega) \propto \frac{1}{\omega}$ , for  $\omega \to \pm \infty$ . The whole subintegral term II thus behaves as  $\propto \omega^{n-3}$ . We conclude that II contributes only for  $n \ge 2$ . Similarly, we see that  $\Sigma^{(4)}(\omega) \propto \frac{1}{\omega^3}$ , and hence both subintegral terms in III and IV behave as  $\omega^{n-5}$ . These terms contribute for  $n \ge 4$ . However, SCMA does not faithfully reporduce all diagrams of fourth order. The one in Fig. 2.5 is missing. Hence, SCMA correctly predicts the spectral sum rules for n = 0, 1, 2, 3.

### 2.3.4 Spectral Sum Rules: DMFT Predictions

Within the DMFT, the spectral sum rules are calculated numerically. Results, over a large number of parameter regimes, are presented in Tables F.1–F.17, in Appendix F. We see a striking agreement with the exact results for all the sum rules that we calculated ( $0 \le n \le 8$ ). This confirms our earlier findings that the DMFT is in fact reliable in the weak coupling limit.

# 2.4 Atomic Limit

The atomic limit is defined as a parameter regime where the hopping is vanishing t0 = 0. In this case, the Holstein problem admits an exact analytic solution; see Sec. 2.3 in Part I. In fact, the DMFT should

<sup>&</sup>lt;sup>2</sup>This is justified as we know that the spetral sum rules have the same, polynomial expression, irrespective of the coupling strength. Hence, if we derive the spectral sum rules for weak coupling, where this expansion is valid, we know that the sum rules continue to be valid eve for other regimes.

<sup>&</sup>lt;sup>3</sup>We could also close the contour from the lower-half side as well, but the upper half-side turns out to be much more convenient. This is allowed since the length of the contour grows linearly  $2\pi R$  and there is no exponential term

also predict the exact solution. This can be seen as follows: in Chapter 1, we gave a detailed derivation of the DMFT equations and proved that they predict an exact result in the limit of infinite coordination number  $Z \to \infty$ . However, in the atomic limit, the sites are decoupled. This means that the result is independent of Z, enabling us to formally take the limit  $Z \to \infty$ . Since DMFT is exact in the  $Z \to \infty$  limit, it follows that it also has to be exact in the atomic limit as well.

Here, we supplement this analysis by numerically investigating the DMFT solution close to the atomic limit. In addition, we will be discussing the predictions of the SCMA at the atomic limit.

### **2.4.1** Atomic Limit at T = 0: DMFT Predictions

In the T = 0 case, the exact Green's function in the atomic limit was already presented in Part I; see Eq. (2.38a). The corresponding spectral function is given by a series of delta peaks

$$A(\omega) = \sum_{n=0}^{\infty} \frac{\alpha^{2n} e^{-\alpha^2}}{n!} \delta\left(\omega - n\omega_0 - E_p\right), \qquad (2.21)$$

where  $E_p$  is given by Eq. (2.37). We now want to compare this with the DMFT predictions close to the atomic limit ( $t_0 = 0.05$  and  $t = 10^{-5}$ ), in the regime  $\omega_0 = g = 1$ . Since Eq. (2.21) is given by a sum of Dirac delta functions, plotting this would require introducing some kind of artificial broadening. Instead, the comparison between DMFT and the exact result can be made using the momentum-averaged integrated spectral weights

$$I(\omega) = \frac{1}{N} \sum_{k} I_k(\omega), \qquad (2.22a)$$

$$I_k(\omega) = \int_{-\infty}^{\omega} A_k(\nu) d\nu.$$
 (2.22b)

The exact result for this quantity is a direct consequence of Eq. (2.21), and is given by

$$I^{\text{exact}}(\omega) = \sum_{n=0}^{\infty} \frac{\alpha^{2n} e^{-\alpha^2}}{n!} \theta \left(\omega - n\omega_0 - E_p\right), \qquad (2.23)$$

where  $\theta$  is the Heaviside step function. However, calculating  $I(\omega)$  within DMFT is not completely straightforward. This is because DMFT, at T = 0 predicts that the polaron peak is a true Dirac delta function. In addition, there can be additional delta peaks in the DMFT solution. These delta peaks, without the use of artificial broadening, cannot be represented on a finite frequency grid, which is how  $A_k(\nu)$  is stored on a computer. Hence, the information about the delta peaks will be missing if, *in our numerical implementation*, we simply calculate the spectral function as<sup>4</sup>  $A_k = -\frac{1}{\pi} \text{Im} G_k(\omega)$ . Therefore, a straightforward numerical integration of Eq. (2.22b) would sometimes seemingly lead to the conclusion that the spectral sum rule  $I_k(\infty) = 1$  is violated. This problem needs to be solved if we want to reliably calculate the expressions in Eq. (2.22).

Let us now present a numerical scheme that overcomes these issues. This is achieved by calculating  $I_k(\omega)$  directly from the self-energy<sup>5</sup>  $\Sigma(\omega)$ . Let us suppose that the self-energy data { $\Sigma_0, \Sigma_1...\Sigma_{N-1}$ } are known on a dense grid { $\omega_0, \omega_1...\omega_{N-1}$ }, such that  $\Delta \omega_q = \omega_{q+1} - \omega_q$  is small enough. The integrated spectral weight can then be rewritten as

$$I_k(\omega_l) = -\frac{1}{\pi} \operatorname{Im} \int_{-\infty}^{\omega_l} \frac{d\nu}{\nu - \Sigma(\nu) - \varepsilon_k}$$

<sup>&</sup>lt;sup>4</sup>Of course, if we could perform the calculation analytically, delta peaks would be present.

<sup>&</sup>lt;sup>5</sup>The self-energy keeps the information about the location of the delta peaks; see the text below Eq. (2.24).

$$\approx -\frac{1}{\pi} \operatorname{Im} \sum_{q=0}^{l-1} \int_{\omega_q}^{\omega_{q+1}} \frac{d\nu}{\nu - \Sigma(\nu) - \varepsilon_k}.$$
(2.24)

At each interval  $[\omega_k, \omega_{k+1}]$  the self-energy is known only at the endpoints. The linear interpolation of the subintegral function at each interval  $[\omega_q, \omega_{q+1}]$  would correspond to trapezoid integration, which cannot take into account the already mentioned delta peaks. The delta peaks occur whenever our subintegral function is (infinitely) close to the singularity, i.e. when  $\text{Im}\Sigma(\nu) \to 0^-$  and  $\nu - \text{Re}\Sigma(\nu) - \varepsilon_k \approx 0$ . Hence, these will be accounted for if we use the linear interpolation of the denominator itself instead of the whole subintegral function.

$$I_k(\omega_l) \approx -\frac{1}{\pi} \operatorname{Im} \sum_{q=0}^{l-1} \int_{\omega_q}^{\omega_{q+1}} \frac{d\nu}{\nu - \varepsilon_k - \left[\Sigma_q + \Sigma_q'(\nu - \omega_q)\right]},$$
(2.25)

where  $\Sigma'_q = (\Sigma_{q+1} - \Sigma_q)/(\omega_{q+1} - \omega_q)$ . This can now be evaluated analytically<sup>6</sup>

$$I_k(\omega_l) = -\frac{1}{\pi} \operatorname{Im} \sum_{q=0}^{l-1} \frac{1}{1 - \Sigma_q'} \ln \left[ \frac{\omega_{q+1} - \varepsilon_k - \Sigma_{q+1}}{\omega_q - \varepsilon_k - \Sigma_q} \right].$$
(2.26)

Equation (2.26) is the solution to our problem, as it, by construction, correctly takes into account both the contribution of the Dirac delta peaks and the contribution of the rest of the spectral function.

**Remark 8.** It is easy to see that the contribution of the term, which corresponds to the interval  $(\omega_q, \omega_{q+1})$ , to Eq. (2.26) is equal to

$$\frac{1}{1 - \frac{\Sigma_{q+1} - \Sigma_q}{\omega_{q+1} - \omega_q}} \approx \frac{1}{1 - \partial_\omega \Sigma},\tag{2.27}$$

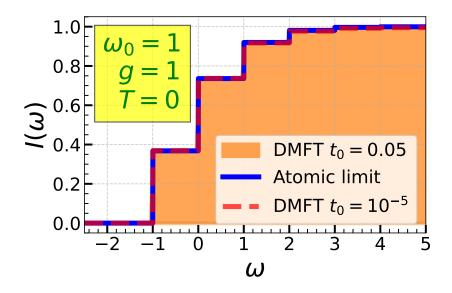
if the interval contains a delta peak, whereas it is

$$-\frac{1}{\pi} \operatorname{Im}\left[\frac{1}{1-\Sigma_{q}^{\prime}}\ln\left(1+\Delta\omega_{q}\frac{1-\Sigma_{q}^{\prime}}{\omega_{q}-\varepsilon-\Sigma_{q}}\right)\right] \approx -\Delta\omega_{q}\frac{1}{\pi} \operatorname{Im}\left[\frac{1}{\omega_{q}-\varepsilon_{k}-\Sigma_{q}}\right]$$
(2.28)

otherwise. If we analytically took into account the contribution of the delta peak, it would coincide with Eq. (2.27), while Eq. (2.28) is exactly the term we would get using the standard Riemann sum in Eq. (2.22b). Having in mind that the Riemann sum approach is completely justified in the absence of delta peaks, we now explicitly see that the integration scheme presented in Eq. (2.26) is perfectly well-suited for the calculation of the integrated spectral weight.

Using the numerical scheme we just presented (see Eq. (2.26)), we can finally calculate the integrated spectral weight within the DMFT, and compare it to the exact analytical result from Eq. (2.23). The results are shown in Fig. 2.7, where we observe a remarkable agreement. We see that  $I(\omega)$  features jumps at frequencies where  $A(\omega)$  has peaks and the height of those jumps is equal to the weight of the peaks. Nonzero hopping in the DMFT solution introduces small momentum dependence of  $I_k(\omega)$ , which is why Fig. 2.7 shows the result averaged over all momenta. A more detailed comparison is presented in Table 2.1. It shows the numerical values of the DMFT  $I(\omega)$  at the positions of delta peaks (for a given k and averaged over many k) in comparison with the analytical  $t_0 = 0$  result from Eq. (2.38a). These delta peaks, positioned at  $n\omega_0 + E_p$ , have the weights equal to  $\alpha^{2n}e^{-\alpha^2}/n!$  for  $n = 0, 1 \dots$  As expected, the DMFT is fully capable of reproducing the results at the atomic limit.

<sup>&</sup>lt;sup>6</sup>For the calculation of this integral it is useful to exploit  $\ln x - \ln y = \ln(x/y)$ , which does not hold in general, but it can be used in our case since  $\text{Im}\Sigma_q < 0$  (for every q).



**Figure 2.7:** DMFT integrated spectral weight for  $t_0 = 0.05$  (shaded) and  $t_0 = 10^{-5}$  (red dashed line) averaged over all momenta,  $I(\omega) = \frac{1}{N} \sum_k \int_{-\infty}^{\omega} A_k(\nu) d\nu$ , in comparison to the exact  $t_0 = 0$  result (blue solid line).

**Table 2.1:** Integrated spectral weight  $I(\omega)$  for different momenta and hopping parameters at T = 0 and  $\omega_0 = g = 1$ . The exact atomic limit corresponds to  $t_0 = 0.00$ , and the corresponding results are depicted as shaded cells. For  $t_0 = 10^{-5}$  the DMFT solution has no k-dependence within the specified accuracy, which is why the corresponding k-values are denoted as 'all'. We denote the k-values to be 'av.' if the answer is averaged over all momenta.

k	$\omega$ $t_0$	-2	-1	0	1	2	3
	0.00	0.00	0.37	0.74	0.92	0.98	1.0
all	$10^{-5}$	0.00	0.37	0.74	0.92	0.98	1.0
av.	0.05	0.00	0.37	0.73	0.92	0.98	1.0
0	0.05	0.00	0.40	0.76	0.94	0.99	1.0
$\pi/2$	0.05	0.00	0.37	0.74	0.92	0.98	1.0
$\pi$	0.05	0.00	0.33	0.71	0.91	0.98	0.99

### **2.4.2** Atomic Limit at $T \neq 0$ : DMFT Predictions

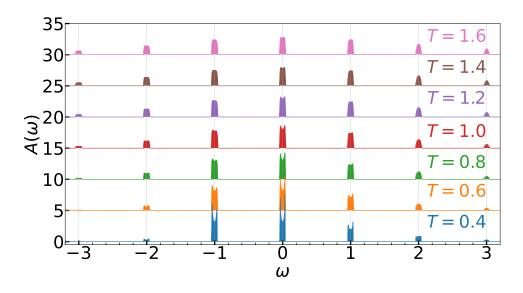
Let us now consider the  $T \neq 0$  case. At the atomic limit, Eq. (2.38b) implies that the spectral function is given by

$$A(\omega) = \sum_{n=-\infty}^{\infty} I_n \left( 2\alpha^2 \sqrt{n_{\rm ph}(n_{\rm ph}+1)} \right) e^{-(2n_{\rm ph}+1)\alpha^2 + n\frac{\omega_0}{2T}} \delta\left(\omega - n\omega_0 - E_p\right),$$
(2.29)

while the corresponding integrated spectral weight reads as

$$I(\omega) = \sum_{n=-\infty}^{\infty} I_n \left( 2\alpha^2 \sqrt{n_{\rm ph}(n_{\rm ph}+1)} \right) e^{-(2n_{\rm ph}+1)\alpha^2 + n\frac{\omega_0}{2T}} \theta \left( \omega - n\omega_0 - E_p \right).$$
(2.30)

The peaks are located at  $n\omega_0 + \epsilon_p$ , where n can now be both positive and negative integer.



**Figure 2.8:** DMFT spectral functions  $A(\omega) = \frac{1}{N} \sum_{k} A_k(\omega)$  for  $\omega_0 = 1, g = 1, t_0 = 0.05$ .

**Table 2.2:** Spectral weights of individual peaks located at  $\omega = n\omega_0 + E_p$  for n = -2, -1, 0, 1, 2, 3. The DMFT spectra, obtained for  $t_0 = 0.05$ , are averaged over k. The atomic limit values ( $t_0 = 0.00$ ) are obtained from the analytical formula and are depicted as shaded cells. Here  $\omega_0 = 1$ , g = 1.

Т	$\begin{bmatrix} \omega \\ t_0 \end{bmatrix}$	-2	-1	0	1	2	3
0.4	0.00	0.03	0.34	0.35	0.19	0.07	0.02
0.4	0.05	0.03	0.34	0.34	0.18	0.07	0.02
0.6	0.00	0.06	0.30	0.33	0.19	0.08	0.02
0.6	0.05	0.06	0.30	0.33	0.19	0.08	0.02
0.8	0.00	0.09	0.27	0.30	0.19	0.09	0.03
0.8	0.05	0.09	0.27	0.30	0.19	0.09	0.03
1.0	0.00	0.10	0.25	0.28	0.19	0.09	0.04
1.0	0.05	0.10	0.25	0.28	0.19	0.10	0.04
1.2	0.00	0.11	0.23	0.26	0.19	0.10	0.04
1.2	0.05	0.11	0.23	0.26	0.19	0.10	0.04
1.4	0.00	0.12	0.21	0.24	0.19	0.11	0.05
1.4	0.05	0.12	0.21	0.24	0.19	0.11	0.05

Let us now compare these exact results for various temperatures with the DMFT predictions, in the parameter regime  $\omega_0 = g = 1$ . The DMFT spectra, averaged over k, are shown in Fig. 2.8. Even though no artificial broadening was used, these peaks have nonzero width, as a consequence of the nonzero hoping parameter ( $t_0 = 0.05$ ). We note that the peaks themselves, at low temperature, do not have the Lorentzian shape. Instead, they are characteristically fork-shaped, which is the consequence of the 1D density of states (see Fig. 2.3i(a)). This property is only noticeable at small temperatures because the larger temperatures tend to smear it out. The weight of the peaks are very close to the analytical result  $I_n(2\alpha^2\sqrt{n_{\rm ph}(n_{\rm ph}+1)})e^{-(2n_{\rm ph}+1)\alpha^2+n\frac{\omega_0}{2T}}$ , as seen from Table 2.2. This confirms the ability of the DMFT to correctly reproduce the results at the atomic limit.

### **2.4.3** Atomic Limit at T = 0: SCMA Predictions

Here, we present a formal proof that SCMA does not predict correct results at the atomic limit. We restrict our derivation to the T = 0 case. In the atomic limit ( $t_0 = 0$ ) at T = 0, it holds that  $n_{\rm ph} \rightarrow 0$ . Hence, the SCMA Equation 2.14 reduces to

$$\Sigma(\omega) = g^2 G(\omega - \omega_0). \tag{2.31}$$

In addition, since the SCMA self-energy is k-indepedent, and the noninteracting dispersion vanishes in the atomic limit  $\varepsilon_l = -2t_0 \cos k \rightarrow 0$ , we see that in this limit the Green's function also loses its k dependence. Hence, the local Green's function from Eq. (2.31) can be written as

$$G(\omega) = \frac{1}{\omega - \Sigma(\omega)}.$$
(2.32)

Combining Eqs. (2.31) and (2.32), we obtain

$$\Sigma(\omega) = g^2 G(\omega - \omega_0) = \frac{g^2}{\omega - \omega_0 - \Sigma(\omega - \omega_0)} = \frac{g^2}{\omega - \omega_0 - \frac{g^2}{\omega - 2\omega_0 - \Sigma(\omega - 2\omega_0)}}$$
$$= \dots = \frac{g^2}{\omega - \omega_0 - \frac{g^2}{\omega - 2\omega_0 - \frac{g^2}{\omega - 3\omega_0 - \frac{g^2}{\omega}}}}{\cdots}.$$
(2.33)

However, this does not coincide with the exact solution which is given by Eq. (1.155), where we should substitute  $G(\omega) \rightarrow \omega^{-1}$ , as explained in remark 6. Therefore, SCMA cannot be exact in the atomic limit. Some numerical results of the SCMA in this limit will be given in the next section, and also in Sec. 3.4.4.

# 2.5 Spectral Function at Intermediate and Strong Electron-Phonon Coupling

#### **2.5.1** Benchmark Method: Hierarchical Equations of Motion

The hierarchical equations of motion (HEOM) method is a numerically exact technique that has recently gained popularity in the chemical physics community [73–76]. It has been used to explore the dynamics of an electron (or exciton) which is linearly coupled to a Gaussian bosonic bath. One of the advantages of this method is that the correlation functions are calculated directly on the real-time (real-frequency) axis [77], avoiding the numerically ill-defined analytical continuation. However, the existence of numerical instabilities stemming from the discreteness of phonon bath on a finite lattice, explain why its application for the study of the Holstein model [78–82] were not more widespread in the past. Recently, these limitations were overcome using the momentum-space HEOM method, which was developed by Janković in Ref. [83]. He was the one who generated all the HEOM results, that we will be using as a benchmark, in this thesis.

Let us now give a brief overview of this method. Within HEOM, the central quantity that is calculated is the time-dependent greater Green's function, which is defined as  $G^>(k,t) = -i\langle c_k(t)c_k^{\dagger}\rangle_{0,T}$ . It turns out that we can represent it as a root  $G^>(k,t) = G_0^{>,0}(k,t)$  of an infinite hierarchy of the so-called auxiliary Green's functions (AGFs)  $G_n^{(>,n)}(k-k_n,t)$ . Here,  $n \ge 0$  is the number of the electron-phonon interaction events starting from the free-electron state of momentum k, while n is a vector of nonnegative integers that fully describes each event (the phonon momentum and whether it is absorbed or emitted). The net momentum exchange between the electron and the phonons after n events is denoted by  $k_n$ . The AGFs are mutually dependent: the equation of motion for the AGFs at depth n includes also the terms with AGFs at depths  $n \pm 1$ , with factors that are proportional to the electron-phonon coupling constant and to the phonon absorption/emission factors  $\frac{1}{2} [\coth(\omega_0/(2T)) \pm 1]$ . As a result, an infinite hierarchy of the equations for the AGFs is constructed. In practice, the hierarchy is truncated at a certain maximum depth D, so that all AGFs with n > D are set to zero, after which the obtained set of differential equations is solved numerically.

Since the exact solution would theoretically correspond to  $D \to \infty$ , it is always necessary to check that the chosen D (which for numerical reasons has to be finite) was large enough so that the results have fully converged. In addition, HEOM method can only be applied to a system with a finite number of lattice sites N. Thus, if we want to describe the system in a thermodynamic limit (i.e.,  $N \to \infty$ ), we also need to keep increasing N until the convergence of the results, with respect to this parameter, is reached as well. However, we note that in practice N and D cannot be too large, due to computer memory issues. In addition, HEOM is computationally expensive. This is the price one has to pay for the results of such high quality that this method produces. The concrete values of N and D which one needs to take vary depending on the regime. For example, there is not much electron-phonon scattering in the weak coupling limit, which is why this regime requires large N and small D. In contrast, smaller N would be sufficient in the strong coupling limit, but the depth D should be much larger. In the case of intermediate electron-phonon coupling, which is the most relevant for us, Ref. [83] showed that even relatively small N (between 5 and 10) are representative of the thermodynamic limit.

### 2.5.2 **Results at Finite Temperature**

Typical results for the k = 0 and  $k = \pi$  spectral functions are shown in Fig. 2.9, while additional results for other momenta and other parameters are shown in Figs. 2.10 and 2.11. We note that the convergence of the HEOM results with respect to N and D was always checked. Table 2.3 displays the values of these parameters, that are deemed sufficiently large for the results to be considered converged.

The agreement between DMFT and HEOM spectral functions is excellent for  $\omega_0 = g = 1$ ; see panels Fig. 2.9(a)–2.9(b), where we note that the DMFT solution is a bit smoother than HEOM, due to the finite-size effects of the HEOM solution. Moreover, in this regime, even the SCMA method provides decent results: the weight of the SCMA quasiparticle (QP) peak is nearly equal to the DMFT/HEOM QP weight, and the overall agreement of spectral functions is rather good. This is not the case for stronger electron-phonon coupling (see panels 2.9(c)–2.9(h)) where the SCMA poorly approximates the true spectrum. In particular, we now see the numerical predictions of the SCMA near the atomic limit<sup>7</sup> (see panels 2.9(e)–2.9(h)), complementing the results of Sec. (2.4.3). As we see, it gives completely incorrect predictions, in contrast to the DMFT which provides very reliable results.

However, the regime for  $g = \sqrt{2}$  seems to pose some problems to the DMFT; see panels 2.9(c)–2.9(d). We observe that for  $g = \sqrt{2}$  and  $k = \pi$  (see panel 2.9(d)) the DMFT and HEOM satellite peaks are somewhat shifted with respect to one another. This is the most challenging regime for the DMFT, representing a crossover ( $\lambda = 1$ ) between the small and large polaron. Nevertheless, the agreement remains very good near the quasiparticle peak for k = 0 (see panel 2.9(c)), which will be the most important for transport in weakly doped systems.

Up to now, we have analyzed the DMFT solution for weak couplings (Sec. 2.2), for intermediate couplings (Figs. 2.9(a)–2.9(d)), and near the atomic limit (Figs. 2.9(e)–2.9(h) and Sec. 2.4). To complete this analysis, let us now turn to the results at the strong coupling regime. The case when g = 2 should be a good representative of this regime. This can be concluded from Fig. 2.2, which shows that in this case, there is a strong renormalization of electron mass  $m^*/m_0 \approx 10$ . Unfortunately, the HEOM benchmark cannot easily converge in this regime with respect to maximum depth D, due to computer memory issues. In order to find an adequate benchmark, capable of providing reliable results for this regime, we first analyze the DMFT results, applied on a finite system with N sites (see

<sup>&</sup>lt;sup>7</sup>Since we measure  $\omega_0$  and g in term of  $t_0$ , the atomic limit corresponds to the regime of large  $\omega_0$  and g.

Chapter 1 and remark 4 therein). The results are shown in Fig. 2.12. In the regime g = 2,  $\omega_0 = 1$ , we see that there is very little difference between the results for N = 4, N = 6, and the thermodynamic limit. Therefore, in this case, a lattice as small as N = 4 can be considered sufficiently large to be representative of the thermodynamic limit. This insight opens a pathway for the introduction of the exact diagonalization (ED) method as a benchmark in this regime. This is because the ED method would require too much computer memory to apply it in the case of a lattice with N > 4. Nevertheless, as we have now demonstrated, N = 4 is sufficient in this case. We note that all the ED results were implemented by Nenad Vukmirović [62], and we just use them as a benchmark.

**Remark 9.** Within the ED method, the spectral functions are calculated by diagonalizing the Holstein Hamiltonian in the space spanned by the vectors  $Uc_i^{\dagger}|n_1n_2...n_N\rangle$ , where  $n_i$  is the number of phonons at site  $i \in 1,...,N$ , satisfying  $\sum_i n_i < n_{\max}$ , while U is the unitary operator of the Lang-Firsov transformation [38] given as

$$U = e^{\frac{g}{\omega_0}\sum_i c_i^{\dagger} c_i(a_i - a_i^{\dagger})}.$$
(2.34)

Both N and  $n_{\text{max}}$  need to be increased until convergence is reached. The spectral function is then calculated as<sup>8</sup> 1

$$A_{\mathbf{k}}(\omega) = \frac{1}{\mathcal{Z}_p} \sum_{m_p} e^{-\beta E_{m_p}} \sum_{m_e} \delta(\omega + E_{m_p} - E_{m_e}) |\langle m_p | c_{\mathbf{k}} | m_e \rangle|^2, \qquad (2.35)$$

where  $|m_p\rangle$  denotes purely phononic states, the energy of which is  $E_{m_p}$ ,  $|m_e\rangle$  denotes the states with one electron and arbitrary number of phonons, the energy of which is  $E_{m_e}$  and  $Z_p = \sum_p e^{-\beta E_{m_p}}$  is the phononic partition function. It turns out that the convergent results, for the spectral function when  $g = 2, \omega_0 = 1, N = 4$ , are obtained for  $n_{max} = 16$ .

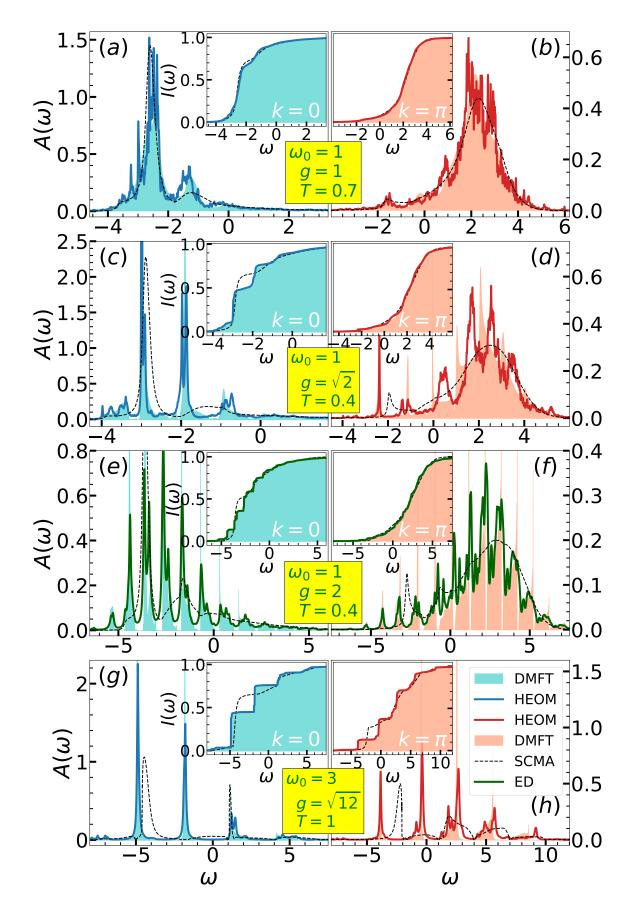
The results are shown in Figs. 2.9(e) - 2.9(f). We see a remarkable agreement between DMFT and ED, even though this regime is far away from both the atomic and weak coupling limits, where the DMFT is exact. The spectral functions in Figs. 2.10 and 2.11 can be analyzed analogously. Overall, we conclude that the agreement of DMFT and HEOM/ED spectra is very good which implies that the nonlocal correlations are not pronounced.

**Remark 10.** We note that the HEOM and ED methods impose periodic boundary conditions on a finite lattice. Hence, the momenta k can only take the values that are integer multiples of  $2\pi/N$ . Although additional values of k are obtained using the twisted boundary conditions, arbitrary values of k are not available. This is why different panels in Figs. 2.10 and 2.11ii do not always have the same values of momenta. Nevertheless, this is sufficient for our comparisons, since DMFT and SCMA are applied in the thermodynamic limit, meaning that we can easily calculate the results for arbitrary k.

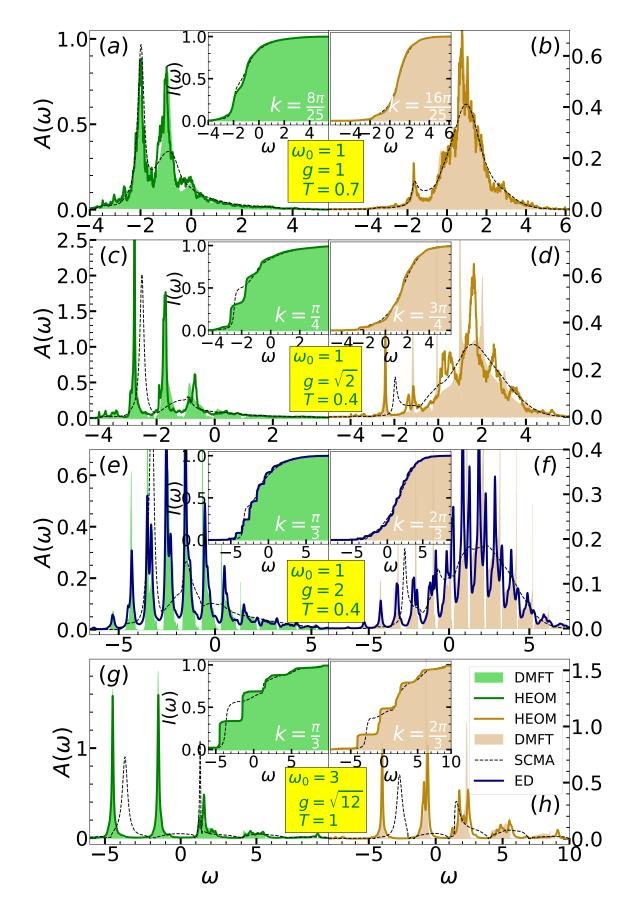
Parameter	N	D	
$\omega_0 = 1 \ g = 1$	T = 0.7	10	6
$\omega_0 = 1  g = 1$	T = 1	10	6
$\omega_0 = 1 \ g = \sqrt{2}$	T = 0.4	8	8
$\omega_0 = 1 \ g = \sqrt{2}$	T = 0.6	8	7
$\omega_0 = 1 \ g = \sqrt{2}$	T = 0.8	8	7
$\omega_0 = 3 \ g = \sqrt{12}$	T = 1	6	9

**Table 2.3:** Number of lattice sites N and the maximum hierarchy depth D used for the application of the HEOM method in different regimes at finite temperature

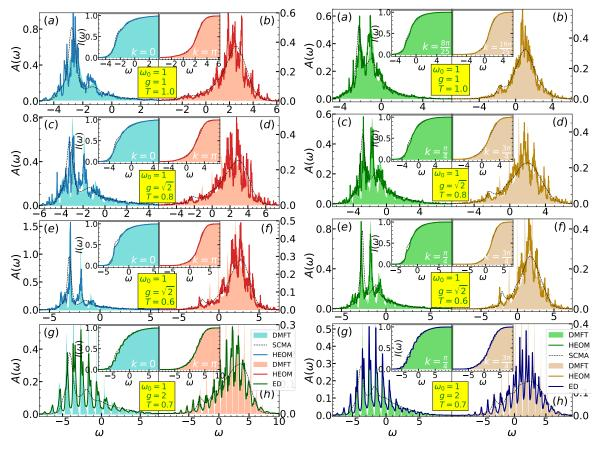
<sup>&</sup>lt;sup>8</sup>Plotting this result requires the introduction of some artificial broadening, due to the delta functions.



**Figure 2.9:** DMFT, HEOM, SCMA, and ED finite temperature spectral functions for different parameters. On the left panels k = 0, whereas  $k = \pi$  on the right. The integrated spectral weight is presented in the insets without broadening. Lorentzian broadening (with a halfwidth  $\eta = 0.05$ ) is only used for plotting the ED spectral functions in panels (e) and (f) and for plotting all spectral functions in panels (g) and (h).



**Figure 2.10:** DMFT, HEOM, SCMA, and ED spectral functions for different parameters. On the left panels  $\pi/4 \le k \le \pi/3$ , whereas  $\pi/2 \le k \le 3\pi/4$  on the right. The integrated spectral weight is presented in the insets without broadening. Lorentzian broadening (with a halfwidth  $\eta = 0.05$ ) is only used for plotting the ED spectral functions in panels (e) and (f) and for plotting all spectral functions in panels (g) and (h).



(i) Results for k = 0 (left panels) and  $k = \pi$  (right (ii) Results for  $\pi/4 \le k \le \pi/3$  (left panels) and panels).  $\pi/2 \le k \le 3\pi/4$  (right panels).

**Figure 2.11:** DMFT, HEOM, SCMA, and ED spectral functions for different parameters. The integrated spectral weight is presented in the insets without broadening. Lorentzian broadening (with a halfwidth  $\eta = 0.05$ ) is only used for plotting the ED spectral functions.

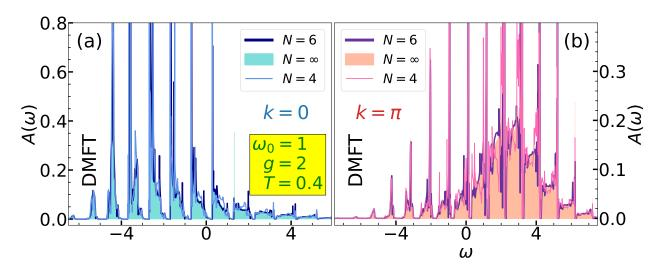
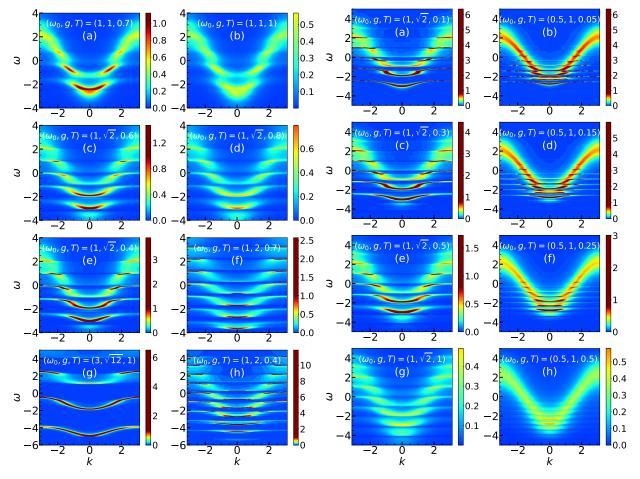


Figure 2.12: DMFT results for systems with finite number of lattice sites.

### 2.5.3 Heat Maps

In the previous section, we saw the DMFT spectral functions for different values of momenta. Another common way to present those results is by using the heat maps in the  $k - \omega$  plane. In Fig. 2.13i we show the DMFT heat maps for the same parameters as in Figs. 2.9 - 2.11. For comparison purposes, in Fig. 2.13ii we also show the DMFT heat maps for the same parameters as in the finite-T Lanczos results from Fig. 2 of Ref. [46]. A small difference in DMFT vs. Lanczos method heat maps can be ascribed to the more pronounced peaks in the DMFT spectra.



(i) Parameter regimes are the same as in Figs. 2.9-2.11. The same color coding is used in all plots.

(ii) Parameters regimes are the same as in Fig. 2 of Ref. [46]. The same color coding is used in all plots.

Figure 2.13: DMFT heat maps for  $A_{\mathbf{k}}(\omega)$ .

### **2.5.4 Results at** T = 0

The analysis from Sec. 2.5.2 can now also be repeated in the case of T = 0. The results, for the same values of  $\omega_0$  and g as in Figs 2.9–2.11, are shown in Figs. 2.14–2.17. As in Sec. 2.5.2, we note that the HEOM results represent a benchmark in all regimes except for  $\omega_0 = 1$ , g = 2, where this method requires too much computer memory to converge with respect to D. In this case, as a benchmark, we use the ED method. In the g = 2 regime, it turns out that N = 4 sites is large enough to represent the thermodynamic limit, as justified in Sec. 2.5.2. In all other regimes sufficiently large values of N and D, such that the results of the HEOM benchmark have fully converged, have always been used, and are presented in Table 2.4.

Typical results at k = 0 are illustrated in Fig. 2.14. The weights of the DMFT and HEOM quasiparticle peaks correspond to the  $m_0/m^*$  ratio. The satellite peaks are also very well captured by the DMFT solution in all parameter regimes. We note that at T = 0, the DMFT quasiparticle peak is a delta function, while satellite peaks are incoherent having intrinsic nonzero width. Hence, for illustration purposes, in the insets of Figs. 2.14–2.17 the spectral functions are broadened, using a Lorentzian broadening with half-width  $\eta = 0.05$ . On the other hand, the main panels show the integrated spectral weights  $I(\omega)$  without any broadening. These were calculated using the numerical scheme we presented in Sec. 2.4.1; see Eq. (2.26). A sharp jumps can be observed in  $I(\omega)$  at frequencies where the Dirac delta peaks are situated in the spectral functions. In contrast to the DMFT results, all HEOM peaks have a finite width due to the finite lattice size N and finite propagation time  $t_{max}$ . Nevertheless, to make a fair comparison with DMFT, we also use Lorentzian  $\eta = 0.05$  broadening in HEOM spectral functions as well<sup>9</sup>. This Lorentzian broadening is generally much larger than the one arising from finite N and  $t_{max}$ .

In panel 2.14(a), we see an excellent agreement between DMFT and HEOM quasiparticle peaks. However, there seems to be a small discrepancy in the satellite structure: while HEOM predicts two small peaks around  $\omega \approx -1.25$  and  $\omega \approx -1.5$ , DMFT reproduces only a single broad structure. This discrepancy is a consequence of the small finite-size effects of the HEOM solution. We illustrate this in Fig. 2.18, where we apply the DMFT on a finite lattice with N = 10, which is the same size as the one used in HEOM; see Table 2.4. This is another demonstration that DMFT is in fact quite accurate.

A favorable comparison between DMFT and HEOM/ED is also visible in other regimes as well; see panels 2.14(b)–2.14(c). In particular, in the strong coupling regime  $\omega_0 = 1, g = 2$  (see panel 2.14(b)), the DMFT is even capable of capturing the so-called *excited QP peak*. This peak consists of a polaron and a bound phonon, and is situated at the energy below  $E_p + \omega_0$ , where  $E_p$  is the ground state energy [45, 46]. At a crossover regime between large and small polarons  $\omega_0 = 1, g = \sqrt{2}$ , the DMFT is giving excellent results for k = 0, but as in the finite temperature case, its predictions are shifted with respect to HEOM results for  $k = \pi$ ; see Figs. 2.14(c) and 2.17(c). Lastly, for parameters in Fig. 2.14(d) the lattice sites are nearly decoupled, approaching the atomic limit ( $t_0 \ll g, \omega_0$ ). Having in mind the finite temperature results from Sec. 2.5.2, and the fact that DMFT is exact in the atomic limit, its reliable predictions are now completely expected in this regime.

**Table 2.4:** Number of lattice sites N and the maximum hierarchy depth D used for the application of the HEOM method in different regimes at T = 0

Param	Ν	D	
$\omega_0 = 1$	g = 1	10	6
$\omega_0 = 1$	$g = \sqrt{2}$	8	7
$\omega_0 = 3$	$g = \sqrt{12}$	6	9

<sup>&</sup>lt;sup>9</sup>Once again, we emphasize that the broadening is introduced only for plotting figures. All calculations are performed without any broadening.

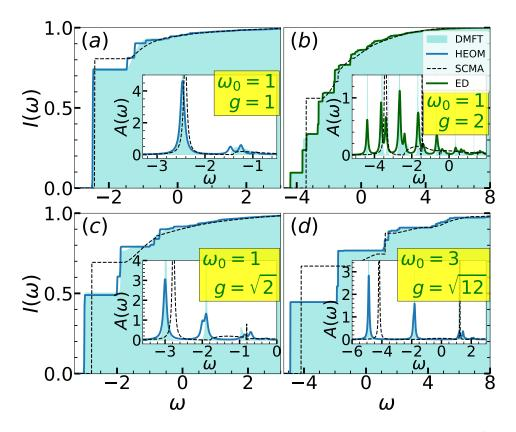
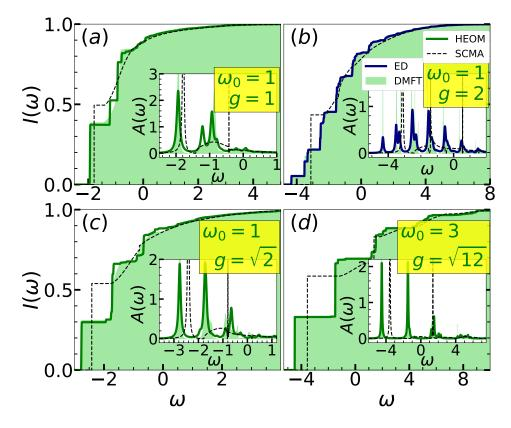
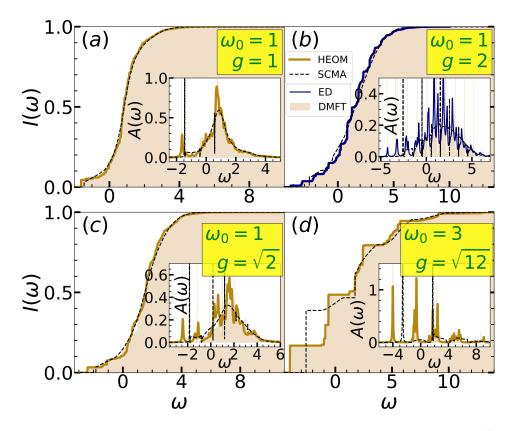


Figure 2.14: Integrated DMFT, HEOM, SCMA, and ED spectral weight,  $I(\omega) = \int_{-\infty}^{\omega} d\nu A_k(\nu)$ , for k = 0 and T = 0. The insets show comparisons of the spectral functions.  $I(\omega)$  is obtained without broadening, whereas  $A(\omega)$  is broadened by Lorentzians of halfwidth  $\eta = 0.05$ .



**Figure 2.15:** Integrated DMFT, HEOM, SCMA, and ED spectral weight,  $I(\omega) = \int_{-\infty}^{\omega} d\nu A_k(\nu)$ , at T = 0. The insets show comparisons of the spectral functions.  $I(\omega)$  is obtained without broadening, whereas  $A(\omega)$  is broadened by Lorentzians of halfwidth  $\eta = 0.05$ . Different panels have the following values of the momenta: (a)  $k = \frac{8\pi}{25}$ , (b)  $k = \frac{\pi}{4}$ , (c)  $k = \frac{\pi}{4}$ , (d)  $k = \frac{\pi}{3}$ .



**Figure 2.16:** Integrated DMFT, HEOM, SCMA, and ED spectral weight,  $I(\omega) = \int_{-\infty}^{\omega} d\nu A_k(\nu)$ , at T = 0. The insets show comparisons of the spectral functions.  $I(\omega)$  is obtained without broadening, whereas  $A(\omega)$  is broadened by Lorentzians of halfwidth  $\eta = 0.05$ . Different panels have the following values of the momenta: (a)  $k = \frac{16\pi}{25}$ , (b)  $k = \frac{3\pi}{4}$ , (c)  $k = \frac{3\pi}{4}$ , (d)  $k = \frac{2\pi}{3}$ .

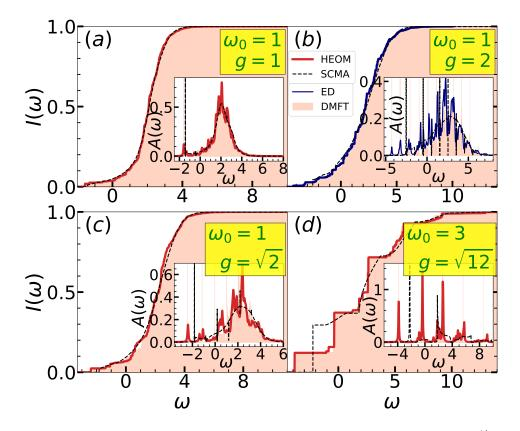


Figure 2.17: Integrated DMFT, HEOM, SCMA, and ED spectral weight,  $I(\omega) = \int_{-\infty}^{\omega} d\nu A_k(\nu)$ , for T = 0 and  $k = \pi$ . The insets show comparisons of the spectral functions.  $I(\omega)$  is obtained without broadening, whereas  $A(\omega)$  is broadened by Lorentzians of halfwidth  $\eta = 0.05$ .

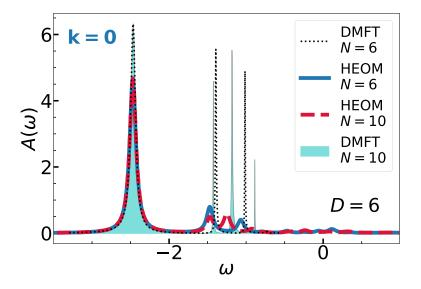


Figure 2.18: Finite-size effects in the DMFT solution at intermediate coupling  $\omega_0 = 1, g = 1, T = 0$ .

Other figures in this section support the conclusion that DMFT is an excellent approximate method in the whole parameter space. In contrast, we show that SCMA gives decent predictions only for  $\omega_0 = 1, g = 1$ . As the interaction increases, the SCMA solution misses the position and the weight of the quasiparticle peak, and the satellite peaks are not properly resolved.

**Remark 11.** As in Sec. 2.5.2, we note that the HEOM/ED method imposes the periodic boundary conditions on a finite lattice. As a consequence, the HEOM/ED spectral functions are available only for momenta which are integer multiples of  $2\pi/N$ . Results for additional k-values are obtained using twisted boundary conditions. On the other hand, DMFT is calculated in the thermodynamical limit, and the corresponding spectral functions are thus easily obtained for arbitrary k.

### 2.5.5 HEOM Self-Energies

The results for the spectral functions, as well as for the effective mass and ground state energy, have shown that the DMFT gives an excellent approximate solution of the 1D Holstein model in the whole parameter space. This indicates that the self-energy is approximately local. This will now be explicitly demonstrated using the HEOM results. Since  $\Sigma_k(\omega) = \Sigma_{-k}(\omega)$  we will show only the results for  $k \ge 0$ .

In Fig. 2.19 we present the HEOM and DMFT self-energies in the intermediate coupling regime. Figs. 2.19(a) and 2.19(b) show that the self-energies are nearly local, whereas the DMFT solution interpolates in between. The self-energy is approximately local also for  $g = \sqrt{2}$ ; see Figs. 2.19(c)–2.19(d). There is a visible discrepancy only at higher momenta, which reflects in a shift of the spectral functions with respect to the DMFT solution in Fig. 3d of the main text.

The regime close to the atomic limit is investigated in Fig. 2.20. Panels (c) and (d) show that the results are nearly local, but have a kind of stripe pattern, unlike the DMFT solution. This is just a consequence of the finite-size effects. This can be understood by inspecting the DMFT solutions on lattices with different number of lattice sites N, as shown in Fig. 2.21, which demonstrates that while the spectral functions are not strongly N-dependent, the details of the self-energy are much more sensitive to finite-size effects. Here, we also see a stripe pattern in the self-energies, but only in the case when the number of lattice sites N is finite. This is why we see a very good agreement between the DMFT and N = 6 HEOM spectral functions in Figs 2.9(g) and 2.9(h).

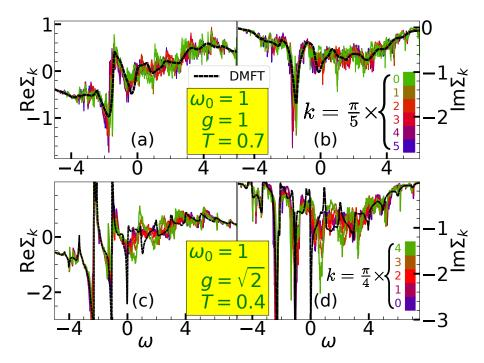
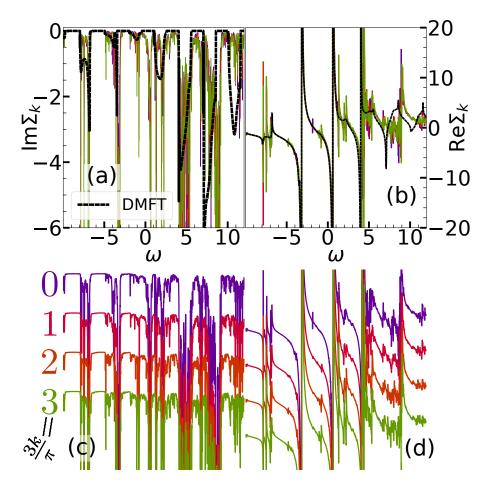


Figure 2.19: HEOM and DMFT self-energies for intermediate coupling.



**Figure 2.20:** Panels (a) and (b) show HEOM and DMFT self-energies close to the atomic limit  $\omega_0 = 3$ ,  $g = \sqrt{12}$ , T = 1. Panels (c)-(d) show the same HEOM results as in (a)-(b) but shifted for different values of momenta k.

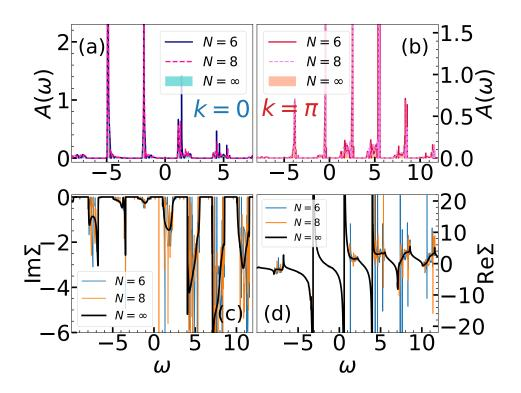


Figure 2.21: DMFT finite-size effects close to the atomic limit  $\omega_0 = 3$ ,  $g = \sqrt{12}$ , T = 1.

## 2.6 Imaginary Time Correlation Functions

At the end of this chapter, let us perform yet another crosscheck of our conclusions, this time by calculating the correlation function on the imaginary time axis

$$C_{\mathbf{k}}(\tau) = \langle c_{\mathbf{k}}(\tau) c_{\mathbf{k}}^{\dagger} \rangle_{T,0}, \qquad (2.36)$$

where  $c_{\mathbf{k}}(\tau) = e^{\tau H} c_{\mathbf{k}} e^{-\tau H}$  and  $0 \le \tau \le \beta = 1/T$ . As a benchmark, we use a quantum Monte Carlo (QMC), which is capable of producing numerically exact results for  $C_k(\tau)$ .

**Remark 12.** To apply the QMC, the correlation function in Eq. (2.36) is expressed using the path integral representation of this quantity, and the imaginary time  $\tau$  is discretized into small steps  $\Delta \tau$ . It turns out that the integral over phononic degrees of freedom is Gaussian, and can be evaluated analytically. Thus, the expression reduces to the multidimensional sum over the electronic coordinates. This is then calculated via the Monte Carlo method. We note that the QMC results that we use were obtained by Nenad Vukmirović. The details of the method are presented in Ref. [83]. This is a natural extension of early works where such an approach was applied just to thermodynamic quantities [84–86].

Despite being numerically exact, QMC only provides the results on the imaginary time axis. This cannot be used to reliably obtain spectral functions, especially when the spectrum has several pronounced peaks, as the numerical continuation to the real-frequency axis is numerically ill-defined. However, the reverse procedure is achievable:  $C_{\mathbf{k}}(\tau)$  can easily be calculated from  $A_{\mathbf{k}}(\omega)$ . Therefore, we have to settle for a comparison on the imaginary axis. The expression that relates these two quantities can be obtained by expressing  $C_{\mathbf{k}}(\tau)$  in the energy basis, i.e., using the Lehmann spectral representation (this is done analogous to Sec. 2.1.2 in Part. I)

$$C_{\mathbf{k}}(\tau) = \frac{1}{\mathcal{Z}} \sum_{m,n} e^{-\beta E_n} \langle n | c_{\mathbf{k}} | m \rangle^2 e^{\tau (E_n - E_m)}, \qquad (2.37)$$

where  $|n\rangle$ , and  $|m\rangle$  are states that have exactly zero and one electron, respectively, and an arbitrary number of phonons. Comparing this to Eq. (2.13) of Part I, we immediately conclude that

$$C_{\mathbf{k}}(\tau) = \int_{-\infty}^{\infty} d\omega \, e^{-\omega\tau} A_{\mathbf{k}}(\omega).$$
(2.38)

Equation (2.38) can now be used to check whether the spectral functions that we calculated using DMFT (and also HEOM and SCMA) are consistent with the QMC results.

Fig. 2.22 shows the imaginary time QMC, DMFT and HEOM correlation functions and their deviation from the QMC result, for the same  $\omega_0$  and g, as in Fig. 2.9(d). We see that the deviation is very small, the relative discrepancy being just a fraction of a percent at T = 1. The discrepancy between the DMFT and QMC increases at lower temperatures when the nonlocal correlations are expected to be more important, but it remains quite small even at T = 0.4. We also see that the DMFT gives better results at k = 0 than at  $k = \pi$ . Furthermore, the SCMA correlation functions show a clear deviation from other solutions. This is in agreement with our findings in Sec. 2.5. However, as we see, great care is needed when drawing conclusions from the imaginary axis data since a very small difference in the imaginary axis correlation functions can correspond to substantial differences in spectral functions.

In Fig. 2.23 we present the correlation function comparison over a broad set of parameters. The DMFT, HEOM and QMC are in excellent agreement, with the relative discrepancy of the order of one percent for  $\tau \sim 1/T$ . The SCMA results are also included for comparison.

From Eq. (2.38) we see that the correlation function unevenly treats different frequencies from the spectral function. Because of the exponential term, it takes into account low-frequency contributions with much larger weight. Thus, the favorable comparison of DMFT and QMC reveals that the low-frequency parts of the corresponding spectral functions behave appropriately and fall off fast enough. This is a very important property for calculating quantities where the low-frequency part gives a large contribution to the result, which would be the case for optical conductivity.

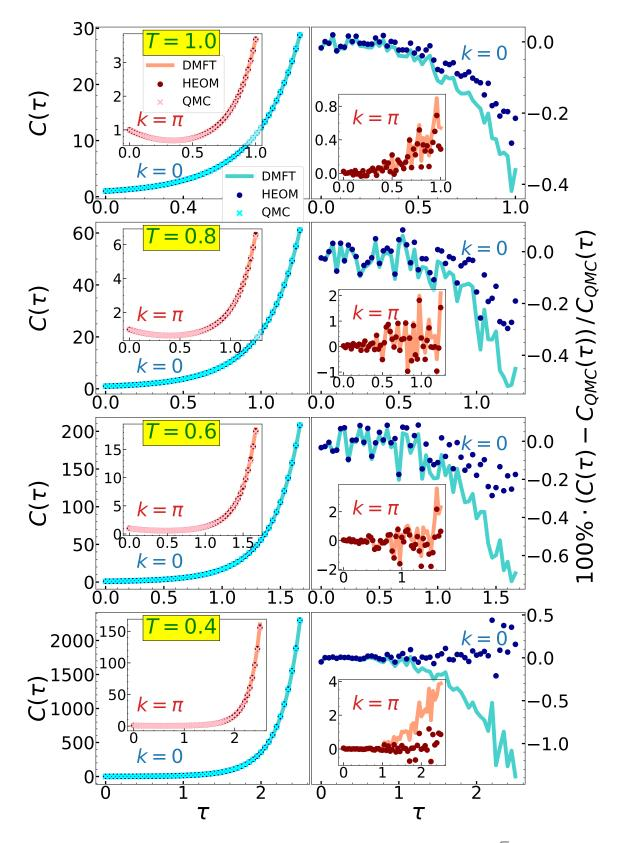
Let us now estimate how much a Gaussian centered at frequency a,

$$A_k^G(\omega) = \frac{W}{\sigma\sqrt{2\pi}} e^{-\frac{(\omega-a)^2}{2\sigma^2}},$$
(2.39)

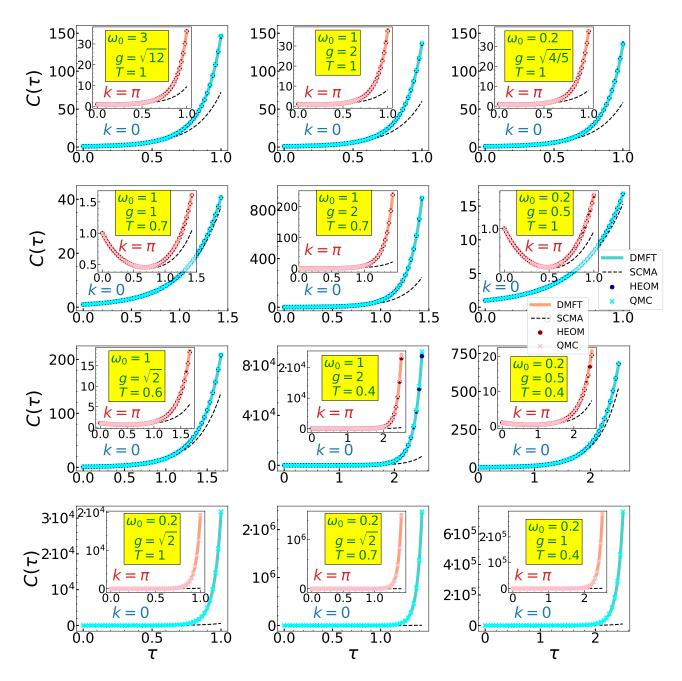
would contribute to the correlation function. Here W is the spectral weight and  $\sigma$  is the standard deviation of the Gaussian. This could model a tiny peak present due to the noise, or a real physical contribution. The corresponding part of the correlation function  $C_k^G$  can be singled out since Eq. (2.38) is linear in  $A_k$ . It can be evaluated analytically, giving

$$C_k^G(\tau) = W e^{\frac{\sigma^2 \tau^2}{2} - a\tau}.$$
(2.40)

We see that the spectral weight contributes linearly, while the position of the delta peak contributes exponentially (note that a can be negative). The width of the Gaussian  $\sigma$ , as well as the imaginary time  $\tau$ , are quadratic inside the exponential. Hence, Eq. (2.40) explicitly shows that precise calculation of the correlation function requires very accurate spectral functions at low frequencies. Even a small error or noise can produce a completely wrong result. Reliable comparison of  $C_{\mathbf{k}}(\tau)$  was made possible only due to the high precision of both DMFT and HEOM calculations.



**Figure 2.22:** DMFT, HEOM, and QMC correlation functions for  $\omega_0 = 1$ ,  $g = \sqrt{2}$  at k = 0 and  $k = \pi$ , at several temperatures. The right panels show the relative discrepancy between DMFT and HEOM results with respect to QMC.



**Figure 2.23:** Comparison of DMFT, HEOM, QMC and SCMA correlation functions over a wide range of parameters. The HEOM results are not available for the parameters in the last row.

## **Cumulant Expansion Method**

The results that we present in this chapter are a product of our work that we published in Ref. [87].

## 3.1 Introduction

The cumulant expansion (CE) method presents an alternative to the usual Dyson equation approach for the calculation of spectral functions of interacting quantum many-particle systems [1]. This approximation assumes that the Green's function can be written in an exponential form  $G_{\mathbf{k}}(t) = G_{\mathbf{k},0}(t)e^{C_{k}(t)}$ . Here,  $G_{\mathbf{k}}(t)$  and  $G_{\mathbf{k},0}(t)$  represent the Green's functions of the full and noninteracting theory respectively, while  $C_{\mathbf{k}}(t)$  is the auxiliary function, called the cumulant, that needs to be determined. This ansatz is based on the exact solution for the Green's function of the Lundqvist's X-ray model problem, which is of exponential form [88, 89]. This is another fermion-boson (core hole-plasmon) model, whose spectral functions exhibit multiple satellite peaks, analogous to the ones we observed in Chapter 2. Furthermore, it was shown that the cumulant approach gives a correct description of the valence electrons as well [90]. This suggests that the CE is well suited for the description of both the weak coupling and atomic limits, while its applicability in other regimes needs to be thoroughly investigated.

CE did not emerge recently. It was extensively used in the past for the studies of electron-phonon systems in metals, semiconductors, and insulators [91-93], as for plasmonic effects in metals and free electron gas [90, 94]. Recently, interest in this method has been renewed due to the possibility of combining CE with ab initio methods. Since then it has been applied to study spectra of a wide class of matterials, including perovskite  $SrTiO_3$  [95], transition-metal oxides ZnO and TiO<sub>2</sub> [95, 96], ionic insulators MgO and LiF [97] etc. Combining the CE with the Kubo formula for charge transport gives an attractive route to calculate mobility in semiconductors beyond the Boltzmann approach, which is applicable only for weak electron-phonon coupling [2]. This was very recently demonstrated for SrTiO<sub>3</sub> [98] and naphthalene [99]. CE was even applied to elemental metals Cu, Nb, Pb, Ta and V, showing that it gives substantial correction to the Migdal approximation in the case of stronger electron-phonon interaction [100]. Promising results in the case of plasmons have also been emerging, with significant attention being devoted to the combination of the well-known GW approximation with the CE [101–107]. Furthermore, CE was used to study absorption spectra in molecular aggregates representative of photosynthetic pigment-protein complexes [108–110]. Some theoretical progress in the development of the CE has also been made. As a solution to an uneven treatment of particles and holes, Kas et al. introduced the CE of the retarded Green's function, instead of the time-ordered one, which was commonly used at the time [111]. Generalizations of the CE are also being developed [112, 113].

Despite the attention that is paid to the theoretical aspect of this method, a thorough assessment of the range of validity and the limitations of CE is still lacking. One of the purposes of this work is to fill that gap in the literature. To achieve this, one can turn to simplified models of the electron-

phonon interaction where reliable benchmarks already exist. In the case of the Fröhlich model, CE gives the ground state energy and the effective mass [97, 114] similar to the exact QMC calculations for moderate interaction [115]. This is in contrast to the Dyson-Migdal approach which severely underestimates mass renormalization. However, a comparison of the corresponding spectral functions is missing, since reliable QMC results are not available due to the well-known problems with analytical continuation. In contrast, accurate results for the spectral functions are available in the Holstein model, as we have already seen in Chapter 2. Therefore, the Holstein polaron model gives a unique opportunity to explore the applicability of the CE in detail. Recently, a similar feat was conducted in Ref. [116]. Still, there are several questions that remain unresolved. Most importantly, a comparison of spectral functions was made just for a small set of parameters on a finite-size lattice, where the benchmark spectral functions were available from the finite-temperature Lanczos results [46], while the charge transport was not examined at all. On the other hand, our findings from Chapter 2, demonstrating that DMFT is an extremely cheap and accurate method, make us ideally positioned to perform a much more thorough analysis of the CE method, using the DMFT as a benchmark. In addition to calculating the 1D spectral functions in a wider range of parameter regimes compared to Ref. [116], we extend their results by providing a more comprehensive analysis which includes the spectral sum rules, quasiparticle properties, charge mobility, as well as the 2D spectral functions.

## **3.2** Cumulant Expansion: Theoretical Foundations

We have introduced the CE, as a method that assumes the Green's function to be of exponential form

$$G_{\mathbf{k}}(t) = G_{\mathbf{k},0}(t)e^{C_k(t)} = -i\theta(t)e^{-i\varepsilon_{\mathbf{k}}t}e^{C_{\mathbf{k}}(t)},$$
(3.1)

where  $C_{\mathbf{k}}(t)$  is the so-called cumulant function. To apply this, we first need to find a way to calculate  $C_{\mathbf{k}}(t)$  in an arbitrary parameter regime. Usually, this is only done in the lowest-order perturbation theory. Such an approach bears the name the *second-order cumulant expansion*<sup>1</sup>, and this will be one of the central themes of this thesis.

## 3.2.1 Theoretical Framework for the Calculation of the Second-Order Cumulant Function

Even though we introduced the cumulant expansion as an alternative to the Dyson approach, in the lowest-order perturbation theory the cumulant function is usually calculated from the self-energy in the Migdal approximation. This is justified because the CE actually improves the results given by the lowest-order self-energy, as will be demonstrated in the subsequent sections.

To derive the expression for the second-order cumulant function, we start from the leading terms in the Taylor expansion of the Dyson equation

$$G_{\mathbf{k}}(\omega) = (G_{\mathbf{k},0}(\omega)^{-1} - \Sigma_{\mathbf{k}}(\omega))^{-1} \approx G_{\mathbf{k},0}(\omega) + G_{\mathbf{k},0}(\omega)\Sigma_{\mathbf{k}}(\omega)G_{\mathbf{k},0}(\omega),$$
(3.2)

and take its inverse Fourier transform, equating it to the leading order terms in Eq. (3.1)

$$G_{\mathbf{k}}(t) = G_{\mathbf{k},0}(t)e^{C_{\mathbf{k}}(t)} \approx G_{\mathbf{k},0}(t)\left[1 + C_{\mathbf{k}}(t)\right].$$
(3.3)

We obtain

$$\int \frac{d\omega}{2\pi} e^{-i\omega t} G_{\mathbf{k},0}(\omega) + \int \frac{d\omega}{2\pi} e^{-i\omega t} G_{\mathbf{k},0}(\omega) \Sigma_{\mathbf{k}}(\omega) G_{\mathbf{k},0}(\omega) = G_{\mathbf{k},0}(t) + G_{\mathbf{k},0}(t) C_{\mathbf{k}}(t), \quad (3.4)$$

<sup>1</sup>The second-order cumulant expansion will often be abbreviated, and we will refer to it simply as the cumulant expansion.

where the first terms on both sides cancel each other out. This can be solved for  $C_{\mathbf{k}}(t)$  by explicitly writing out the free Green's function as  $G_{\mathbf{k},0}(t) = -i\theta(t)e^{-i\varepsilon_{\mathbf{k}}t}$ , and restricting ourselves to positive times  $t \ge 0$ , which is justified since we are working with retarded quantities. We get

$$C_{\mathbf{k}}(t) = ie^{i\varepsilon_{\mathbf{k}}t} \int_{-\infty}^{\infty} \frac{d\omega}{2\pi} \frac{e^{-i\omega t}\Sigma_{\mathbf{k}}(\omega)}{(\omega - \varepsilon_{\mathbf{k}} + i0^{+})^{2}}.$$
(3.5)

Using the spectral representation of the self-energy

$$\Sigma_{\mathbf{k}}(\omega) = \int \frac{d\nu}{\pi} \frac{|\mathrm{Im}\Sigma_{\mathbf{k}}(\nu)|}{\omega - \nu + i0^{+}},$$
(3.6)

and the contour integration over  $\omega$ , Eq. (3.5) simplifies to [111]

$$C_{\mathbf{k}}(t) = \frac{1}{\pi} \int_{-\infty}^{\infty} d\omega \frac{|\mathrm{Im}\Sigma_{\mathbf{k}}(\omega + \varepsilon_{\mathbf{k}})|}{\omega^2} (e^{-i\omega t} + i\omega t - 1).$$
(3.7)

Since in our derivation, we restricted ourselves to the leading order terms in Eq. (3.1) and the Dyson equation, we conclude that the self-energy in Eq. (3.7) has to be in the lowest order (i.e., Migdal) approximation.

From our derivation, we now see all the positive aspects of the CE:

- It can be regarded as a post-processing method, which takes the Migdal self-energy as input and improves<sup>2</sup> those results by using Eqs. (3.7) and (3.1).
- In this derivation, we have not used any specifics of the model we are considering, implying that Eq. (3.7) is not restricted to the Holstein model, and can be easily combined even with *ab inito methods*.
- It is a one-shot method, meaning that it does not contain any iterative self-consistent calculations. This makes it numerically cheap.

**Remark 13.** One direct consequence of Eq. (3.7) is that

$$C_{\mathbf{k}}(t=0) = \frac{dC_{\mathbf{k}}(t)}{dt}\bigg|_{t=0} = 0,$$
(3.8)

meaning that  $C_{\mathbf{k}}(t)$  is a quadratic function of time around  $t \approx 0$ . This is important, since the cumulant function  $C_{\mathbf{k}}(t)$  for small t is related to the Green's function in frequency space for large  $\omega$ . In addition,  $G_{\mathbf{k}}(\omega)$  for large frequencies is related to the spectral sum rules. The latter can be seen by starting from

$$G_{\mathbf{k}}(i\omega_{n}) = \int_{-\infty}^{\infty} d\omega \frac{A_{\mathbf{k}}(\omega)}{i\omega_{n} - \omega} = \frac{1}{i\omega_{n}} \int_{-\infty}^{\infty} d\omega \frac{A_{\mathbf{k}}(\omega)}{1 - \frac{\omega}{i\omega_{n}}}$$
$$\approx \frac{1}{i\omega_{n}} \int_{-\infty}^{\infty} d\omega A_{\mathbf{k}}(\omega) \left[ 1 + \frac{\omega}{i\omega_{n}} + \left(\frac{\omega}{i\omega_{n}}\right)^{2} + \left(\frac{\omega}{i\omega_{n}}\right)^{3} + \dots \right], \text{ for } i\omega_{n} \gg 1, \quad (3.9)$$

and using the analytical continuing this to real-frequency axis  $i\omega_n \rightarrow \omega + i0^+$ , obtaining

$$G_{\mathbf{k}}(\omega) \approx \sum_{n=0}^{\infty} \frac{\mathcal{M}_n(\mathbf{k})}{\omega^{n+1}}, \text{ for } \omega \to \infty,$$
(3.10)

where  $\mathcal{M}_n(\mathbf{k})$  is the *n*-th spectral sum rule, given by Eq. (2.39) from Part I.

Therefore, we conclude that the cumulant function for small times is related to the spectral sum rules. In general,  $C_{\mathbf{k}}(t=0) = 0$  is sufficient for the first spectral sum rule  $\int A_{\mathbf{k}}(\omega)d\omega = 1$  to be satisfied, while the second sum rule  $\int A_{\mathbf{k}}(\omega)\omega d\omega = \varepsilon_{\mathbf{k}}$  is a consequence of both conditions in Eq. (3.8). In Sec. 3.4.3, we will see that within the Holstein model, additional spectral sum rules as satisfied as well.

<sup>&</sup>lt;sup>2</sup>The fact that this method does actually improve the MA, will be demonstrated in the rest of this chapter.

# **3.2.2** Numerical Challenges when Applying the Second-order Cumulant Expansion

The cumulant function can be calculated directly from Eq. (3.7). However, there are some numerical challenges caused by the removable singularity at  $\omega = 0$  and by the rapidly oscillating trigonometric factor  $e^{-i\omega t}$  for large t. The latter is important for the weak electron-phonon couplings, where it is necessary to propagate  $C_{\mathbf{k}}(t)$  up to long times until the Green's function is sufficiently damped out. The same problem occurs in other regimes as well (e.g., close to the atomic limit), where the Green's function does not attenuate at all; see Sec. 3.3.2.

The numerical singularity at  $\omega = 0$  can be completely avoided if we consider the cumulant's second derivative

$$\frac{d^2 C_{\mathbf{k}}(t)}{dt^2} = \int_{-\infty}^{\infty} \frac{d\omega}{\pi} \operatorname{Im} \Sigma_{\mathbf{k}}(\omega + \varepsilon_{\mathbf{k}}) e^{-i\omega t} \equiv 2e^{i\varepsilon_{\mathbf{k}}t} \tilde{\sigma}_{\mathbf{k}}(t), \qquad (3.11)$$

where we used  $\text{Im}\Sigma_{\mathbf{k}}(\omega) < 0$  an introduced

$$\tilde{\sigma}_{\mathbf{k}}(t) \equiv \int_{-\infty}^{\infty} \mathrm{Im} \Sigma_{\mathbf{k}}(\omega) e^{-i\omega t} \frac{d\omega}{2\pi}.$$
(3.12)

Then,  $C_{\mathbf{k}}(t)$  is obtained as a double integral over time of Eq. (3.11)

$$C_{\mathbf{k}}(t) = 2 \int_0^t dt' \int_0^{t'} dt'' e^{i\varepsilon_{\mathbf{k}}t''} \tilde{\sigma}_{\mathbf{k}}(t''), \qquad (3.13)$$

where the lower boundaries of both integrals have to be zero, as guaranteed by the initial conditions that were given in Eq. (3.8). Using the Cauchy formula for repeated integration, this can also be written as a single integral

$$C_{\mathbf{k}}(t) = 2 \int_0^t (t-x) e^{i\varepsilon_{\mathbf{k}}x} \tilde{\sigma}_{\mathbf{k}}(x) dx.$$
(3.14)

This completely removed the problem of numerical singularities. Still, the problem of rapid oscillations of the subintegral function remains due to the presence of  $e^{i\varepsilon_k x}$  term. In Sec. 3.3 we provide an elegant solution for this issue, focusing on the case of the Holstein model.

Once the cumulant function has been evaluated, Eq. (3.7) determines the Green's function, while the spectral function can be calculated as  $A_{\mathbf{k}}(\omega) = (-1/\pi) \text{Im} G_{\mathbf{k}}(\omega)$ . However, in practice, the free electron part  $e^{-i\varepsilon_{\mathbf{k}}t}$  in Eq. (3.22) typically oscillates much more quickly than  $e^{C_{\mathbf{k}}(t)}$ . Hence, it is much more convenient to calculate

$$A_{\mathbf{k}}(\omega + \varepsilon_{\mathbf{k}}) = \frac{1}{\pi} \operatorname{Re} \int_{0}^{\infty} dt e^{i\omega t} e^{C_{\mathbf{k}}(t)}, \qquad (3.15)$$

and only subsequently shift the frequency axis  $\omega \to \omega - \varepsilon_{\mathbf{k}}$  to obtain  $A_{\mathbf{k}}(\omega)$ .

## **3.2.3** Asymptotic Expansion for Cumulant when $t \to \infty$

In remark 13, we investigated the cumulant function for small t and concluded that it behaves as a quadratic function of time, as  $t \to 0$ . In addition, we noted that such behavior has direct consequences on the spectral sum rules. Some further insight about the cumulant function can be gained by also inspecting its behavior for  $t \to \infty$ . For example, as we now demonstrate, the quasiparticle properties within CE are completely determined by the asymptotic expansion of  $C_{\mathbf{k}}(t)$  for large times t. To see that, we start from Eq. (3.11) and obtain

$$i\frac{dC_{\mathbf{k}}}{dt}(t\to\infty) = i\int_{0}^{\infty}\frac{d^{2}C_{\mathbf{k}}(t)}{dt^{2}}dt = -\frac{i}{\pi}\int_{-\infty}^{\infty}d\omega|\mathrm{Im}\Sigma_{\mathbf{k}}(\omega+\varepsilon_{\mathbf{k}})|\int_{0}^{\infty}dte^{-i\omega t} = \Sigma_{\mathbf{k}}(\varepsilon_{\mathbf{k}}),\quad(3.16)$$

where we used the identity  $\int_0^\infty dt e^{-i\omega t} = \pi \delta(\omega) - i\mathcal{P}\frac{1}{\omega}$ , and the Kramers-Kronig relations<sup>3</sup> for the self-energy. Hence, we conclude that the cumulant function  $C_{\mathbf{k}}(t)$ , and also the whole exponent in Eq. (3.1) is a linear function of time

$$C_{\mathbf{k}}(t) - i\varepsilon_{\mathbf{k}}t \approx -iE_{\mathbf{k}}t + \text{const for } t \to \infty,$$
(3.19)

where

$$E_{\mathbf{k}} = \varepsilon_{\mathbf{k}} + \Sigma_{\mathbf{k}}(\varepsilon_{\mathbf{k}}). \tag{3.20}$$

As a consequence, the Green's function in Fourier space has a simple pole situated at  $\tilde{E}_{\mathbf{k}}$ , as seen from the following expression

$$G_{\mathbf{k}}(\omega) = -i \int_{0}^{\infty} e^{it\left(\omega - \varepsilon_{\mathbf{k}} - \frac{iC_{\mathbf{k}}(t)}{t}\right)} dt$$
$$= -i \int_{0}^{\Lambda} e^{it\left(\omega - \varepsilon_{\mathbf{k}} - \frac{iC_{\mathbf{k}}(t)}{t}\right)} dt - i \int_{\Lambda}^{\infty} \underbrace{\frac{it\left(\omega - \varepsilon_{\mathbf{k}} - \frac{iC_{\mathbf{k}}(t)}{t}\right)}{\varepsilon_{\mathbf{k}} it\left(\omega - \tilde{\varepsilon}_{\mathbf{k}}\right)}}_{\text{for large enough }\Lambda} dt.$$
(3.21)

Therefore, quasiparticle properties are encoded in  $E_{\mathbf{k}}$ : its real and imaginary parts correspond to the quasiparticle energy and scattering rate, respectively.

**Remark 14.** We note that, in our present analysis, we implicitly assumed that  $\frac{dC_k}{dt}(t \to \infty)$  exists and is finite. Although this is generally true, there are a few exceptions. In the Holstein model, the first assumption is violated at the atomic limit ( $t_0 = 0$ ; see Eq. (3.53)), while the second assumption is violated at the adiabatic limit ( $\omega_0 = 0$ ) for k = 0 or  $k = \pm \pi$ ; see Eq. (3.45) or Eq. (2.23) from Part I.

The knowledge that we gained about the analytic properties of the  $C_{\mathbf{k}}(t)$  provides us with an intuitive understanding of how the shape of the cumulant determines the shape of the spectral function. The asymptotic limits  $t \to \infty$  (where  $C_{\mathbf{k}}(t)$  is linear) and  $t \to 0$  (where  $C_{\mathbf{k}}(t)$  is quadratic) by themselves, to a large extent, describe only the simple one-peak spectral functions, while the crossover between these limits is responsible for the emergence of satellite peaks. This can be explained as follows: if the cumulant was quadratic over the whole t-domain  $C_{\mathbf{k}}(t) = ct^2$ , the spectral function would have a simple Gaussian shape. Similarly, the Lorentzian shape would be obtained from the linear cumulant  $C_{\mathbf{k}}(t) = ct$ . This suggests that the simple one-peak shape of the spectral function. The information about phonon satellites is thus completely encoded in the  $C_{\mathbf{k}}(t)$  for intermediate times t, which depends on the system and approximation in which the cumulant function is calculated.

### **3.2.4** Alternative Derivation of the Cumulant Function

So far, we derived the expression for the second-order cumulant expansion in terms of the self-energy. Let us now demonstrate how the cumulant function (not necessarily the second-order  $C_{\mathbf{k}}(t)$ ) in the Holstein model can be calculated in general, not resorting to the use of the Dyson formalism.

$$\operatorname{Re}\Sigma_{\mathbf{k}}(\omega) = \operatorname{Re}\Sigma_{\mathbf{k}}(\omega \to \infty) + \mathcal{P}\int \frac{d\omega'}{\pi} \frac{\operatorname{Im}\Sigma_{\mathbf{k}}(\omega')}{\omega' - \omega},$$
(3.17)

$$\mathrm{Im}\Sigma_{\mathbf{k}}(\omega) = -\mathcal{P}\int \frac{d\omega'}{\pi} \frac{\mathrm{Re}\left[\Sigma_{\mathbf{k}}(\omega') - \Sigma_{\mathbf{k}}(\omega \to \infty)\right]}{\omega' - \omega},$$
(3.18)

but we restrict ourselves to the case when  $\Sigma_{\mathbf{k}}(\omega \to \infty) = 0$ , which is relevant in our case.

<sup>&</sup>lt;sup>3</sup>Kramers-Kronig relations for the self-energy read as

#### **3.2.4.1** Setting up the Notation

In Sec. 2.1.2, we showed that the Green's function can be written in the following form (see Eq. (2.14) of Part I)

$$G_{\mathbf{k}}(t) = -i\theta(t)\langle c_{\mathbf{k}}(t)c_{\mathbf{k}}^{\dagger}\rangle_{T,0}, \qquad (3.22)$$

where  $c_{\mathbf{k}}(t) = e^{iHt}c_{\mathbf{k}}e^{-iHt}$ . For the sake of this section, it turns out that it is convenient to separate the Hamiltonian H as in Eq. (1.2) of Part I, into its electron part  $H_{\rm el}$ , phonon part  $H_{\rm ph}$ , and electron-phonon coupling part  $H_{\rm el-ph}$ . These terms are given by<sup>4</sup>

$$H_{\rm el} = -t_0 \sum_{\langle ij \rangle} \left( c_i^{\dagger} c_j + \text{H.c.} \right) = \sum_{\mathbf{k}} \varepsilon_{\mathbf{k}} c_{\mathbf{k}}^{\dagger} c_{\mathbf{k}}, \qquad (3.23a)$$

$$H_{\rm ph} = \omega_0 \sum_i a_i^{\dagger} a_i = \omega_0 \sum_{\mathbf{k}} a_{\mathbf{k}}^{\dagger} a_{\mathbf{k}}, \qquad (3.23b)$$

$$H_{\rm el-ph} = -g \sum_{i} c_{i}^{\dagger} c_{i} \left( a_{i}^{\dagger} + a_{i} \right) = -\frac{g}{\sqrt{N}} \sum_{\mathbf{k},\mathbf{q}} c_{\mathbf{k}+\mathbf{q}}^{\dagger} c_{\mathbf{k}} \left( a_{\mathbf{q}} + a_{-\mathbf{q}}^{\dagger} \right).$$
(3.23c)

**Remark 15.** As explained in Sec. 2.1.2 of Part I, the symbol  $\langle \dots \rangle_{T,0}$  in Eq. (3.1) denotes the thermal average over the states with no electrons and an arbitrary number of phonons. For the rest of this section, to avoid possible confusion, we introduce a more explicit notation  $|0, \tilde{n}_p\rangle$ , which denotes an arbitrary<sup>5</sup> state with  $n_p$  phonons and no electrons. The sum over all possible phonon configurations will be denoted by  $\sum_{\{n_p\}}$ . Using these, the expectation value  $\langle x \rangle_{T,0}$ , for arbitrary x can be expressed as

$$\langle x \rangle_{T,0} = \frac{\sum_{\{n_p\}} \langle 0, \tilde{n}_p | e^{-H_{\rm ph}/T} x | 0, \tilde{n}_p \rangle}{\sum_{\{n_p\}} \langle 0, \tilde{n}_p | e^{-H_{\rm ph}/T} | 0, \tilde{n}_p \rangle}.$$
(3.24)

Furthermore, we also introduce  $|\mathbf{k}, \tilde{n}_p \rangle \equiv c_{\mathbf{k}}^{\dagger} |0, \tilde{n}_p \rangle$  and  $\mathcal{Z}_p = \sum_{\{n_p\}} \langle 0, \tilde{n}_p | e^{-H_{\text{ph}}/T} |0, \tilde{n}_p \rangle$ .

# **3.2.4.2** Theoretical Framework for the Calculation of the Cumulant Function in the General Case

Starting from Eq. (3.22), and using the fact that  $|0, \tilde{n}_p\rangle$  is an eigenstate of both the full and the phononic Hamiltonian  $H|0, \tilde{n}_p\rangle = H_{\rm ph}|0, \tilde{n}_p\rangle = n_p\omega_0|0, \tilde{n}_p\rangle$  it follows that

$$G_{\mathbf{k}}(t) = \frac{-i\theta(t)}{\mathcal{Z}_p} \sum_{\{n_p\}} e^{i\omega_0 n_p t} e^{-n_p \omega_0/T} \langle 0, \tilde{n}_p | c_{\mathbf{k}} e^{-iHt} c_{\mathbf{k}}^{\dagger} | 0, \tilde{n}_p \rangle.$$
(3.25)

The term  $e^{-iHt}$  can be expressed using the identity that relates two different, but equivalent, forms for the evolution operator in the Dirac picture,

$$e^{iH_{\rm el}t}e^{iH_{\rm ph}t}e^{-iHt} = \hat{T}_t \exp\left[-i\int_0^t dt_1 H_{\rm el-ph}^{(I)}(t_1)\right],$$
(3.26)

giving

$$e^{-iHt} = e^{-iH_{\rm ph}t} e^{-iH_{\rm el}t} \hat{T}_t \exp\left[-i\int_0^t dt_1 H_{\rm el-ph}^{(I)}(t_1)\right].$$
(3.27)

Here,  $H_{\rm el-ph}^{(I)}$  is the electron-phonon interaction part of the Hamiltonian in the Dirac picture and  $\hat{T}_t$  is the time-ordering operator. Using the fact that the purely phononic part  $e^{-iH_{\rm ph}t}$ , and the purely electronic part  $e^{-iH_{\rm el}t}$  can be easily dealth with using

$$\langle 0, \tilde{n}_p | e^{-iH_{\rm ph}t} = e^{-i\omega_0 n_p t} \langle 0, \tilde{n}_p |,$$
 (3.28a)

<sup>&</sup>lt;sup>4</sup>Here, N is the number of sites, that we take to be infinitely large  $N \to \infty$ , in order to get the thermodynamic limit. <sup>5</sup>We say 'arbitrary' because such state is not unique.

$$\langle 0, \tilde{n}_p | c_{\mathbf{k}} e^{-iH_{\rm el}t} = e^{-i\varepsilon_{\mathbf{k}}t} \langle 0, \tilde{n}_p | c_{\mathbf{k}}, \qquad (3.28b)$$

we see that Eq. (3.25) becomes

$$G_{\mathbf{k}}(t) = -\frac{i\theta(t)}{\mathcal{Z}_p} e^{-i\varepsilon_{\mathbf{k}}t} \sum_{\{n_p\}} e^{-n_p\omega_0/T} \left\langle 0, \tilde{n}_p \middle| c_{\mathbf{k}}\hat{T}_t \exp\left[-i\int_0^t dt_1 H_{\mathrm{el-ph}}^{(I)}(t_1)\right] c_{\mathbf{k}}^{\dagger} \middle| 0, \tilde{n}_p \right\rangle$$
(3.29a)

$$\equiv -i\theta(t)e^{-i\varepsilon_{\mathbf{k}}t}\left\langle \hat{T}_{t}e^{-i\int_{0}^{t}dt_{1}H_{\mathrm{el-ph}}^{(I)}(t_{1})}\right\rangle_{T,\mathbf{k}}.$$
(3.29b)

The expressions of the form (3.29b) have been extensively studied in the past. As shown in Eq. (6.10) of Kubo's cumulant paper [117], the expectation value with the time-ordering can be written as

$$\left\langle \hat{T}_{t} e^{-i \int_{0}^{t} dt_{1} H_{\text{el-ph}}^{(I)}(t_{1})} \right\rangle_{T,\mathbf{k}} = \exp\left\langle \hat{T}_{t} e^{-i \int_{0}^{t} dt_{1} H_{\text{el-ph}}^{(I)}(t_{1})} - 1 \right\rangle_{T,\mathbf{k},c} \equiv e^{C_{\mathbf{k}}(t)}, \tag{3.30}$$

giving

$$C_{\mathbf{k}}(t) = \sum_{j=1}^{\infty} \left\langle \hat{T}_t \frac{(-i)^j}{j!} \int_0^t \prod_{m=1}^j dt_m H_{\rm el-ph}^{(I)}(t_m) \right\rangle_{T,\mathbf{k},c}.$$
(3.31)

Therefore, where we finally found the expression for the cumulant function  $C_k(t)$  from Eq. (3.1). The notation  $\langle \dots \rangle_c$  denotes the so-called cumulant average. In general, the cumulant average is defined using the ordinary average, by formally expanding the following expression in the Taylor series with respect to  $\xi_i$  and equating, order by order, the terms on the left- and the right-hand side

$$\left\langle \exp\sum_{j} \xi_{j} X_{j} \right\rangle = \exp\left\langle \left( \exp\sum_{j} \xi_{j} X_{j} \right) - 1 \right\rangle_{c},$$
 (3.32)

where the -1 term on the right-hand side is motivated by the fact that the expectation value of the unity operator is equal to 1. We note that there is actually an analytic formula that relates the cumulant average of any order with the ordinary average [118], but that will not be necessary for our present purposes.

#### **3.2.4.3** Theoretical Framework for the Calculation of the Second-order Cumulant Function

In Sec. 3.2.4.2, everything was exact. Let us now demonstrate that the second-order cumulant from Eq. (3.7) corresponds to the approximation in which only the first two terms in Eq. (3.31) (j = 1 and j = 2 terms) are kept, while everything else is neglected. This is known as the second-order cumulant expansion. To achieve this, we explicitly write out the first two cumulant averages in terms of the ordinary averages

$$\langle X_1 \rangle_c = \langle X_1 \rangle,$$
 (3.33a)

$$\langle X_1 X_2 \rangle_c = \langle X_1 X_2 \rangle - \langle X_1 \rangle \langle X_2 \rangle.$$
 (3.33b)

As we see from Eq. (3.33a), the cumulant average coincides with the ordinary average for j = 1, and hence vanishes when used in Eq. (3.31) due to Wick's theorem. As a consequence, the cumulant average can be simply replaced by the ordinary average in the case of j = 2 term as well; see Eq. (3.33b). Therefore, the second-order cumulant function reads as

$$C_{\mathbf{k}}(t) = -\frac{1}{2} \int_{0}^{t} dt_{1} \int_{0}^{t} dt_{2} \left\langle \hat{T}_{t} c_{\mathbf{k}} H_{\text{el-ph}}^{(I)}(t_{1}) H_{\text{el-ph}}^{(I)}(t_{2}) c_{\mathbf{k}}^{\dagger} \right\rangle_{T,0}.$$
(3.34)

For a straightforward application of Wick's theorem, it is customary to rewrite electron creation and annihilation operators in the Dirac picture. In order not to change the already existing time ordering in

Eq. (3.34), the annihilation operator is expressed in the final time  $c_{\mathbf{k}} = e^{i\varepsilon_{\mathbf{k}}t}c_{\mathbf{k}}^{(I)}(t)$ , while the creation operator is expressed in the initial time  $c_{\mathbf{k}}^{\dagger} = c_{\mathbf{k}}^{\dagger(I)}(0)$ . If we also use the explicit form of  $H_{\rm el-ph}^{(I)}(t)$  from Eq. (3.23c), the Eq. (3.34) becomes

$$C_{\mathbf{k}}(t) = -\frac{g^2}{2N} e^{i\varepsilon_{\mathbf{k}}t} \int_0^t dt_1 \int_0^t dt_2 \left\langle \hat{T}_t c_{\mathbf{k}}^{(I)}(t) \sum_{\mathbf{k_1}, \mathbf{q_1}} c_{\mathbf{k_1}+\mathbf{q_1}}^{\dagger(I)}(t_1) c_{\mathbf{k_1}}^{(I)}(t_1) A_{\mathbf{q_1}}^{(I)}(t_1) \sum_{\mathbf{k_2}, \mathbf{q_2}} c_{\mathbf{k_2}+\mathbf{q_2}}^{\dagger(I)} c_{\mathbf{k_2}}^{(I)}(t_2) A_{\mathbf{q_2}}^{(I)}(t_2) c_{\mathbf{k}}^{\dagger(I)}(0) \right\rangle_{T,0}, \quad (3.35)$$

where we introduced the shorthand notation for the phonon part  $A_q = a_q + a^{\dagger}_{-q}$ . Equation (3.35) is now easily evaluated using Wick's theorem. Contraction between the phonon degrees of freedom gives [1]

$$\left\langle \hat{T}_{t} A_{\mathbf{q_1}}^{(I)}(t_1) A_{\mathbf{q_2}}^{(I)}(t_2) \right\rangle = \delta_{\mathbf{q}_1, -\mathbf{q}_2} i D(t_1 - t_2),$$
(3.36)

where  $iD(t_1 - t_2) = (n_{ph} + 1)e^{-i\omega_0|t_1 - t_2|} + n_{ph}e^{i\omega_0|t_1 - t_2|}$  is the phonon propagator, while  $n_{ph} = 1/(e^{\omega_0/T} - 1)$  is the Bose factor. Since we are working in the limit of vanishing electron density (single electron in a band), the contraction between the electron creation and annihilation operators does not have a hole part, and hence reads as

$$\left\langle \hat{T}_t c_{\mathbf{k}}^{(I)}(t_1) c_{\mathbf{q}}^{\dagger(I)}(t_2) \right\rangle = \delta_{\mathbf{k},\mathbf{q}} \ e^{-i\varepsilon_{\mathbf{k}}|t_1-t_2|} \theta(t_1-t_2).$$
(3.37)

Taking all of this into account, Eq. (3.35) simplifies

$$C_{\mathbf{k}}(t) = -\frac{g^2}{2N} \sum_{\mathbf{q}} \int_0^t dt_1 \int_0^t dt_2 e^{i(\varepsilon_{\mathbf{k}} - \varepsilon_{\mathbf{q}})|t_2 - t_1|} iD(t_2 - t_1).$$
(3.38)

We can get rid of the absolute value by noticing that the contributions for  $t_2 > t_1$  and for  $t_2 < t_1$  are equal. It is thus sufficient to restrict ourselves to  $t_2 > t_1$  and multiply everything by 2. Also, the expression can be further simplified if we use

$$e^{i(\varepsilon_{\mathbf{k}}-\varepsilon_{\mathbf{q}}\pm\omega_{0})(t_{2}-t_{1})} = \int_{-\infty}^{\infty} d\omega e^{-i\omega(t_{2}-t_{1})}\delta(\omega+\varepsilon_{\mathbf{k}}-\varepsilon_{\mathbf{q}}\pm\omega_{0})$$

Then, the whole q dependence is inside the Dirac delta function, which in combination with the summation over q gives

$$\sum_{\mathbf{q}} \delta(\omega + \varepsilon_{\mathbf{k}} - \varepsilon_{\mathbf{q}} \pm \omega_0) = N\rho(\omega + \varepsilon_{\mathbf{k}} \pm \omega_0), \qquad (3.39)$$

where  $\rho$  is the density of states. It is now straightforward to show that Eq. (3.38) reduces to

$$C_{\mathbf{k}}(t) = g^2 \int_{-\infty}^{\infty} d\omega \frac{e^{-i\omega t} + i\omega t - 1}{\omega^2} \left[ (n_{ph} + 1)\rho(\omega + \varepsilon_{\mathbf{k}} - \omega_0) + n_{ph}\rho(\omega + \varepsilon_{\mathbf{k}} + \omega_0) \right].$$
(3.40)

This expression can be rewritten in terms of the Migdal self-energy (see Eq. (2.28))

$$C_{\mathbf{k}}(t) = \frac{1}{\pi} \int_{-\infty}^{\infty} d\omega \frac{|\mathrm{Im}\Sigma^{\mathrm{MA}}(\omega + \varepsilon_{\mathbf{k}})|}{\omega^2} (e^{-i\omega t} + i\omega t - 1), \qquad (3.41)$$

where we used the analytic property of self-energy  $Im\Sigma < 0$ .

**Remark 16.** We note that the cumulant expansion method that we have now presented is analogous to the linked cluster expansion for the thermodynamic potential F in statistical mechanics. This is a consequence of the same mathematical form of  $C_{\mathbf{k}}(t) = \ln (G_{\mathbf{k}}(t)/G_{\mathbf{k},0}(t))$  and  $F = \ln(Z/Z_0)$ , where Z and  $Z_0$  are the partition function of the full and noninteracting theories.

# **3.3 Second-Order Cumulant Expansion for the Holstein Model:** Implementation and Basic Properties

### **3.3.1** Cumulant Function in the Holstein Model

From now on we exclusively concentrate on the Holstein model, on a hypercubic lattice in d dimensions, in the thermodynamic limit  $N \to \infty$ . The expression for the cumulant function, as seen from Eqs. (3.14) and (3.12), is related to the inverse Fourier transform of  $\text{Im}\Sigma^{\text{MA}}(\omega)$ , which in turn is completely determined by the inverse Fourier transform of the density of states  $\hat{\rho}(t)$ ; see Eq. (2.28) from Part I. The latter admits a closed-form solution<sup>6</sup>

$$\hat{\rho}(t) = \int_{-\infty}^{\infty} \frac{d\omega e^{-i\omega t}}{(2\pi)^{d+1}} \int_{[0,2\pi)^d} d^d \mathbf{k} \,\delta\left(\omega + 2t_0 \sum_{j=1}^d \cos k_j\right) \\
= \frac{1}{2\pi} \left(\frac{1}{2\pi} \int_0^{2\pi} dk e^{2it_0 t \cos k}\right)^d = \frac{J_0(2t_0 t)^d}{2\pi}, \tag{3.42}$$

where  $J_0$  is the Bessel function of the first kind of order zero. Hence, Eqs. (3.14),(3.12), (2.28) from Part I, and (3.42) imply that the cumulant function can be written as

$$C_{\mathbf{k}}(t) = -g^2 \int_0^t dx (t-x) i D(x) e^{ix\varepsilon_{\mathbf{k}}} J_0(2t_0 x)^d,$$
(3.43)

where  $iD(t) = (n_{\rm ph} + 1)e^{-i\omega_0 t} + n_{\rm ph}e^{i\omega_0 t}$  is the phonon propagator in real time (for t > 0).

In Fig. 3.1 we illustrate the cumulant function, as well as the corresponding Green's function and spectral function. Figs. 3.1(a) and 3.1(b) show the second derivative of the cumulant

$$\frac{d^2 C_{\mathbf{k}}(t)}{dt^2} = -g^2 i D(t) e^{it\varepsilon_{\mathbf{k}}} J_0(2t_0 t)^d, \text{ for } d = 1,$$
(3.44)

in order to demonstrate the rapid oscillations that are also present in the cumulant itself. These are not easily observed by inspecting  $C_{\mathbf{k}}(t)$  directly, as the linear behavior dominates for large times. We observe that the k = 0 and  $k = \pi$  results possess an oscillating envelope with period  $2\pi/\omega_0$ , while intermediate momenta have a much less regular structure. This can have direct consequences on the spectral functions, as the satellite peaks are expected to be at a distance  $\omega_0$  from each other. To be more explicit, oscillating envelopes suggest that there is a much higher chance for the occurrence of satellite peaks near the bottom ( $k \approx 0$ ) and the top ( $k \approx \pi$ ) of the band, than otherwise. However, that does not guarantee that the satellite peaks will in fact occur. Figure 3.1(c) shows that  $\operatorname{Re}C_{\mathbf{k}}(t)$  is declining faster for k > 0 than for k = 0. As a consequence,  $e^{C_{\mathbf{k}}(t)}$  in Fig. 3.1(d) attenuates slower for k = 0, having enough time to complete a full period, while  $k = \pi$  results are reminiscent of an overdamped oscillator. A similar, although much less evident, effect can be seen in the Green's function itself; see Fig. 3.1(e). This is why the  $k = \pi$  spectral function in Fig. 3.1(f) has a simple one-peak shape, while only the k = 0 result captures one small satellite peak.

From a numerical point of view, Eq. (3.43) is treated using Levin's collocation method [119], which is reviewed in Appendix B. It provides a controlled, accurate, and numerically efficient way to integrate the product of trigonometric, Bessel, and some slowly-varying function. This approach avoids using a dense *t*-grid, which would otherwise be required, as the subintegral function in Eq. (3.43) has the same type of rapid oscillations present in  $d^2C_k(t)/dt^2$ .

<sup>&</sup>lt;sup>6</sup>We note that this derivation is completely analogous to the one presented in Eq. (1.113), with the only difference being that the noninteracting dispersion relation now reads as  $\varepsilon_{\mathbf{k}} = -2t_0 \sum_{j=1}^d \cos k_j$ .

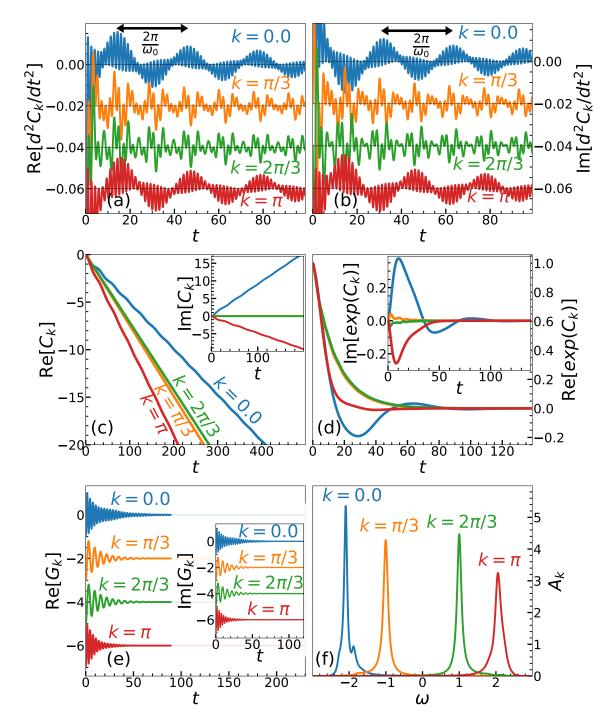


Figure 3.1: The cumulant, Green's and spectral function on the example of the one-dimensional Holstein model with the following values of the model parameters:  $\omega_0 = 0.2$ , g = 0.2, T = 0.3 and  $t_0 = 1$ .

## 3.3.2 Lifetime

Another question of practical importance is how long should we propagate the cumulant function in real-time until the corresponding Green's function attenuates. A rough estimate of such quantity is given by the quasiparticle lifetime  $\tau_{\mathbf{k}}$ . The lifetime is determined as  $\tau_{\mathbf{k}} = 1/(2|\mathrm{Im}\tilde{E}_{\mathbf{k}}|)$ , where  $\tilde{E}_{\mathbf{k}}$  is given by Eq. (3.20), and the self-energy is taken in the Migdal approximation (see Eq. (2.28) from Part I)

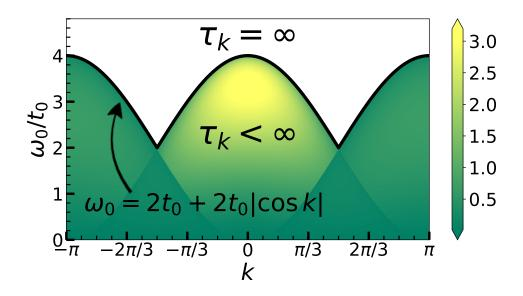


Figure 3.2: Quasiparticle lifetime  $\tau_{\mathbf{k}}$  in the CE method for  $T/t_0 = 2$  and  $g/t_0 = 1$ .

$$\tau_{\mathbf{k}}^{-1} = 2|\mathrm{Im}\tilde{E}_{\mathbf{k}}| = 2g^2 \frac{\theta(4t_0^2 - (\varepsilon_{\mathbf{k}} - \omega_0)^2)}{\sqrt{4t_0^2 - (\varepsilon_{\mathbf{k}} - \omega_0)^2}} (n_{\mathrm{ph}} + 1) + 2g^2 \frac{\theta(4t_0^2 - (\varepsilon_{\mathbf{k}} + \omega_0)^2)}{\sqrt{4t_0^2 - (\varepsilon_{\mathbf{k}} + \omega_0)^2}} n_{\mathrm{ph}}.$$
 (3.45)

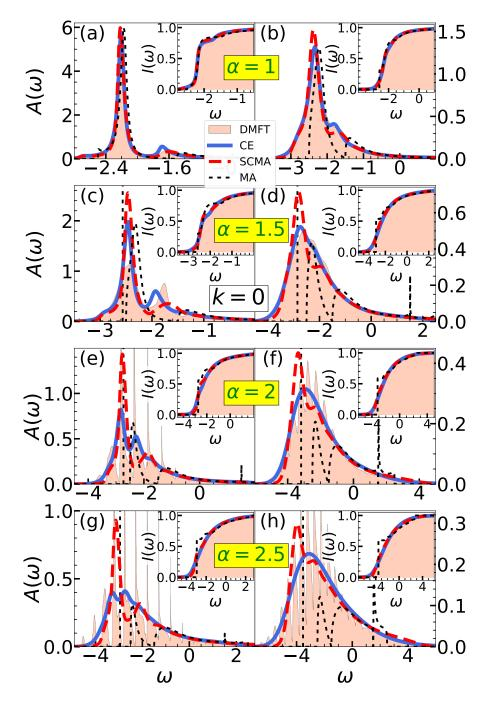
This is illustrated in Fig. 3.2. We observe that there is a considerable part of the parameter space where the lifetime is infinite, which means that the corresponding Green's function never attenuates. This occurs for  $\omega_0 > 2t_0 + 2t_0 |\cos k|$  in the case of finite temperatures, and for  $\omega_0 > 4t_0 \sin^2 k/2$  in the T = 0 case. In these regimes, one could presume that this is reflected in the spectral functions through the appearance of Dirac delta peaks, which is not expected at finite temperatures. This illustrates one of the limitations of this method.

# **3.4 Spectral Functions**

In this section, we present the CE spectral functions of the 1D Holstein model. The DMFT is used as a reliable benchmark, while MA and SCMA represent the main competitors and alternatives to the CE method. Sec. 3.4.1 shows the results for k = 0, whereas heat plots and the  $k = \pi$  results are shown in Sec. 3.4.2. High-temperature spectral functions and spectral sum rules are presented in Sec. 3.4.3. The behavior near the atomic limit is discussed in Sec. 3.4.4. In these sections, we present only the results for  $\omega_0 = 0.5$ , while the results for other phonon frequencies and various momenta are shown in Sec. 3.7. Furthermore, we also calculate the 2D spectral functions, but these results will be postponed until Sec. 3.6.

## **3.4.1** Low and Intermediate Temperatures for k = 0

In the weak-coupling limit  $\alpha \rightarrow 0$ , all these approximate methods (DMFT, CE, SCMA, MA) provide accurate results. In Fig. 3.3 we investigate how far from this strict limit each of our methods continues to give reasonably accurate spectral functions. In Fig. 3.3(a), we see that for  $\alpha = 1$  all methods correctly capture the QP peak, which dominates in the structure of the spectrum. The MA satellite peak is slightly shifted towards higher frequencies, which becomes significantly more pronounced at higher temperatures; see Fig. 3.3(b). The limitations of the MA become more obvious for stronger couplings, where even the position and the weight of the QP peak are inaccurate; see Figs. 3.3(c)– 3.3(h).



**Figure 3.3:** Spectral functions for  $t_0 = 1$ ,  $\omega_0 = 0.5$  and k = 0. In the left panels T = 0.3, while T = 0.7 in the right panels. Insets show the integrated spectral weights  $I_{\mathbf{k}}(\omega) = \int_{-\infty}^{\omega} A_{\mathbf{k}}(\nu) d\nu$ .

While the QP properties of the CE and SCMA seem to be quite similar if  $\alpha$  is not too large, some difference in satellite peaks is already visible in Figs. 3.3(b) and 3.3(c). Figure 3.3(c) shows that SCMA gives broader satellites than the DMFT benchmark, whereas CE slightly underestimates the position of the satellite. Neither CE nor SCMA can be characterized as distinctly better in this regime. On the other hand, Figs. 3.3(e) and 3.3(g) display a clear advantage of the CE. We see that it captures rather well the most distinctive features of the solutions, which are the first few satellites. This is not the case for SCMA.

Figures 3.3(f) and 3.3(h) demonstrate that the CE gives a rather quick crossover toward the hightemperature limit, as it predicts a simple broad one-peak structure for the spectral function already for T = 0.7. This large difference between the spectral functions for  $T_1 = 0.3$  and  $T_2 = 0.7$  can be understood by examining the ratio of their corresponding lifetimes  $\tau(T_1)/\tau(T_2) = n_{\rm ph}(T_2)/n_{\rm ph}(T_1) \approx$ 8.5. This implies that  $\operatorname{Re}C_{\mathbf{k}}(t)$  for T = 0.7 has a much steeper slope as a function time, which suppresses the appearance of satellites, as explained in Sec. 3.3.

**Remark 17.** Once again, we emphasize that the role of the DMFT is to help us decide whether CE or MA/SCMA gives more accurate results. It is not expected that a simple method like CE could outperform the nonperturbative DMFT, which is why some even more sophisticated method (like HEOM) was not included in the comparison. Furthermore, since the CE is built upon MA (see Eq. (3.7)), the very use of the CE needed to be justified by showing that it gives more reliable predictions than MA. Our k = 0 results demonstrate a much greater superiority of the CE (compared to MA) than one could have initially anticipated. We checked that the same conclusions hold true even for other momenta<sup>7</sup> and parameter regimes as well. Since MA gives vastly different results for stronger  $\alpha$ , due to clarity, in the subsequent figures showcasing spectral functions, MA will be mostly omitted<sup>8</sup> and our discussion will be mainly focused on comparing the quality of CE and SCMA methods. However, it should be noted that such a comparison is not completely fair, due to the fact that SCMA uses a self-consistent loop, while CE is a one-shot method.

#### **3.4.2** Low and Intermediate Temperatures for $k \neq 0$

To proceed with the analysis of the CE we want to answer:

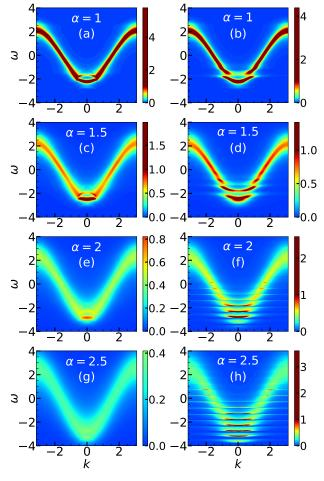
- Whether the conclusions that we reached for k = 0 can be carried over to other momenta as well?
- Does CE continue to be better than SCMA at much higher temperatures?

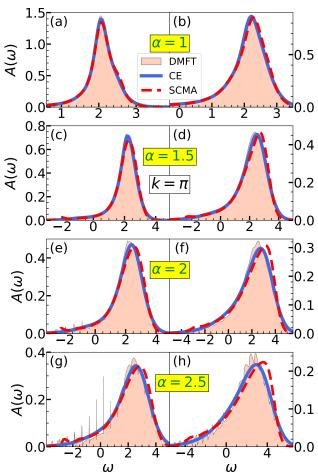
The first question is answered in Fig. 3.4, where we compare CE and DMFT heat plots. Figures 3.4(a) and 3.4(b) demonstrate that CE results are quite reminiscent of the DMFT results for  $\alpha = 1$ , even at non-zero momenta. The same conclusion holds for weaker couplings as well. On the other hand, there are differences between the results for somewhat stronger coupling  $\alpha = 1.5$ , as shown in Figs. 3.4(c) and 3.4(d). While the polaron bands in both of these figures are convex, the CE predicts the first satellite to be concave, unlike the DMFT. In other words, CE predicts that the distance between the polaron peak and the satellites decreases, as we increase the momentum. This is counterintuitive, as the satellites are perceived as the QP that absorbed or emitted a phonon, which should consequently be just at energy distance  $\omega_0$  apart. These limitations of the CE are much more pronounced for stronger electron-phonon couplings. While the DMFT solution in Figs. 3.4(f) and 3.4(h) exhibits a series of distinct bands, Figs. 3.4(e) and 3.4(g) demonstrate that the polaron and the satellite bands of the CE merge into a single band at higher momenta. However, the most noticeable feature here is the fact that the CE is too smeared, as if the temperature is too high. This is a consequence of the fact that the lifetime in Eq. (3.45) scales as  $\tau_{\mathbf{k}} \sim 1/g^2$ .

While the heat maps reveal noticeable discrepancies between the DMFT and CE for  $k \neq 0$ , it seems that these differences are much less pronounced around  $k = \pi$ . A more detailed comparison is presented in Fig. 3.5 that shows the results for the same regimes as in Fig. 3.3. The DMFT solution in Figs. 3.5(a)-3.5(d) shows that the main feature of the spectral function is a single broad peak for  $\alpha \leq 1.5$ , which is in agreement with the CE results. This is also the case for the SCMA, although we observe a slight tendency of the main peak to lean toward higher frequencies at higher temperatures. For larger interaction strengths, CE cannot fully reproduce the sharp peaks at lower frequencies of

<sup>&</sup>lt;sup>7</sup>It should be noted that k = 0 results are the most important for the mobility and optical conductivity predictions in systems with low concentration of charge carriers, which we are interested in. The comparison of mobility predictions of different methods is shown in Sec. 3 of Part III.

<sup>&</sup>lt;sup>8</sup>Some additional MA spectral functions will be showed in Sec. 3.7, while MA quasiparticle properties are briefly discussed in Sec. 3.5,





**Figure 3.4:** Heat maps of  $A_{\mathbf{k}}(\omega)$  for  $t_0 = 1$ ,  $\omega_0 = 0.5$  and T = 0.3. In the left panels, we present CE results, while the DMFT benchmark is presented in the right panel. All plots use the same color coding.

Figure 3.5: Spectral functions for  $t_0 = 1$ ,  $\omega_0 = 0.5$  and  $k = \pi$ . In the left panels T = 0.3, while T = 0.7 in the right panels.

the low-temperature spectral function or the fine structure of the main peak at higher temperatures; see Figs. 3.3(e)-3.3(h). Similarly, CE misses the quasiparticle peak as well, situated at low energy, although it is typically tiny and not (clearly) visible in Figs. 3.5(a)-3.5(h); see Appendix C in Ref. [87].

Overall, we find that the CE gives the most accurate results for k = 0 and  $k = \pi$  and that it is less accurate for other momenta. Although it cannot fully reproduce a tiny quasiparticle peak for  $k = \pi$ , it describes well a wide single-peak structure, which is the most prominent feature of the spectrum. A much larger discrepancy for  $k = \pi$ , between the CE and a reliable benchmark, was reported in Ref. [116], by examining the system on a finite lattice system with N = 6. However, in Appendix C of Ref. [87] we examined the same parameter regime as in Ref. [116] and showed that these discrepancies are significantly reduced in the thermodynamic limit.

### 3.4.3 Spectral Functions at High Temperatures and Spectral Sum Rules

In Fig. 3.6 we show CE, SCMA, and DMFT spectral functions at high temperatures, for the same electron-phonon couplings as in Figs. 3.3 and 3.5. We see that CE performs very well, both for k = 0 and  $k = \pi$ . There are only small discrepancies at stronger interactions (see, e.g., Fig. 3.6(c)). In contrast, the SCMA solution gets tilted relative to the DMFT and CE. In addition, it poorly reproduces the low-frequency part of the spectrum. It is not obvious whether the CE method is exact in the high-

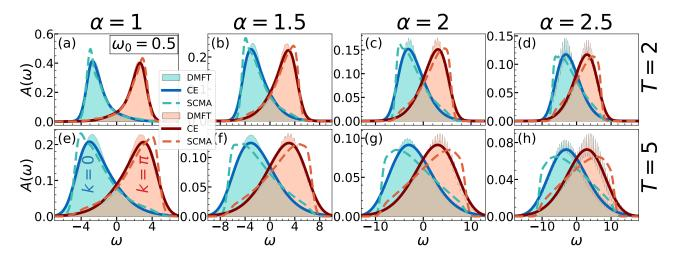


Figure 3.6: High-temperature CE, DMFT, and SCMA spectral functions in 1D for  $t_0 = 1$ ,  $\omega_0 = 0.5$ , and  $k = 0, \pi$ .

temperature limit  $T \to \infty$ . As we now demonstrate, this can be answered by examining the spectral sum rules

In Sec. 2.4 of Part I we showed how the exact *n*-th spectral sum rule  $\mathcal{M}_n(\mathbf{k})$  is calculated in theory, while the specific expressions for  $0 \le n \le 8$  were listed in Sec. 2.3. Let us now calculate the spectral sum rules within the CE method. To do so, we first define an auxiliary quantity

$$\mathcal{N}_{n}^{\text{CE}}(\mathbf{k}) = \int_{-\infty}^{\infty} A_{\mathbf{k}}^{\text{CE}}(\omega + \varepsilon_{\mathbf{k}})\omega^{n}d\omega.$$
(3.46)

Using Eq. (3.15), we expand this quantity as follows

$$\mathcal{N}_{n}^{\mathrm{CE}}(\mathbf{k}) = \int_{-\infty}^{\infty} \frac{d\omega}{\pi} \omega^{n} \mathrm{Re} \int_{0}^{\infty} e^{i\omega t} e^{C_{\mathbf{k}}(t)} = \frac{1}{\pi} \mathrm{Re} \int_{0}^{\infty} dt e^{C_{\mathbf{k}}(t)} \int_{-\infty}^{\infty} d\omega \omega^{n} e^{i\omega t}$$
$$= \frac{1}{\pi} \mathrm{Re} \int_{0}^{\infty} dt e^{C_{\mathbf{k}}(t)} \frac{1}{i^{n}} \left(\frac{d}{dt}\right)^{n} \int_{-\infty}^{\infty} d\omega e^{i\omega t} = \frac{(-i)^{n}}{\pi} \mathrm{Re} \int_{0}^{\infty} dt e^{C_{\mathbf{k}}(t)} 2\pi \delta^{(n)}(t)$$
$$= \mathrm{Re} \left[ i^{n} \left(\frac{d}{dt}\right)^{n} e^{C_{\mathbf{k}}(t)} \right] \Big|_{t=0}.$$
(3.47)

If we now go back to Eq. (3.46) and use a substitution  $\omega \to \omega - \varepsilon_k$  we get

$$\mathcal{N}_{n}^{\mathrm{CE}}(\mathbf{k}) = \int_{-\infty}^{\infty} (\omega - \varepsilon_{\mathbf{k}})^{n} A_{\mathbf{k}}^{\mathrm{CE}}(\omega) d\omega = \int_{-\infty}^{\infty} d\omega A_{\mathbf{k}}^{\mathrm{CE}}(\omega) \sum_{m=0}^{n} \binom{n}{m} \omega^{n-m} (-\varepsilon_{\mathbf{k}})^{m}$$
$$= \mathcal{M}_{n}^{\mathrm{CE}}(\mathbf{k}) + \sum_{m=1}^{n} \binom{n}{m} (-\varepsilon_{\mathbf{k}})^{m} \mathcal{M}_{n-m}^{\mathrm{CE}}(\mathbf{k})$$
(3.48)

Moving the term with the sum to the left-hand side, and using Eq. (3.47), we obtain

$$\mathcal{M}_{n}^{\mathrm{CE}}(\mathbf{k}) = \mathrm{Re}\left[i^{n}\left(\frac{d}{dt}\right)^{n}e^{C_{\mathbf{k}}(t)}\right]\Big|_{t=0} - \sum_{m=1}^{n}\binom{n}{m}(-\varepsilon_{\mathbf{k}})^{m}\mathcal{M}_{n-m}^{\mathrm{CE}}(\mathbf{k}).$$
(3.49)

This can be easily evaluated for arbitrary n using recursion and Eqs. (3.8) and (3.44). In fact, the following relation (which follows from Eq. (3.44)) makes this even easier

$$\frac{d^{2+n}C_{\mathbf{k}}(t)}{dt^{2+n}}\bigg|_{t=0} = -g^2(n_{\rm ph}+1)\left[i(\varepsilon_{\mathbf{k}}-\omega_0)\right]^n {}_2F_1(\frac{1-n}{2},-\frac{n}{2};1;\frac{4t_0^2}{(\varepsilon_{\mathbf{k}}-\omega_0)^2})$$

$$-g^{2}n_{\rm ph}\left[i(\varepsilon_{\mathbf{k}}+\omega_{0})\right]^{n}{}_{2}F_{1}(\frac{1-n}{2},-\frac{n}{2};1;\frac{4t_{0}^{2}}{(\varepsilon_{\mathbf{k}}+\omega_{0})^{2}}),\tag{3.50}$$

where  ${}_{2}F_{1}$  is the hypergeometric function. However, since we are interested in only the first few sum rules, the general expression in Eq. (3.50) is not necessary.

The first five  $(0 \le n \le 4)$  sum rules read as:

$$\mathcal{M}_0^{\rm CE}(\mathbf{k}) = 1, \tag{3.51a}$$

$$\mathcal{M}_1^{\rm CE}(\mathbf{k}) = \varepsilon_{\mathbf{k}},\tag{3.51b}$$

$$\mathcal{M}_2^{\text{CE}}(\mathbf{k}) = \varepsilon_{\mathbf{k}}^2 + (2n_{\text{ph}} + 1)g^2, \qquad (3.51c)$$

$$\mathcal{M}_{3}^{\text{CE}}(\mathbf{k}) = \varepsilon_{\mathbf{k}}^{3} + g^{2}\omega_{0} + 2g^{2}(2n_{\text{ph}} + 1)\varepsilon_{\mathbf{k}}, \qquad (3.51d)$$

$$\mathcal{M}_{4}^{\text{CE}}(\mathbf{k}) = \varepsilon_{\mathbf{k}}^{4} + 2g^{2}\varepsilon_{\mathbf{k}}\omega_{0} + g^{2}(2n_{\text{ph}} + 1)(2t_{0}^{2} + 3\varepsilon_{\mathbf{k}}^{2} + \omega_{0}^{2}) + 3g^{4}(2n_{\text{ph}} + 1)^{2}.$$
 (3.51e)

All of these coincide with the exact sum rules from Eq. (2.15). However, for n = 5, we find that

$$\mathcal{M}_5^{\text{CE}}(\mathbf{k}) = \mathcal{M}_5(\mathbf{k}) - 2g^4 \varepsilon_{\mathbf{k}} (2n_{\text{ph}} + 1)^2, \qquad (3.52)$$

where  $\mathcal{M}_5(\mathbf{k})$  is the exact result which is given by Eq. (2.15f). Since  $g^4 \varepsilon_{\mathbf{k}} (2n_{\rm ph} + 1)^2$  is the leading order term (with respect to T) in the high-temperature limit, we conclude that CE cannot be exact when  $T \to \infty$ .

**Remark 18.** To make this analysis more complete, we note that the SCMA gives correct sum rules only for  $n \leq 3$ ; see Sec. 2.3.3 or Ref. [72]. On the other hand, we numerically checked that the DMFT results are in agreement with the sum rules for  $0 \leq n \leq 8$  in Appendix F.

#### 3.4.4 Atomic Limit

The CE and the exact spectral sum rule in Eq. (3.52) coincide when  $g \to 0$  or  $t_0 \to 0$  (which means that  $\varepsilon_{\mathbf{k}} \to 0$ ). These correspond to the weak coupling and the atomic limits, respectively. It turns out that the CE is actually exact in both of these limits. In this section, we prove this for the atomic limit, while for the weak coupling limit this follows by construction from Eqs. (3.1), (3.7) and (2.28) of Part I.

In the atomic limit ( $t_0 = 0$ ) Eq. (3.43) greatly simplifies, since  $J_0(2t_0t) = J_0(0) = 1$ , so the cumulant function can be evaluated exactly<sup>9</sup>

$$C(t) = \alpha^2 (-2n_{\rm ph} - 1 + it\omega_0 + iD(t)).$$
(3.53)

If we express the phonon propagator iD(t), given below Eq. (3.43), as

$$iD(t) = 2\sqrt{N(N+1)}\cos\left[\omega_0\left(t+\frac{i}{2T}\right)\right],\tag{3.54}$$

then the Green's function in the time domain reads as

$$G_{\mathbf{k}}(t) = -i\theta(t)e^{-\alpha^{2}(2N+1)}e^{i\alpha^{2}\omega_{0}t}e^{2\alpha^{2}\sqrt{N(N+1)}\cos\left[\omega_{0}\left(t+\frac{i}{2T}\right)\right]}.$$
(3.55)

To obtain the corresponding spectral function, we first need to do a Fourier transform which would be straightforward if the last exponential in the above equation was expressed in a plane wave representation. This can be achieved using the so-called modified Jacobi-Anger identity, which we formulate as a lemma:

<sup>&</sup>lt;sup>9</sup>In the atomic limit there is no k dependence, so we denote the cumulant function as C(t) instead of  $C_{\mathbf{k}}(t)$ .

**Lemma 1.** For arbitrary  $z, \theta \in \mathbb{C}$ , it holds that

$$e^{z\cos\theta} = \sum_{l=-\infty}^{\infty} I_l(z)e^{-il\theta},$$
(3.56)

where  $I_l$  are the modified Bessel function of the first kind.

*Proof.* Let us use the Euler representation of  $\cos \theta$ , and the Taylor expansion of the exponential function

$$e^{z\cos\theta} = \exp\left[z\frac{e^{i\theta} + e^{-i\theta}}{2}\right] = e^{\frac{1}{2}ze^{i\theta}}e^{\frac{1}{2}ze^{-i\theta}} = \sum_{m=0}^{\infty}\frac{1}{m!}\left(\frac{z}{2}\right)^{m}e^{im\theta}\sum_{n=0}^{\infty}\frac{1}{n!}\left(\frac{z}{2}\right)^{n}e^{-in\theta}$$
$$= \sum_{m=0}^{\infty}\sum_{n=0}^{\infty}\frac{1}{m!n!}\left(\frac{z}{2}\right)^{m+n}e^{i(m-n)\theta}.$$
(3.57)

Using the substitution<sup>10</sup> l = m - n, we obtain

$$e^{z\cos\theta} = \sum_{l=-\infty}^{\infty} \sum_{\substack{n=0\\ =I_l(z)}}^{\infty} \frac{1}{(n+l)!n!} \left(\frac{z}{2}\right)^{2n+l} e^{il\theta} = \sum_{l=-\infty}^{\infty} I_l(z)e^{il\theta},$$
(3.58)

where we recognized a series representation for the modified Bessel function of the first kind [120]. Since the previous expression remains valid for arbitrary z and  $\theta$ , we can use a substitution  $\theta \rightarrow -\theta$  to obtain a slightly more convenient form for us

$$e^{z\cos\theta} = \sum_{l=-\infty}^{\infty} I_l(z)e^{-il\theta}.$$
(3.59)

Now, the plane wave representation of the last exponential in Eq. (3.55) is directly obtained using Eq. (3.59) with  $z = 2\alpha^2 \sqrt{N(N+1)} \cos \left[\omega_0 \left(t + \frac{i}{2T}\right)\right]$  and  $\theta = \omega_0 \left(t + \frac{i}{2T}\right)$ , giving

$$e^{2\alpha^2 \sqrt{n_{\rm ph}(n_{\rm ph}+1)} \cos\left[\omega_0\left(t+\frac{i}{2T}\right)\right]} = \sum_{l=-\infty}^{\infty} I_l\left(2\alpha^2 \sqrt{n_{\rm ph}(n_{\rm ph}+1)}\right) e^{-il\omega_0 t} e^{\frac{l\omega_0}{2T}},\tag{3.60}$$

The spectral function is now directly obtained and reads as

$$A(\omega) = e^{-\alpha^2 (2n_{\rm ph}+1)} \sum_{l=-\infty}^{\infty} I_l \left( 2\alpha^2 \sqrt{n_{\rm ph}(n_{\rm ph}+1)} \right) e^{\frac{l\omega_0}{2T}} \delta(\omega + \alpha^2 \omega_0 - l\omega_0).$$
(3.61)

In the limit  $T \to 0$ , the terms for l < 0 are vanishing, while the rest of the expression can be simplified using

$$e^{\frac{l\omega_0}{2T}} = \left(\frac{n_{\rm ph}+1}{n_{\rm ph}}\right)^{\frac{l}{2}}, \text{ and } I_l(x) \approx \frac{x^l}{2^l l!} \text{ as } x \to 0,$$
(3.62)

as follows

$$I_l \left( 2\alpha^2 \sqrt{n_{\rm ph}(n_{\rm ph}+1)} \right) e^{\frac{l\omega_0}{2T}} \approx \frac{\left( 2\alpha^2 \sqrt{n_{\rm ph}(n_{\rm ph}+1)} \right)^l}{2^l l!} \left( \frac{n_{\rm ph}+1}{n_{\rm ph}} \right)^{\frac{l}{2}} \rightarrow \frac{\alpha^{2l}}{l!} \text{ as } T \rightarrow 0.$$
 (3.63)

 $^{10}l$  goes from  $-\infty$  to  $\infty$ 

As a result, Eq. (3.61) simplifies in the  $T \rightarrow 0$  limit, and we obtain

$$A(\omega) = e^{-\alpha^2} \sum_{l=0}^{\infty} \frac{\alpha^{2l}}{l!} \delta(\omega + \omega_0(\alpha^2 - l)).$$
(3.64)

We see that Eqs.(3.61) and (3.64) coincide with the exact results; see Eqs.(2.29) and (2.21). Therefore, this completes the proof that CE is exact in the atomic limit.  $\Box$ 

**Remark 19.** As we already proved in Sec. 2.4.3, the SCMA does not provide good results in the atomic limit. This is another advantage of the CE method compared to the SCMA.

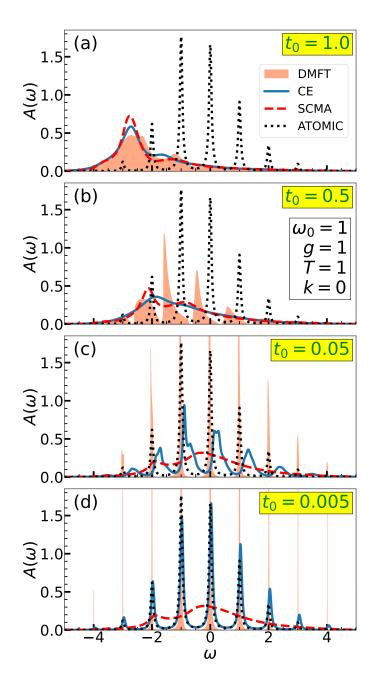


Figure 3.7: CE, DMFT, and SCMA spectral functions close to the atomic limit. Here, we use artificial Lorentzian broadening with half-width set to  $\eta = 0.05$ .

While the CE is exact in the atomic limit ( $t_0 = 0$ ), it is not immediately obvious how far from this limit it continues to give reliable results. This is why we now examine the regimes with small hopping

parameter  $t_0$ . Since the lifetime is infinitely large in some of these regimes (see Fig. 3.2), we introduce artificial attenuation  $\eta$  for the Green's function in real-time by making a replacement  $G(t) \rightarrow G(t)e^{-\eta t}$ . The results are presented in Fig. 3.7. As always, the DMFT represents a reliable benchmark, while the dotted line is the analytic solution at the atomic limit ( $t_0 = 0$ ), determined by Eq. (3.61), where the Dirac delta functions have been replaced by Lorentzians of half-width  $\eta$ . It is used as a measure to see how far the regime we are examining is from the exact atomic limit. In Fig. 3.7(a), we see that DMFT, SCMA, and CE spectral functions are in agreement. This regime is quite far from the atomic limit, as indicated by the dotted line. Figure 3.7(b) shows that the DMFT spectral function already consists of a series of peaks for  $t_0 = 0.5$ , while the CE and SCMA spectral functions are too flattened out. While the CE solution significantly improved in Fig. 3.7(c), it is still not giving satisfactory results, even though the DMFT suggests that we are already close to the atomic limit. Only for  $t_0 \leq 0.005$  does the CE solution give accurate results; see Fig. 3.7(d). However, this is practically already at the atomic limit. It is interesting to note that while both the DMFT and the CE are exact in the weak-coupling and in the atomic limit, their behavior in other regimes can be quite different.

# **3.5 Quasiparticle Properties**

We now investigate the quasiparticle properties obtained from the CE method and compare them extensively to the results obtained from the DMFT and SCMA. We note that the lifetime within the CE was already studied in Sec. 3.3.2, so we supplement that study here with the results for the ground state energy and the effective mass. Here we show the results in one, two, and three dimensions.

### **3.5.1** Ground State Energy

#### 3.5.1.1 Analytical Results

The polaron band dispersion  $E_{p,k}$  within the CE is given by the real part of Eq. (3.20), where the self-energy is taken in the Migdal approximation

$$E_{p,\mathbf{k}} = \varepsilon_{\mathbf{k}} + \operatorname{Re}\Sigma^{\mathrm{MA}}(\varepsilon_{\mathbf{k}}).$$
(3.65)

Since we deal with a single electron in the band, the ground state energy  $E_p$  is given by  $E_{p,k=0}$  evaluated at zero temperature. In the one-dimensional case,  $E_p$  is straightforwardly evaluated using Eq. (2.23) and reads as follows

$$E_p^{1D} = -2t_0 - \frac{\alpha^2 \omega_0^2}{\sqrt{\omega_0^2 + 4\omega_0 t_0}}.$$
(3.66)

For the expression in higher dimensions, we use Eq. (2.28) which holds in any number of dimensions. At T = 0, it reads as

$$Im\Sigma^{MA}(\omega) = -\pi \alpha^2 \omega_0^2 \rho(\omega - \omega_0).$$
(3.67)

The real part of  $\Sigma^{MA}(\omega)$ , which we are interested in, is obtained using the Kramers-Kronig relation

$$\operatorname{Re}\Sigma^{\mathrm{MA}}(\omega) = \pi \alpha^2 \omega_0^2 \mathcal{H}[\rho](\omega - \omega_0), \qquad (3.68)$$

where  $\mathcal{H}[\rho](\omega) = \mathcal{P} \int_{-\infty}^{\infty} \frac{d\nu}{\pi} \frac{\rho(\nu)}{\omega - \nu}$  is the Hilbert transform of the density of states  $\rho(\omega)$  and  $\mathcal{P}$  is the Cauchy principle value. The evaluation of the Hilbert transform may be reduced to the evaluation of the Fourier transform  $\mathcal{F}$ , using the following identity that we formulate in the form of a lemma

#### Lemma 2.

$$\mathcal{F}^{-1}\mathcal{H}[\rho](t) = -i\,\operatorname{sgn}(t)\,\mathcal{F}^{-1}[\rho](t). \tag{3.69}$$

*Proof.* Let us first rewrite the Hilbert transform as the following convolution

$$\mathcal{H}[\rho](\omega) = \mathcal{P} \int \frac{d\nu}{\pi} \frac{\rho(\nu)}{\omega - \nu} = \frac{1}{\pi} \rho(\omega) * \mathcal{P}\left(\frac{1}{\omega}\right), \qquad (3.70)$$

and apply  $\mathcal{F}^{-1}$  on both sides. Using the convolution theorem<sup>11</sup>, we get

$$\mathcal{F}^{-1}\mathcal{H}[\rho](\omega) = \frac{1}{\pi} 2\pi \mathcal{F}^{-1}[\rho](t) \cdot \underbrace{\mathcal{F}^{-1}\left[\mathcal{P}\left(\frac{1}{\omega}\right)\right](t)}_{=\frac{1}{2i}\operatorname{sgn}(t)},$$
(3.71)

which proves Eq. (3.69).

The right-hand side of Eq. (3.69) is analytically known, since the inverse Fourier transform of the density of states was already calculated in Eq. (3.42) for the case of the hypercubic lattice with the nearest neighbor hopping. Hence,  $\mathcal{H}[\rho](\omega)$  can be obtained by applying  $\mathcal{F}$  on both sides of Eq. (3.69). If we further take into account that  $J_0(2t_0t)$  from Eq. (3.42) is an even function of time, we get

$$\mathcal{H}[\rho](\omega) = \frac{1}{\pi} \int_0^\infty dx J_0(2t_0 x)^d \sin(x\omega), \qquad (3.72)$$

where d is the number of dimensions. The polaron band dispersion is then directly obtained from Eqs. (3.65), (3.68), and (3.72), and it reads as

$$E_{p,\mathbf{k}} = \varepsilon_{\mathbf{k}} + \alpha^2 \omega_0^2 \int_0^\infty dx J_0(2t_0 x)^d \sin\left(x(\varepsilon_{\mathbf{k}} - \omega_0)\right).$$
(3.73)

As we already noted, the ground state energy  $E_p$  is then simply obtained by setting  $\mathbf{k} = 0$  in the above expression. We see that  $E_p$  is thus a linear function with respect to  $\alpha^2$ , whose intercept is  $\varepsilon_{\mathbf{k}=0}$ , while its slope can be calculated accurately using the numerical scheme described in Appendix B. In the two-dimensional case, it admits an analytical solution

$$E_p^{\rm 2D} = -4t_0 - \frac{2\alpha^2 \omega_0^2}{\pi (4t_0 + \omega_0)} K\left(\frac{4t_0}{4t_0 + \omega_0}\right), \qquad (3.74)$$

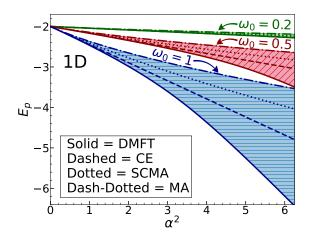
where  $K(k) = \int_0^{\pi/2} d\theta / \sqrt{1 - k^2 \sin^2 \theta}$  is the complete elliptic integral of the first kind. In the case d = 3, the integral in Eq. (3.73) does not admit a closed-form solution and thus requires numerical calculation.

**Remark 20.** The polaron band dispersion  $E_{p,\mathbf{k}}$  (and thus the ground state  $E_p$ ) within the DMFT and SCMA is obtained numerically, as we already explained in Sec. 2.1.

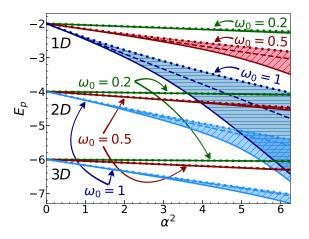
#### 3.5.1.2 Numerical Results

Numerical results are presented in Fig. 3.8. We emphasize once again that the results from Sec. 2.1 demonstrate that DMFT predictions are practically identical to the numerically exact results. Figure 3.8i shows that the DMFT always gives the lowest ground-state energy predictions, with CE being the closest approximation to DMFT. Following CE is the SCMA, while MA consistently exhibits the largest deviation from DMFT. These results readily demonstrate how much improvement to the one-shot MA is provided by including the self-consistency, and by employing the CE method.

<sup>&</sup>lt;sup>11</sup>Whether factor  $2\pi$  appears in the convolution theorem or not depends on the convention for the Fourier transform that we use,



(i) Comparison of the DMFT, CE, SCMA, and MA for 1D.



(ii) Comparison of the DMFT (solid line), CE (dashed line), and SCMA (dotted line) in 1D, 2D, and 3D.

**Figure 3.8:** Ground state energies, in the Holstein model, as a function of  $\alpha^2$ , for  $t_0 = 1$  and T = 0.

Furthermore, in the 1D case, we see that CE results for  $\omega_0 = 0.5$  start to deviate more significantly from the DMFT just around  $\alpha = 2.5$ . Hence, the range of validity for the CE is similar as for the spectral functions in Fig. 3.3. The analogous conclusions can also be drawn from  $\omega_0 = 1$  data as well. In contrast, all three methods seem to be in agreement for  $\omega_0 = 0.2$  in the whole range of presented values of  $\alpha$ . This is a consequence of the fact that the ground state energy correction is small, as seen from Eqs. (3.66),(3.73) and (3.74) by fixing  $\alpha$  and decreasing  $\omega_0$ . However, if we fix  $g = \omega_0 \alpha$  and then decrease  $\omega_0$ , the ground state energy would change substantially (see, e.g., Eq. (3.66)), and the CE would certainly give poorer results.

Similar trends are observed in higher dimensions as well; see Fig. 3.8ii. We see that CE always outperforms the SCMA, despite the fact that its predictions of the energy are always a linear function of  $\alpha^2$ . We note that it seems that the range of validity of all methods is increased in higher dimensions. However, one should keep in mind that the hopping parameter is always taken to be unity, which means that the bandwidth of the 2D and 3D systems are respectively 2 and 3 times larger than their one-dimensional counterpart. Therefore, the correlation is weaker for a given coupling  $\alpha$ .

### **3.5.2** Effective Mass

#### **3.5.2.1** Analytical Results

Around  $|\mathbf{k}| \approx 0$ , the dispersion  $E_{p,\mathbf{k}}$  assumes the following parabolic form

$$E_{p,\mathbf{k}} \approx \operatorname{const} + \frac{\mathbf{k}^2}{2m^*},$$
(3.75)

where  $m^*$  is the effective mass, which we now calculate.

In the 1D case, one obtains the analytical result for the effective mass using Eqs. (3.65) and (2.28) from Part I, giving

$$\frac{m^*}{m_0}\Big|_{1\mathrm{D},T=0} = \frac{1}{1 - \frac{(2t_0 + \omega_0)\alpha^2 \sqrt{\omega_0}}{(4t_0 + \omega_0)^{3/2}}},\tag{3.76}$$

where  $m_0 = 1/(2t_0)$  is the band mass; see Eq. (2.6) and the text below. Results for the higher number of dimensions are evaluated using Eq. (3.73). As for the ground state energy, the two-dimensional case admits an analytic solution

$$\frac{m^*}{m_0}\Big|_{2\mathrm{D},T=0} = \frac{1}{1 - \frac{2\alpha^2\omega_0}{\pi(8t_0 + \omega_0)} E\left(\frac{4t_0}{4t_0 + \omega_0}\right)},\tag{3.77}$$

where  $E(k) = \int_0^{\pi/2} d\theta \sqrt{1 - k^2 \sin^2 \theta}$  is the complete elliptic integral of the second kind. Results in the *d*-dimensional case are given by

$$\frac{m^*}{m_0}\Big|_{T=0} = \frac{1}{1 + \pi \alpha^2 \omega_0^2 \frac{d\mathcal{H}[\rho]}{d\omega}\Big|_{\omega = -2dt_0 - \omega_0}}.$$
(3.78)

In general case, this requires the numerical calculation of the derivative of  $\mathcal{H}[\rho](\omega)$ , which for a given  $\omega_0$  and n is just a single number. From Eq. (3.78) we see that  $m_0/m^*$  is a linear function of  $\alpha^2$ . This linear behavior has to break down at one point, as  $m_0/m^*$  cannot be negative. This happens for strong interaction, where the CE is certainly not expected to be reliable.

**Remark 21.** *The mass renormalization within the DMFT and SCMA is calculated numerically, using Eq.* (2.5), *as we explained in Sec.* 2.1.

#### 3.5.2.2 Numerical Results

Results for the DMFT, CE, and SCMA effective mass, in different parameter regimes and for different number of dimensions, are presented in Fig. 3.9.

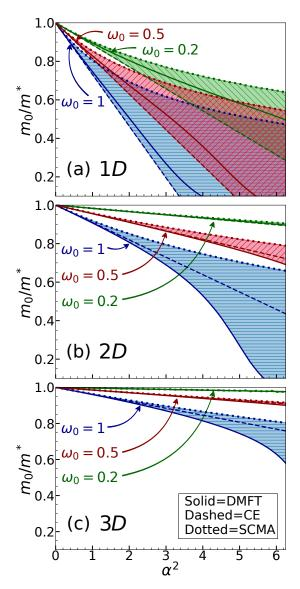


Figure 3.9: Effective mass results within the DMFT, CE, and SCMA for  $t_0 = 1$  and T = 0.

In the one-dimensional case, we see that the CE always underestimates, while the SCMA overestimates the results from the DMFT benchmark. Still, CE clearly outperforms the SCMA for  $\omega_0 = 1$  and  $\omega_0 = 0.5$ , while the results in the vicinity of the adiabatic limit ( $\omega_0 = 0.2$ ) seem to be equally well (poor) represented by both of these methods.

In the higher-dimensional case, we see that the CE is always a clearly better approximation than the SCMA, while both of them overestimate the DMFT predictions. As for the ground state energy, we emphasize again that the hopping parameter was set to 1. As a consequence, the system has a larger bandwidth in the higher-dimensional case and, therefore, the correlations are weaker.

# **3.6 2D Spectral Functions**

We now examine the CE spectral functions in a two-dimensional Holstein model, on a square lattice, and compare them to the results from DMFT and SCMA. Results are presented in Fig. 3.10. We note that in Figs. 3.10(a)–3.10(d), the phonon frequency  $\omega_0 = 0.2$  is smaller, in the units of  $t_0$ , than both of the temperatures ( $T_1 = 0.3$  and  $T_2 = 0.7$ ) that we are considering. Similarly, the phonon frequency in Figs. 3.10(i)–(l) is  $\omega_0 = 1$ , and is hence larger than both  $T_1 = 0.3$  and  $T_2 = 0.7$ . Therefore, we focus

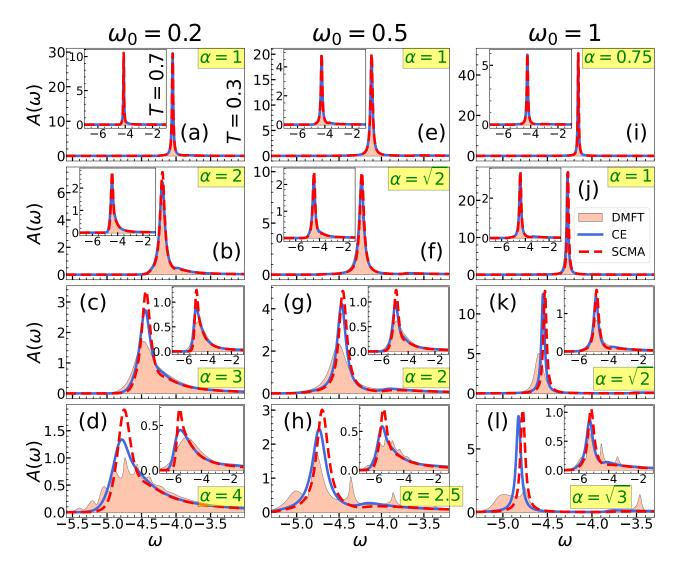


Figure 3.10: Comparison of the CE, DMFT, and SCMA spectral functions in a 2D Holstein model for k = 0 and  $t_0 = 1$ . The main panels show the results for  $T_1 = 0.3$ , while the results for  $T_2 = 0.7$  are shown in insets.

on Figs. 3.10(e)–3.10(h) where  $T_1 < \omega_0 < T_2$ , while other regimes can be analyzed analogously. We see that most of the spectral weight is concentrated in a smaller range of frequencies than in the 1D case; see Figs. 3.3 and 3.10(e)–3.10(h). This is a consequence of the fact that the hopping parameter is always set to unity, while the 2D bandwidth is twice as large in comparison with the bandwidth in the 1D system. Regardless, spectral functions from Figs. 3.10(e)–3.10(g) exhibit qualitatively similar behavior as results for the one-dimensional system in Figs. 3.3(a)–3.3(d). Here, all methods are in agreement and predict that the quasiparticle peak dominates, while there is only a single tiny satellite structure that is more pronounced at higher temperatures. However, it seems that the satellites are more pronounced in the 1D spectral functions. A much more complicated multi-peak structure is predicted by the DMFT in Fig. 3.9(h), where a large discrepancy can be observed in comparison to the CE and SCMA results. A better agreement is observed for higher temperatures.

It is interesting to note that while the DMFT frequently gave sharper peaks than other methods in 1D (see Fig. 3.3), here the roles are reversed. This is a consequence of the strong Van Hove singularity at the bottom of the band of a 1D system, which is highly relevant in our case when the concentration of electrons is very low. On the other hand, the singularity in the 2D system is weaker and shifted to the center of the band.

# 3.7 Supplementary Results in a Wide Range of Parameter Regimes

In previous sections, we presented spectral functions  $A_{\mathbf{k}}(\omega)$  and heat maps for  $\omega_0 = 0.5$ , and provided a comprehensive analysis of these results. Without further discussion, here we show a large number of results for  $\omega_0 = 1$ ,  $\omega_0 = 0.2$ , as well as some additional results for  $\omega_0 = 0.5$ , that support our conclusions.

- 1. Results for  $\omega_0 = 1$ :
  - Fig. 3.11:  $A(\omega)$  in the weak coupling regime for a wide range of temperatures and momenta.
  - Fig. 3.12:  $A(\omega)$  in the weak, intermediate and strong electron-phonon coupling regimes for k = 0 and  $k = \pi$ :
    - Fig. 3.12i: k = 0 at T = 0.4 and T = 1.
    - Fig. 3.12ii:  $k = \pi$  at T = 0.4 and T = 1.
    - Fig. 3.12iii:  $k = 0, \pi$  at T = 2 and T = 5.
  - Fig. 3.13: A(ω) in the weak, intermediate and strong electron-phonon coupling regimes for k = π/3 and k = 2π/3:
    - Fig. 3.13i: T = 0.4.
    - Fig. 3.13ii: T = 1.
    - Fig. 3.13iii: T = 2 and T = 5.
  - Fig. 3.14: Heat maps
    - Fig. 3.14i: T = 0.4.
    - Fig. 3.14ii: T = 1.
- 2. Results for  $\omega_0 = 0.5$ :
  - Fig. 3.13: A(ω) in the weak, intermediate, and strong electron-phonon coupling regimes for k = π/3 and k = 2π/3:
    - Fig. 3.15i: T = 0.3.
    - Fig. 3.15ii: T = 0.7.

- Fig. 3.15iii: T = 2 and T = 5.

- 3. Results for  $\omega_0 = 0.2$ :
  - Fig. 3.16:  $A(\omega)$  in the weak, intermediate and strong coupling regimes for k = 0 and  $k = \pi$ :
    - Fig. 3.16i: k = 0 at T = 0.3 and T = 0.7.
    - Fig. 3.16ii:  $k = \pi$  at T = 0.3 and T = 0.7.
    - Fig. 3.16iii:  $k = 0, \pi$  at T = 2 and T = 5.
  - Fig. 3.17:  $A(\omega)$  in the weak, intermediate and strong coupling regimes for  $k = \pi/3$  and  $k = 2\pi/3$ :
    - Fig. 3.17i: T = 0.3.
    - Fig. 3.17ii: T = 0.7.
    - Fig. 3.17iii: T = 2 and T = 5.
  - Fig. 3.18: Heat maps:
    - Fig. 3.18i: T = 0.3.
    - Fig. 3.18ii: T = 0.7.

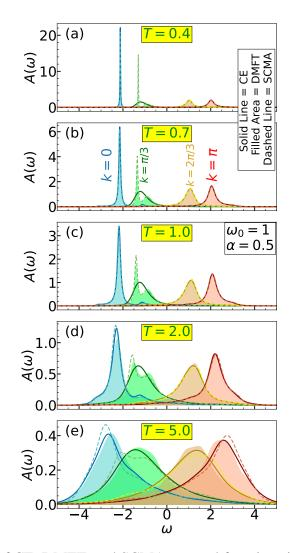
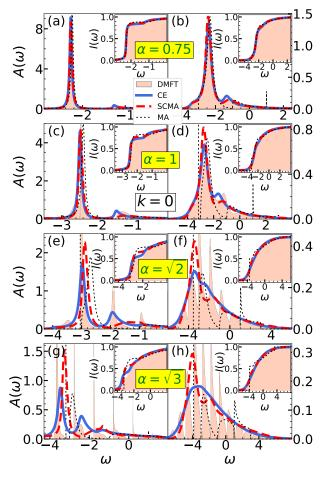
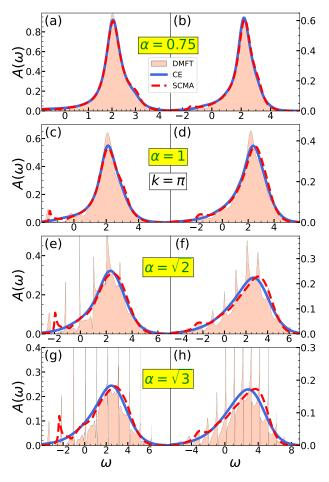


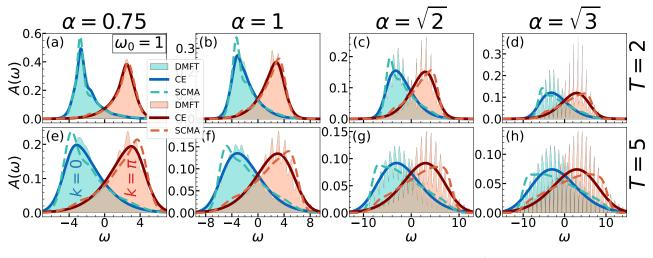
Figure 3.11: Comparison of CE, DMFT, and SCMA spectral functions in the weak coupling regime, for a wide range of temperatures. Here  $t_0 = \omega_0 = 1$  and  $\alpha = 0.5$ .





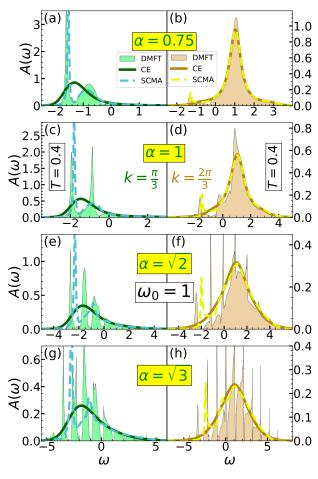
(i) Spectral functions for  $\omega_0 = 1$  and k = 0. In the left panels T = 0.4, while T = 1 in the right panels. Insets show the integrated spectral weights  $I(\omega) = \int_{-\infty}^{\infty} A(\omega) d\omega$ .

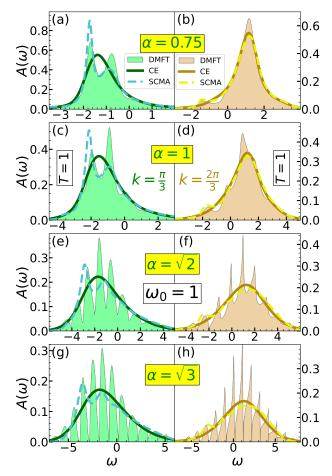
(ii) Spectral functions for  $\omega_0 = 1$  and  $k = \pi$ . In the left panels T = 0.4, while T = 1 in the right panels. Insets show the integrated spectral weights  $I(\omega) = \int_{-\infty}^{\infty} A(\omega) d\omega$ .



(iii) Spectral functions at higher temperatures for  $\omega_0 = 1$  and  $k = 0, \pi$ .

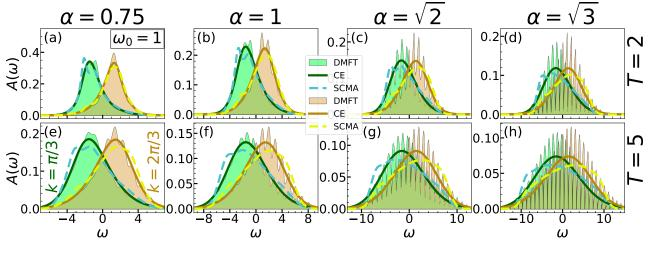
Figure 3.12: Comparison of the CE, DMFT, SCMA, and MA spectral functions in 1D for  $t_0 = \omega_0 = 1$ .





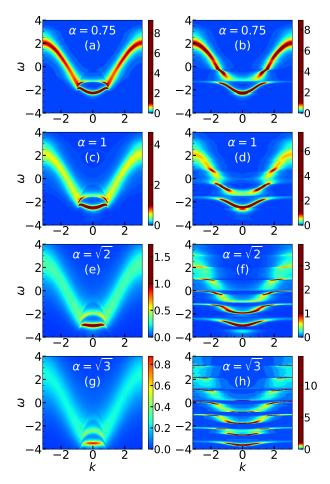
(i) Spectral functions for  $\omega_0 = 1$  and T = 0.4. In the left panels  $k = \pi/3$ , while  $k = 2\pi/3$  in the right panels.

(ii) Spectral functions for  $\omega_0 = 1$  and T = 1. In the left panels  $k = \pi/3$ , while  $k = 2\pi/3$  in the right panels.

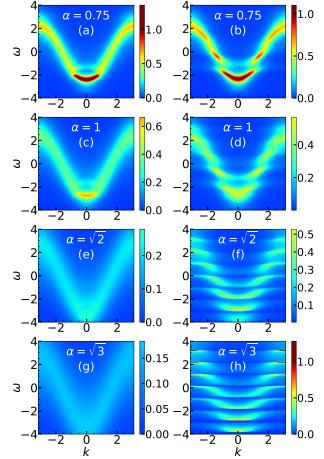


(iii) Spectral functions at higher temperatures for  $\omega_0 = 1$  and  $k = \pi/3, 2\pi/3$ .

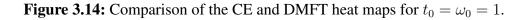
Figure 3.13: Comparison of the CE, DMFT, and SCMA spectral functions in 1D for  $t_0 = \omega_0 = 1$  and  $k = \pi/3, 2\pi/3$ .

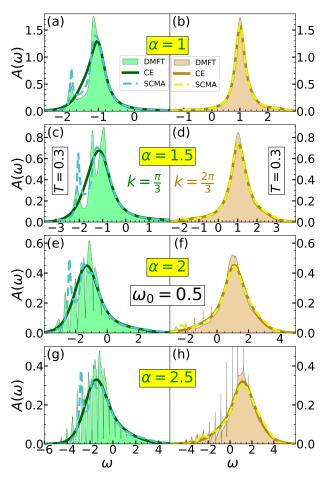


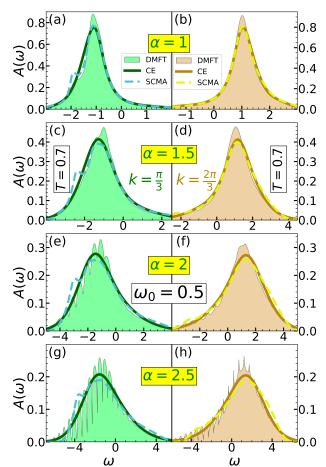
(i) Heat maps for T = 0.4. In the left panels, we present CE results, while the DMFT benchmark is presented in the right panels. All plots use the same color coding.



(ii) Heat maps for T = 1. In the left panels, we present CE results, while the DMFT benchmark is presented in the right panels. All plots use the same color coding.

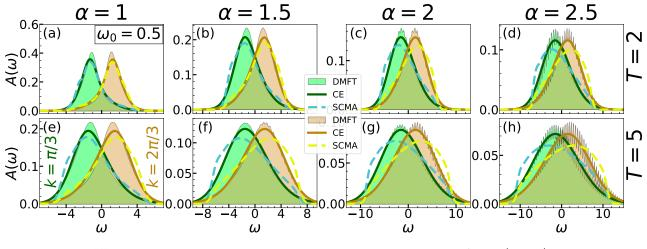






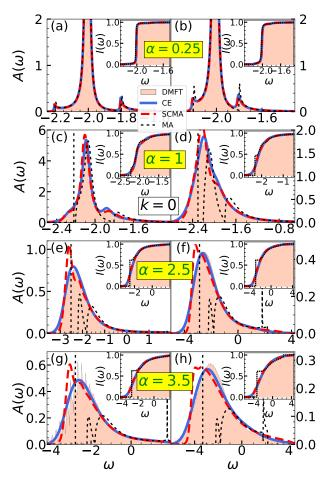
(i) Spectral functions for  $\omega_0 = 0.5$  and T = 0.3. In the left panels  $k = \pi/3$ , while  $k = 2\pi/3$  in the right panels.

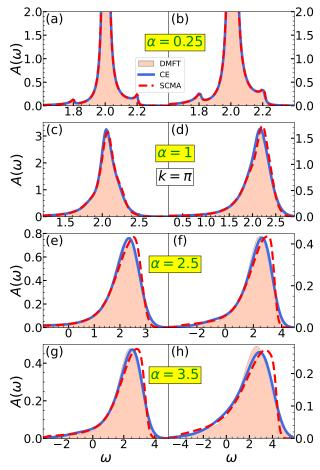
(ii) Spectral functions for  $\omega_0 = 0.5$  and T = 0.7. In the left panels  $k = \pi/3$ , while  $k = 2\pi/3$  in the right panels.



(iii) Spectral functions at higher temperatures for  $\omega_0 = 0.5$  and  $k = \pi/3, 2\pi/3$ .

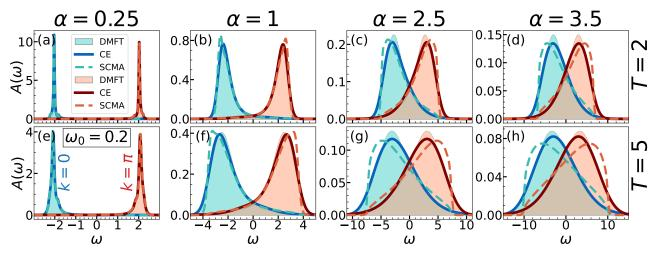
Figure 3.15: Comparison of the CE, DMFT, and SCMA spectral functions in 1D for  $t_0 = 1$ ,  $\omega_0 = 0.5$  and  $k = \pi/3, 2\pi/3$ .





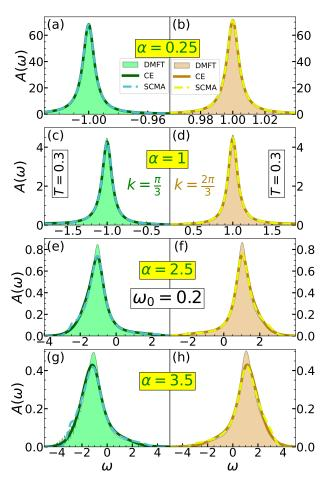
(i) Spectral functions for  $\omega_0 = 0.2$  and k = 0. In the left panels T = 0.3, while T = 0.7 in the right panels. Insets show the integrated spectral weight  $I(\omega) = \int_{-\infty}^{\infty} A(\omega) d\omega$ .

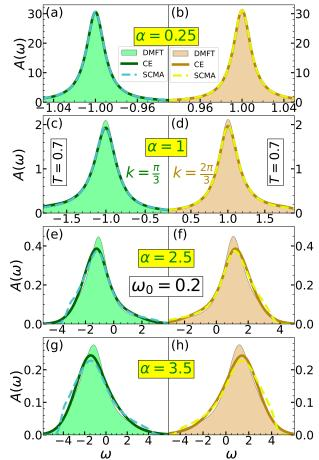
(ii) Spectral functions for  $\omega_0 = 0.2$  and  $k = \pi$ . In the left panels T = 0.3, while T = 0.7 in the right panels. Insets show the integrated spectral weight  $I(\omega) = \int_{-\infty}^{\infty} A(\omega) d\omega$ .



(iii) Spectral functions at higher temperatures for  $\omega_0 = 0.2$  and  $k = 0, \pi$ .

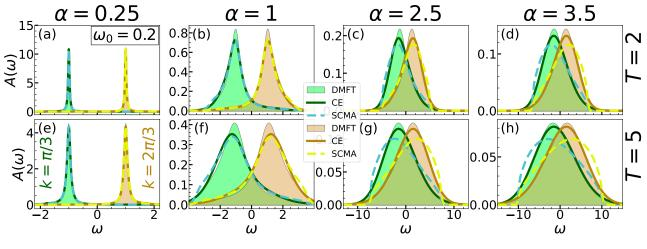
Figure 3.16: Comparison of the CE, DMFT, SCMA, and MA spectral functions in 1D for  $t_0 = 1$ ,  $\omega_0 = 0.2$ , and  $k = 0, \pi$ .





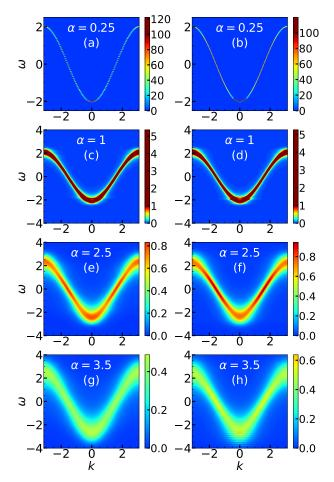
(i) Spectral functions for  $\omega_0 = 0.2$  and T = 0.3. In the left panels  $k = \pi/3$ , while  $k = 2\pi/3$  in the right panels.

(ii) Spectral functions for  $\omega_0 = 0.2$  and T = 0.7. In the left panels  $k = \pi/3$ , while  $k = 2\pi/3$  in the right panels.

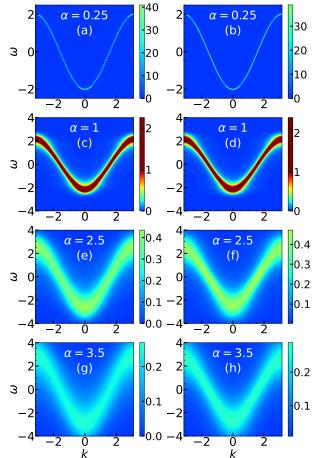


(iii) Spectral functions at higher temperatures for  $\omega_0 = 0.2$  and  $k = \pi/3, 2\pi/3$ .

Figure 3.17: Comparison of the CE, DMFT, and SCMA spectral functions in 1D for  $t_0 = 1$ ,  $\omega_0 = 0.2$  and  $k = \pi/3, 2\pi/3$ .



(i) Heat maps for T = 0.3. In the left panels, we present CE results, while the DMFT benchmark is presented in the right panels. Panels (c)–(h) use the same color coding, while panels (a) and (b) use different color coding.



(ii) Heat maps for T = 0.7. In the left panels, we present CE results, while the DMFT benchmark is presented in the right panels. Panels (c)–(h) use the same color coding, while panels (a) and (b) use different color coding.



# Part III

# **Transport properties**

# **Revisiting Linear Response Theory**

This chapter does not contain original results. We only give a short overview of the linear response theory, which will be necessary for the calculation of optical conductivity and mobility in the subsequent chapters. We mostly follow Refs. [54] and [121].

# **1.1 Brief Overview and Introduction of the Most Important Quantities and Notation**

The purpose of this section is to summarize the most general and most important results, giving any formal proofs, and to establish a notation that will be used henceforth. Let the total Hamiltonian of our system be

$$H_{\rm tot} = H + H_1(t),$$
 (1.1)

where H is the Holstein Hamiltonian, defined in Eq. (1.2), while  $H_1(t)$  is a perturbation of the form

$$H_1(t) = -\vec{A} \cdot \vec{F}(t). \tag{1.2}$$

Here,  $\vec{A}$  is an observable (operator), while  $\vec{F}$  is a classical field. Although this looks like a quite restrictive form of perturbation, it actually captures a wide variety of relevant cases, such as the introduction of electric or magnetic fields.

The change of expectation value (with respect to the case when there is no perturbation) of arbitrary observable<sup>1</sup> B, is given by

$$\Delta \langle B \rangle(t) = \operatorname{Tr}\left[\bar{\rho}(t)B\right] - \operatorname{Tr}\left[\bar{\rho}_0B\right],\tag{1.3}$$

where  $\bar{\rho}(t)$  is the density matrix that corresponds to the total Hamiltonian, while  $\bar{\rho}_0 = e^{-\beta H}/\text{Tr}\left[e^{-\beta H}\right]$  is the density matrix that corresponds to the Holstein Hamiltonian. To calculate this, we first need to find the time evolution of the density matrix  $\bar{\rho}(t)$ . As we will see, it is given by

$$\bar{\rho}(t) = \mathcal{L}(t, t_0)\bar{\rho}(t_0), \tag{1.4a}$$

$$\mathcal{L}(t,t_0) = e^{-itL_0} \hat{T}_t \exp\left\{-i \int_{t_0}^t dt_1 e^{it_1L_0} L_1(t_1) e^{-it_1L_0}\right\} e^{it_0L_0},$$
(1.4b)

where  $L_0$  and  $L_1$  are the Liouville operators, defined by their action on arbitrary operator G

$$L_0G = [H,G],\tag{1.5a}$$

$$L_1(t)G = [H_1(t), G].$$
(1.5b)

<sup>&</sup>lt;sup>1</sup>If the perturbation corresponds to the introduction of the electric field, and if we take B to be the electric current, then the conductivity  $\sigma$  can be deduced if  $\langle B \rangle(t)$  can be calculated.

Now, the linear response theory is obtained by approximating the time-ordered exponent in Eq. (1.4b) as a linear function with respect to  $L_1$ . In this case, if we assume that there was no perturbation in the distant past  $t \to -\infty$ , then  $\Delta \langle B \rangle(t)$  can be written as

$$\Delta \langle B \rangle(t) = \sum_{j} \int_{-\infty}^{t} dt_1 \phi_{BA_j}(t-t_1) F_j(t_1), \qquad (1.6)$$

where

$$\phi_{BA}(t) = i \operatorname{Tr} \{ B[A(-t), \rho_0] \}$$
(1.7)

is the so-called response function. In addition, we can also define other important quantities such as:

• the relaxation function

$$\Phi_{BA}(t) = \lim_{\varepsilon \to 0^+} \int_t^\infty \phi_{BA}(t_1) e^{-\varepsilon t_1} dt_1, \qquad (1.8)$$

whose physical interpretation will be clearer in Sec. 1.3.

• the generalized susceptibility  $\chi_{BA}(\omega)$ . It is defined such that the following relation holds in the Fourier space

$$\Delta \langle B \rangle(\omega) = \sum_{j} F_{j}(\omega) \chi_{BA}(\omega).$$
(1.9)

For example, if we take B to be the current operator, A to be the dipole electric moment operator, and F to be the external electric field, then  $\chi_{BA}(\omega)$  represents the optical conductivity. It can be related to the response function as follows

$$\chi_{BA}(\omega) = \int_0^\infty dt \phi_{BA}(t) e^{i\omega t - \varepsilon t}.$$
(1.10)

In the following sections, we will prove all of these relations and show many properties and different ways to express  $\phi_{BA}$ ,  $\Phi_{BA}$ , and  $\chi_{BA}$ .

### **1.2** Time Evolution of the Density Matrix

Here, we want to prove that the time evolution of the density matrix is given by Eq. (1.4). We start from Eq. (1.4a), defining  $\mathcal{L}(t, t_0)$  as an evolution operator of the density matrix, and prove that it can be expressed as in Eq. (1.4b). Equivalently, we can also define  $\mathcal{L}^{(1)}(t, t_0) = e^{itL_0}\mathcal{L}(t, t_0)e^{-it_0L_0}$ , and prove that it is given by the time ordered exponential in (1.4b). To do so, let us first construct a differential equation that  $\mathcal{L}^{(1)}(t, t_0)$  satisfies by evaluating its first derivative with respect to t

$$\dot{\mathcal{L}}^{(1)}(t,t_0) = e^{itL_0} i L_0 \mathcal{L}(t,t_0) + e^{itL_0} \dot{\mathcal{L}}(t,t_0) e^{-it_0 L_0}.$$
(1.11)

The quantity  $\dot{\mathcal{L}}(t, t_0)$  can be rewritten using the Liouville equation as follows

$$-i(L_0 + L_1(t))\mathcal{L}(t, t_0)\rho(t_0) = -i(L_0 + L_1(t))\rho(t) = \dot{\rho}(t) = \dot{\mathcal{L}}(t, t_0)\rho(t_0),$$
(1.12)

as it implies that

$$\dot{\mathcal{L}}(t,t_0) = -i(L_0 + L_1(t))\mathcal{L}(t,t_0).$$
(1.13)

Plugging this back into Eq. (1.11), we get

$$\dot{\mathcal{L}}^{(1)}(t,t_0) = -ie^{itL_0}L_1(t)\mathcal{L}(t,t_0)e^{-it_0L_0} = -i\underbrace{e^{itL_0}L_1(t)e^{-itL_0}}_{\equiv L_1(t,t)}\underbrace{e^{itL_0}\mathcal{L}(t,t_0)e^{-itL_0}}_{=\mathcal{L}^{(1)}(t,t_0)}$$

$$= -iL_1(t,t)\mathcal{L}^{(1)}(t,t_0), \qquad (1.14)$$

where we introduced  $L_1(t, t)$  to make the formulas somewhat simpler. There is also an initial condition  $\mathcal{L}^{(1)}(t_0, t_0) = 1$ . It is obvious that this differential equation can also be rewritten as an integral equation

$$\mathcal{L}^{(1)}(t,t_0) = 1 - i \int_{t_0}^t dt_1 L_1(t_1,t_1) \mathcal{L}^{(1)}(t_1,t_0).$$
(1.15)

This is now easy to solve using an iterative procedure

$$\mathcal{L}^{(1)}(t,t_0) = 1 - i \int_{t_0}^t dt_1 L_1(t_1,t_1) \left[ 1 - i \int_{t_0}^{t_1} dt_2 L_1(t_2,t_2) \mathcal{L}^{(1)}(t_2,t_0) \right]$$
  
=  $1 - i \int_{t_0}^t dt_1 L_1(t_1,t_1) + (-i)^2 \int_{t_0}^t dt_1 \int_{t_0}^{t_1} dt_2 L_1(t_1,t_1) L_1(t_2,t_2)$   
+  $\dots + (-i)^n \int_{t_0}^t dt_1 \int_{t_0}^{t_1} dt_2 \dots \int_{t_0}^{t_{n-1}} dt_n L_1(t_1,t_1) \dots L_1(t_n,t_n) + \dots$  (1.16)

From the identity

$$\int_{t_0}^t dt_1 \int_{t_0}^{t_1} dt_2 \cdots \int_{t_0}^{t_{n-1}} dt_n L_1(t_1, t_1) \dots L_1(t_n, t_n) = \frac{1}{n!} \int_{t_0}^t dt_1 \int_{t_0}^t dt_2 \cdots \int_{t_0}^t dt_n \hat{T}_t \left\{ L_1(t_1, t_1) \dots L_1(t_n, t_n) \right\}, \quad (1.17)$$

we see that the solution can be written as

$$\mathcal{L}^{(1)}(t,t_0) = \hat{T}_t \left\{ -i \int_{t_0}^t dt_1 L_1(t_1,t_1) \right\}.$$
(1.18)

Using the definition  $\mathcal{L}^{(1)}(t,t_0) = e^{itL_0}\mathcal{L}(t,t_0)e^{-it_0L_0}$ , we conclude that

$$\mathcal{L}(t,t_0) = e^{-itL_0} \hat{T}_t \exp\left\{-i \int_{t_0}^t dt_1 e^{it_1L_0} L_1(t_1) e^{-it_1L_0}\right\} e^{it_0L_0},$$
(1.19)

which completes the proof.

# **1.3 Linear Response Approach**

Equation (1.18) is exact. In the case when the external field is not too strong, this equation can be approximated as

$$\mathcal{L}^{(1)}(t,t_0) = 1 - i \int_{t_0}^t dt_1 L_1(t_1,t_1).$$
(1.20)

This constitutes the so-called linear response approach.

Let us now deduce the consequences of this approximation if we additionally suppose that the external field F(t) is nonzero only for  $t > t_0$ . Hence,

$$\bar{\rho}(t < t_0) = \bar{\rho}(t_0) = \bar{\rho}_0 = \frac{e^{-\beta H}}{\text{Tr}\left[e^{-\beta H}\right]}.$$
 (1.21)

From Eq. (1.19), and the fact that

$$L_0 \bar{\rho}_0 = 0, \tag{1.22}$$

we see that within the linear response theory, it follows that

$$\bar{\rho}(t) = e^{-itL_0} \left( 1 - i \int_{t_0}^t dt_1 e^{it_1 L_0} L_1(t_1) e^{-it_1 L_0} \right) \bar{\rho}_0$$

$$= \bar{\rho}_0 - i \int_{t_0}^t dt_1 e^{i(t_1 - t)L_0} L_1(t_1) \bar{\rho}_0$$

$$\stackrel{(\mathbf{1.5b})}{=} \bar{\rho}_0 - i \int_{t_0}^t dt_1 e^{i(t_1 - t)L_0} \left[ H_1(t_1), \bar{\rho}_0 \right]$$

$$\stackrel{(\mathbf{1.2})}{=} \bar{\rho}_0 + i \int_{t_0}^t dt_1 e^{i(t_1 - t)L_0} \left[ \vec{A}, \bar{\rho}_0 \right] \vec{F}(t_1)$$
(1.23)

In the second term,  $L_0$  acts only on  $\vec{A}$  since  $\vec{F}$  is not an operator, while  $\bar{\rho}_0$  commutes with  $L_0$ . Hence, to proceed, it is sufficient to derive the following

$$e^{i(t_1-t)L_0}A = \sum_{n=0}^{\infty} \frac{(i(t_1-t))^n}{n!} L_0^n A$$

$$\stackrel{(1.5a)}{=} \sum_{n=0}^{\infty} \frac{1}{n!} [i(t_1-t)H_0, [i(t_1-t)H_0, [\dots [i(t_1-t)H_0, A] \dots ]]]$$

$$= e^{i(t_1-t)H_0} A e^{-i(t_1-t)H_0}$$

$$= A(t_1-t), \qquad (1.24)$$

where we used the Baker–Campbell–Hausdorff identity in the second-to-last line. Plugging this back into Eq. (1.23) and setting  $t_0 \rightarrow -\infty$ , we finally obtain

$$\bar{\rho}(t) = \bar{\rho}_0 + i \int_{-\infty}^t dt_1 [\vec{A}(t_1 - t), \bar{\rho}_0] \vec{F}(t_1).$$
(1.25)

Hence, the response of arbitrary observable B reads as

$$\Delta \langle B \rangle(t) = \operatorname{Tr}\left[\bar{\rho}(t)B\right] - \operatorname{Tr}\left[\bar{\rho}_0B\right] = i \int_{-\infty}^t dt_1 \operatorname{Tr}\left\{\left[\vec{A}(t_1 - t), \bar{\rho}_0\right]B\right\} \vec{F}(t_1).$$
(1.26)

This can also be rewritten as

$$\Delta \langle B \rangle(t) = i \int_{-\infty}^{t} dt_1 \sum_{j} \operatorname{Tr} \left\{ [\vec{A}_j(t_1 - t), \bar{\rho}_0] B \right\} \vec{F}_j(t_1) = \sum_{j} \int_{-\infty}^{t} dt_1 \phi_{BA_j}(t - t_1) F_j(t_1),$$
(1.27)

where we derived the so-called response function  $\phi_{BA}(t)$  as

$$\phi_{BA}(t) = i \operatorname{Tr} \left\{ B[A_j(-t), \bar{\rho}_0] \right\}.$$
(1.28)

As we see, the response function illustrates how the system reacts to the external perturbation, but is independent of the external field  $\vec{F}(t)$ . Nevertheless, we can try out different choices of  $\vec{F}(t)$  and see how the system reacts. One possibility is to use constant external field  $F_j(t)$  (equal to unity) in the range  $t \in (-\infty, 0)$  and then suddenly switch it off. In this case, Eq. (1.27), using the substitution  $x = t - t_1$ , implies that

$$\Delta \langle B \rangle(t) = \sum_{j} \int_{0}^{\infty} \phi_{BA_{j}}(x) \theta(x-t) dx \stackrel{\text{if } t \ge 0}{=} \sum_{j} \int_{t}^{\infty} \phi_{BA_{j}}(x) dx, \qquad (1.29)$$

where  $\theta$  is the Heaviside step function. This motivates the introduction of a new quantity<sup>2</sup>

$$\Phi_{BA}(t) = \lim_{\varepsilon \to 0^+} \int_t^\infty \phi_{BA_j}(t_1) e^{-\varepsilon t_1} dt_1, \qquad (1.30)$$

which is called the relaxation function.

# **1.4** Properties of Response and Relaxation Functions

### **1.4.1** Properties of $\phi_{BA}(t)$

#### **Cyclic Properties**

Using the cyclic property of the trace

$$\operatorname{Tr} \{X[Y,Z]\} = \operatorname{Tr} \{Z[X,Y]\} = \operatorname{Tr} \{Y[Z,X]\},$$
 (1.31)

we imminently see that  $\phi_{BA}(t)$  can be written in a few different ways

$$\phi_{BA}(t) = i \operatorname{Tr} \{ B[A(-t), \sigma_0] \}$$
 (1.32a)

$$= i \operatorname{Tr} \left\{ \sigma_0[B, A(-t)] \right\}$$
(1.32b)

$$= i \operatorname{Tr} \left\{ A(-t)[\sigma_0, B] \right\}.$$
(1.32c)

Furthermore, using the fact that  $\bar{\rho}_0$  commutes with  $H_0$ , it follows that

$$\phi_{BA}(t) = i \operatorname{Tr} \{ B[A(-t), \bar{\rho}_0] \} 
= i \operatorname{Tr} \{ Be^{-itH_0}[A, \bar{\rho}_0]e^{itH_0} \} 
= i \operatorname{Tr} \{ e^{itH_0}Be^{-itH_0}[A, \bar{\rho}_0] \} 
= i \operatorname{Tr} \{ B(t)[A, \bar{\rho}_0] \}.$$
(1.33)

Thus, applying Eq. (1.31) once again we get

$$\phi_{BA}(t) = i \operatorname{Tr} \{B(t)[A, \sigma_0]\}$$

$$= i \operatorname{Tr} \{\sigma_0[B(t), A]\}$$

$$= i \operatorname{Tr} \{A[\sigma_0, B(t)]\}.$$
(1.34a)
(1.34b)
(1.34c)

#### **Symmetry Properties**

The response function  $\phi_{BA}(t)$  satisfies the following properties:

$$\begin{array}{l}
\phi_{BA}(t)^* = \phi_{BA}(t), \\
\phi_{BA}(t) = -\phi_{AB}(-t).
\end{array}$$
(1.35a)
(1.35b)

These can be proved by using the fact that

- $[X,Y]^{\dagger} = -[X^{\dagger},Y^{\dagger}]$
- $A^{\dagger} = A$  and  $B^{\dagger} = B$
- $A(-t)^{\dagger} = A(-t)$

<sup>&</sup>lt;sup>2</sup>Here, we also include the regularization parameter  $\varepsilon$ .

Hence, it follows that

$$\phi_{BA}(t)^* = (i \operatorname{Tr} \{ B[A(-t), \bar{\rho}_0] \})^* = -i \operatorname{Tr} \{ [A(-t), \bar{\rho}_0]^{\dagger} B^{\dagger} \}$$
  
=  $i \operatorname{Tr} \{ B[A(-t), \bar{\rho}_0] \} = \phi_{BA}(t),$  (1.36)

and

$$\phi_{BA}(t) \stackrel{(1.34c)}{=} i \operatorname{Tr} \left\{ A[\bar{\rho}_0, B(t)] \right\} = -i \operatorname{Tr} \left\{ A[B(t), \bar{\rho}_0] \right\} = -\phi_{AB}(-t).$$
(1.37)

Furthermore, the so-called Onsager relation trivially follows from the time-reversal symmetry

$$\phi_{BA}(t) = \varepsilon_A \varepsilon_B \phi_{AB}(t). \tag{1.38}$$

Here  $\varepsilon_A$  and  $\varepsilon_B$  are the parity signs of observables A and B with respect to time reversal.

#### **Consequences of the Kubo Identity**

As a consequence of Eqs. (E.2) and (E.4), the response function can also be written as<sup>3</sup>

$$\phi_{BA}(t) = \langle \widetilde{\dot{A}}B(t) \rangle_0 = -\langle \widetilde{\dot{B}}(t)A \rangle_0 = -\langle \widetilde{A}\dot{B}(t) \rangle_0, \qquad (1.39)$$

where the quantities with a tilde are defined as

$$\widetilde{G} = G(i\nu_n = 0) = \int_0^\beta d\tau G(-i\tau).$$
(1.40)

The first equality in Eq. (1.39) is proven as follows

$$\phi_{BA}(t) \stackrel{(\mathbf{1.34a})}{=} i \operatorname{Tr} \left\{ B(t)[A, \bar{\rho}_0] \right\} \stackrel{(\mathbf{E.2})}{=} \operatorname{Tr} \left\{ B(t)\bar{\rho}_0 \widetilde{\dot{A}} \right\} = \operatorname{Tr} \left\{ \widetilde{\dot{A}}B(t)\bar{\rho}_0 \right\} = \langle \widetilde{\dot{A}}B(t) \rangle_0.$$
(1.41)

The second one is completely analogous

$$\phi_{BA}(t) \stackrel{(\mathbf{1},\mathbf{34c})}{=} -i\operatorname{Tr}\left\{A[B(t),\bar{\rho}_0]\right\} \stackrel{(\mathbf{E},\mathbf{2})}{=} -i\operatorname{Tr}\left\{\check{B}(t)A\bar{\rho}_0\right\} = -\langle\check{B}(t)A\rangle_0.,\qquad(\mathbf{1},\mathbf{42})$$

while the third one is derived as a consequence of the second one

$$\phi_{BA}(t) = -\langle \widetilde{\dot{B}}(t)A \rangle_0. \stackrel{\text{(E.4)}}{=} -\langle \widetilde{A}\dot{B}(t) \rangle_0.$$
(1.43)

#### **1.4.2** Properties of $\Phi_{BA}(t)$

#### **Basic Properties**

From the definition of the relaxation function in Eq. (1.30) we can immediately see that it satisfies

$$\lim_{t \to \infty} \Phi_{BA}(t) = 0, \tag{1.44a}$$

$$\dot{\Phi}_{BA}(t) = -\phi_{BA}(t)e^{-\varepsilon t}.$$
(1.44b)

Furthermore, starting from Eq. (1.30),  $\Phi_{BA}(t)$  can also be expressed as

$$\Phi_{BA}(t) = \int_{t}^{\infty} dt_1 \phi_{BA}(t_1) e^{-\varepsilon t_1} \stackrel{(1.39)}{=} - \int_{t}^{\infty} dt_1 \langle \widetilde{A}\dot{B}(t) \rangle_0 e^{-\varepsilon t_1}.$$
(1.45)

Using the partial integration with  $u = e^{-\varepsilon t_1}$  and  $dv = \langle \widetilde{A}\dot{B}(t) \rangle_0$ , we obtain

$$\Phi_{BA}(t) = \langle \widetilde{A}B(t) \rangle_0.$$
(1.46)

<sup>&</sup>lt;sup>3</sup>The expectation value is defined as  $\langle G \rangle_0 = \text{Tr}[\bar{\rho}_0 G]$ .

#### **Symmetry Properties**

The relaxation function  $\phi_{BA}(t)$  satisfies the following properties:

$$\Phi_{BA}(t)^* = \Phi_{BA}(t),$$
(1.47a)
  
 $\Phi_{BA}(-t) = \Phi_{AB}(t).$ 
(1.47b)

The first one of these is a direct consequence of Eq. 
$$(1.35a)$$
, and the definition of relaxation function  $(1.30)$ . The second one can be proved as follows

$$\Phi_{BA}(-t) \stackrel{(1.46)}{=} \langle \widetilde{A}B(-t) \rangle_0 = \langle \widetilde{A}(t)B \rangle_0 \stackrel{(E.4)}{=} \langle \widetilde{B}A(t) \rangle_0 \stackrel{(1.46)}{=} \Phi_{BA}(t).$$
(1.48)

In addition,  $\Phi_{BA}(t)$  also satisfies the Onsager relation, as a consequence of time-inversion symmetry

$$\Phi_{BA}(t) = \varepsilon_A \varepsilon_B \Phi_{AB}(t), \qquad (1.49)$$

where  $\varepsilon_A$  and  $\varepsilon_B$  are the parity signs of observables A and B with respect to time-reversal.

#### **Fourier Properties**

There is a direct consequence of these symmetry properties on  $\Phi_{BA}(\omega)$  in the Fourier space

$$\Phi_{BA}(\omega) = \Phi_{AB}(\omega)^*.$$
(1.50)

This is easily proved as follows:

$$\Phi_{BA}(\omega) = \int_{-\infty}^{\infty} e^{i\omega t} \Phi_{BA}(t) \stackrel{t \to -t}{=} \int_{-\infty}^{\infty} e^{-i\omega t} \Phi_{BA}(-t) \stackrel{(1.47b)}{=} \int_{-\infty}^{\infty} e^{-i\omega t} \Phi_{AB}(t)$$
$$= \left[\int_{-\infty}^{\infty} e^{i\omega t} \Phi_{AB}(t)\right]^* = \Phi_{AB}(\omega)^*.$$
(1.51)

## **1.5 Generalized Susceptibility**

## **Definition and Relation to Response Function**

Using the substitution  $x = t - t_1$  in Eq. (1.27)

$$\Delta \langle B \rangle(t) = \sum_{j} \int_{0}^{\infty} dx \phi_{BA_j}(x) F_j(t-x) = \sum_{j} \int_{-\infty}^{\infty} dx \theta(x) \phi_{BA_j}(x) F_j(t-x), \qquad (1.52)$$

and performing a Fourier transform on this convolution integral, leads us to

$$\Delta \langle B \rangle(\omega) = \sum_{j} F_{j}(\omega) \chi_{BA_{j}}(\omega), \qquad (1.53)$$

where  $\chi_{BA_j}(\omega)$  is the generalized susceptibility, which reads as

$$\chi_{BA_j}(\omega) = \int_{-\infty}^{\infty} dt e^{i\omega t} \theta(t) \phi_{BA_j}(t) = \int_0^{\infty} dt e^{i\omega t} \phi_{BA_j}(t).$$
(1.54)

# **Properties of** $\chi_{BA}(\omega)$

The susceptibility  $\chi_{BA}(\omega)$  satisfies the following properties:

$$\chi_{BA}(\omega)^* = \chi_{BA}(-\omega), \tag{1.55a}$$

$$\chi_{BA}(\omega) = \Phi_{BA}(t=0) + i\omega \int_0^\infty dt \Phi_{BA}(t) e^{i\omega t}, \qquad (1.55b)$$

$$\chi_{BA}(\omega=0) = \Phi_{BA}(t=0) = \langle \widetilde{A}B \rangle_0 = \langle \widetilde{B}A \rangle_0.$$
(1.55c)

The first one of these is easily proved

$$\chi_{BA}(\omega)^* \stackrel{(1.54)}{=} \left[ \int_0^\infty dt e^{i\omega t} \phi_{BA}(t) \right]^* \stackrel{(1.35a)}{=} \int_0^\infty dt e^{-i\omega t} \phi_{BA}(t) = \chi_{BA}(-\omega).$$
(1.56)

Equation (1.55b) is proved by introducing the regularization parameter in Eq. (1.54)

$$\chi_{BA}(\omega) = \int_0^\infty dt \phi_{BA}(t) e^{i\omega t - \varepsilon t},$$
(1.57)

and using the partial integration with  $u = e^{i\omega t}$  and  $dv = \phi_{BA}(t)e^{-\varepsilon t}$ . Since  $v = -\Phi_{BA}(t)$ , as a consequence of Eq. (1.44b), we obtain

$$\chi_{BA}(\omega) = -\Phi_{BA}(t)e^{i\omega t}\Big|_{0}^{\infty} + i\omega \int_{0}^{\infty} dt \Phi_{BA}(t)e^{i\omega t} \stackrel{(1.44b)}{=} \Phi_{BA}(0) + i\omega \int_{0}^{\infty} dt \Phi_{BA}(t)e^{i\omega t}, \quad (1.58)$$

which completes the proof. Before we proceed with our proof, let us note that the quantity

$$\widetilde{\chi}_{BA}(\omega) = \int_0^\infty dt \Phi_{BA}(t) e^{i\omega t} \stackrel{(1.55b)}{=} \frac{\chi_{BA}(\omega) - \Phi_{BA}(t=0)}{i\omega} \stackrel{(1.55c)}{=} \frac{\chi_{BA}(\omega) - \chi_{BA}(\omega=0)}{i\omega}, \quad (1.59)$$

is often called the reduced susceptibility.

The only thing that remains is to show that Eq. (1.55c) is valid. This can be done as follows

$$\chi_{BA}(\omega=0) \stackrel{(1.55b)}{=} \Phi_{BA}(t=0) \stackrel{(1.46)}{=} \langle \widetilde{A}B(t=0) \rangle_0 = \langle \widetilde{A}B \rangle_0 \stackrel{(\mathbf{E}.4)}{=} \langle \widetilde{B}A \rangle_0.$$
(1.60)

2

# **Optical Conductivity from Linear Response Theory**

Here, we will consider one of the applications of the formalism that we introduced in the last chapter. This chapter is also a review, and it does not contain original results. We again follow Refs. [54] and [121].

## 2.1 **Basic Definitions**

The most important application of linear response theory for us is the ability to calculate optical conductivity. To accomplish this, Ohm's law

$$\langle j_{\alpha} \rangle(\omega) = \sum_{\gamma} \sigma_{\alpha\gamma}(\omega) E_{\gamma}(\omega)$$
 (2.1)

tells us that we should introduce the electric field  $E_{\gamma}(\omega)$  and examine the response of the current density operator<sup>1</sup>  $\langle j_{\alpha} \rangle(\omega)$ . Theoretically, in order to incorporate the electric field, we need to add a perturbation to the Holstein Hamiltonian of the form

$$H_1(t) = -\vec{P} \cdot \vec{E}(t), \qquad (2.2)$$

where  $\vec{P}$  is the electric dipole moment. This has the same form as Eq. (1.2), if we set  $\vec{A} = \vec{P}$  and  $\vec{F}(t) = \vec{E}(t)$ . Hence, we can use all the results from the previous chapter. In particular, since the conductivity is a generalized susceptibility (see Eq. (1.53)), we can immediately deduce many different ways to express it

$$\sigma_{\alpha\gamma}(\omega) = \chi_{j_{\alpha}P_{\gamma}}(\omega) \stackrel{(1.54)}{=} \int_{0}^{\infty} dt e^{i\omega t} \phi_{j_{\alpha}P_{\gamma}}(t) \stackrel{(1.39)}{=} \int_{0}^{\infty} dt e^{i\omega t} \langle \tilde{\dot{P}}_{\gamma} j_{\alpha}(t) \rangle_{0}$$

$$\stackrel{(C.29)}{=} V \int_{0}^{\infty} dt e^{i\omega t} \langle \tilde{j}_{\gamma} j_{\alpha}(t) \rangle_{0} \stackrel{(1.46)}{=} V \int_{0}^{\infty} dt e^{i\omega t} \Phi_{j_{\alpha}j_{\gamma}}(t).$$
(2.3)

One immediate consequence of the previous line and the Onsager relation in Eq. (1.49) is the wellknown fact that the conductivity tensor is symmetric  $\sigma_{\alpha\gamma}(\omega) = \sigma_{\gamma\alpha}(\omega)$ , but it can also be used in conjunction with Eq. (1.59) to derive the following relation

$$\sigma_{\alpha\gamma}(\omega) = V \frac{\chi_{j_{\alpha}j_{\gamma}}(\omega) - \chi_{j_{\alpha}j_{\gamma}}(\omega=0)}{i\omega},$$
(2.4)

The susceptibility  $\chi_{j_{\alpha}j_{\gamma}}(\omega)$  from the last line can be connected to the current-current correlation function as follows

$$\chi_{j_{\alpha}j_{\gamma}}(\omega) \stackrel{(1.54)}{=} \int_{0}^{\infty} dt \phi_{j_{\alpha}j_{\gamma}}(\omega) e^{i\omega t} \stackrel{(1.34b)}{=} i \int_{0}^{\infty} dt e^{i\omega t} \langle [j_{\alpha}(t), j_{\gamma}] \rangle_{0}.$$

$$(2.5)$$

<sup>&</sup>lt;sup>1</sup>Indices  $\alpha$  and  $\gamma$  denote the components of vectors and tensors.

# 2.2 Different Ways to Relate Optical Conductivity and Current-Current Correlation Functions

In the previous section, Eqs. (2.4) and (2.5) demonstrated how the optical conductivity can be related to the current-current correlation function. Here, we will show some various additional ways how this can be done. We note that we will here be focusing on the real part of the optical conductivity. This will be very helpful for our subsequent numerical implementations.

#### 2.2.1 Expressions on a Real-Frequency Axis

Let us start from the result that we already obtained in Eq. (2.4). As a consequence of Eq. (1.55a),  $\chi_{i\alpha i\alpha}(\omega = 0)/(i\omega)$  is purely imaginary. Hence

$$\operatorname{Re}\sigma_{\alpha\gamma}(\omega) = V \cdot \operatorname{Re}\left(\frac{\chi_{j_{\alpha}j_{\gamma}}(\omega)}{i\omega}\right) \stackrel{(2.5)}{=} \frac{V}{\omega} \operatorname{Re}\int_{0}^{\infty} dt e^{i\omega t} \langle [j_{\alpha}(t), j_{\gamma}] \rangle_{0}.$$
(2.6)

**Remark 22.** As a consequence of Eq. (1.55a), we see that  $\operatorname{Re} \chi_{j_{\alpha}j_{\gamma}}(\omega)$  is symmetric while  $\operatorname{Im} \chi_{j_{\alpha}j_{\gamma}}(\omega)$  is antisymmetric function of  $\omega$ . Hence,  $\operatorname{Re} \sigma_{\alpha\gamma}(\omega)$  is a symmetric function of  $\omega$ , as seen from the expression above.

Another interesting expression for  $\operatorname{Re} \sigma_{\alpha\gamma}(\omega)$  can be derived by taking the real part of both sides of Eq. (2.3). The relaxation function  $\Phi_{j_{\alpha}j_{\gamma}}(t)$  is an even, real function, as a consequence of Eqs. (1.47a), (1.47b), and (1.49). Hence, Re affects only the exponential term  $e^{i\omega t}$ , which as a result also becomes real and even function. Hence

$$\operatorname{Re} \sigma_{\alpha\gamma}(\omega) = \frac{V}{2} \operatorname{Re} \int_{-\infty}^{\infty} dt e^{i\omega t} \Phi_{j_{\alpha}j_{\gamma}}(t) \stackrel{(1.46)}{=} \frac{V}{2} \operatorname{Re} \int_{-\infty}^{\infty} dt e^{i\omega t} \langle \tilde{j}_{\gamma} j_{\alpha}(t) \rangle_{0}$$

$$= \frac{V}{2} \operatorname{Re} \int_{-\infty}^{\infty} dt e^{i\omega t} \int_{0}^{\beta} d\tau \langle \tilde{j}_{\gamma}(-i\tau) j_{\alpha}(t) \rangle_{0}$$

$$= \frac{V}{2} \operatorname{Re} \int_{-\infty}^{\infty} dt e^{i\omega t} \int_{0}^{\beta} d\tau \langle \tilde{j}_{\gamma}(-i\tau-t) j_{\alpha} \rangle_{0}$$

$$\stackrel{(E.7)}{=} \frac{V}{2} \operatorname{Re} \int_{-\infty}^{\infty} dt e^{i\omega t} \int_{0}^{\beta} d\tau \int_{-\infty}^{\infty} \frac{d\omega'}{2\pi} J_{j_{\gamma}j_{\alpha}}(\omega') e^{-i\omega'(t+i\tau)}$$

$$= \frac{V}{2} \operatorname{Re} J_{j_{\gamma}j_{\alpha}}(\omega) \frac{e^{\beta\omega} - 1}{\omega} = V \frac{1 - e^{-\beta\omega}}{2\omega} \operatorname{Re} J_{j_{\gamma}j_{\alpha}}(\omega) e^{\beta\omega} \qquad (2.7)$$

Using the inverse Fourier transform of Eq. (E.9) leads us to

$$\operatorname{Re}\sigma_{\alpha\gamma}(\omega) = V \frac{1 - e^{-\beta\omega}}{2\omega} \operatorname{Re}\int_{-\infty}^{\infty} dt e^{i\omega t} \langle j_{\alpha}(t)j_{\gamma}\rangle_{0}.$$
(2.8)

Analogously, if we returned to Eq. (2.7), and used Eq. (E.8), we would obtain:

$$\operatorname{Re}\sigma_{\alpha\gamma}(\omega) = V \frac{e^{\beta\omega} - 1}{2\omega} \operatorname{Re}\int_{-\infty}^{\infty} dt e^{i\omega t} \langle j_{\gamma} j_{\alpha}(t) \rangle_{0}.$$
(2.9)

**Remark 23.** 1. Since we already proved that conductivity is a symmetric tensor  $\sigma_{\alpha\gamma} = \sigma_{\gamma\alpha}$ , this implies that we can interchange  $\alpha \leftrightarrow \gamma$  in both Eqs. (2.8) and (2.9).

2. Due to invariance under time translations we can use  $\langle j_{\alpha}(t)j_{\gamma}\rangle_0 = \langle j_{\alpha}j_{\gamma}(-t)\rangle_0$  and  $\langle j_{\gamma}j_{\alpha}(t)\rangle_0 = \langle j_{\gamma}(-t)j_{\alpha}\rangle_0$  in both Eqs. (2.8) and (2.9).

3. Due to time-reversal symmetry, it holds that  $\langle j_{\alpha}(t)j_{\gamma}\rangle_0 = \langle j_{\alpha}(-t)j_{\gamma}\rangle_0^*$ . Hence, using the substitution  $t \to -t$ , we get

$$\int_{-\infty}^{\infty} dt e^{i\omega t} \langle j_{\alpha}(t)j_{\gamma}\rangle_{0} = \int_{-\infty}^{\infty} dt e^{-i\omega t} \langle j_{\alpha}(-t)j_{\gamma}\rangle_{0} = \left[\int_{-\infty}^{\infty} dt e^{i\omega t} \langle j_{\alpha}(t)j_{\gamma}\rangle_{0}\right]^{*}, \qquad (2.10)$$

we see that the expression in the previous line is real. This is the same integral, as in Eq. (2.9). Therefore, we do not need Re on the right-hand side of Eq. (2.9), and we can remove it. An analogous result holds also for Eq. (2.8). As a result, we obtain

$$\operatorname{Re}\sigma_{\alpha\gamma}(\omega) = V \frac{1 - e^{-\beta\omega}}{2\omega} \int_{-\infty}^{\infty} dt e^{i\omega t} \langle j_{\alpha}(t) j_{\gamma} \rangle_{0}, \qquad (2.11a)$$

$$\operatorname{Re}\sigma_{\alpha\gamma}(\omega) = V \frac{e^{\beta\omega} - 1}{2\omega} \int_{-\infty}^{\infty} dt e^{i\omega t} \langle j_{\gamma} j_{\alpha}(t) \rangle_{0}.$$
(2.11b)

A more symmetric expression for  $\operatorname{Re} \sigma_{\alpha\gamma}(\omega)$  can be obtained as follows

$$\operatorname{Re} \sigma_{\alpha\gamma}(\omega) \stackrel{(2.11a)}{=} V \frac{1 - e^{-\beta\omega}}{2\omega} \int_{-\infty}^{\infty} dt e^{i\omega t} \left[ \langle j_{\alpha}(t) j_{\gamma} \rangle_{0} + \langle j_{\gamma} j_{\alpha}(t) \rangle_{0} \right] -V \frac{1 - e^{-\beta\omega}}{2\omega} \int_{-\infty}^{\infty} dt e^{i\omega t} \langle j_{\gamma} j_{\alpha}(t) \rangle_{0} \stackrel{(2.11b)}{=} V \frac{1 - e^{-\beta\omega}}{2\omega} \int_{-\infty}^{\infty} dt e^{i\omega t} \left[ \langle j_{\alpha}(t) j_{\gamma} \rangle_{0} + \langle j_{\gamma} j_{\alpha}(t) \rangle_{0} \right] - \frac{1 - e^{-\beta\omega}}{e^{\beta\omega} - 1} \operatorname{Re} \sigma_{\alpha\gamma}(\omega), \quad (2.12)$$

giving

$$\operatorname{Re}\sigma_{\alpha\gamma}(\omega) = V \frac{\tanh\left(\frac{\beta\omega}{2}\right)}{2\omega} \int_{-\infty}^{\infty} dt e^{i\omega t} \left[\langle j_{\alpha}(t)j_{\gamma}\rangle_{0} + \langle j_{\gamma}j_{\alpha}(t)\rangle_{0}\right].$$
(2.13)

Furthermore, the terms in the square brackets are complex conjugates of each other. Therefore:

$$\operatorname{Re}\sigma_{\alpha\gamma}(\omega) = V \frac{\tanh\left(\frac{\beta\omega}{2}\right)}{\omega} \int_{-\infty}^{\infty} dt e^{i\omega t} \operatorname{Re}\langle j_{\alpha}(t)j_{\gamma}\rangle_{0}$$
(2.14a)

$$= V \frac{\tanh\left(\frac{\beta\omega}{2}\right)}{\omega} \int_{-\infty}^{\infty} dt \cos(\omega t) \operatorname{Re}\langle j_{\alpha}(t) j_{\gamma} \rangle_{0}.$$
(2.14b)

Some further insight can be gained by inspecting the spectral representation of the current-current correlation function (see Appendix E)

$$J_{j_{\alpha}j_{\gamma}}(\omega) \stackrel{\text{(E.8)}}{=} \int_{-\infty}^{\infty} e^{i\omega t} \langle j_{\alpha}j_{\gamma}(t)\rangle_{0} \stackrel{\text{(E.9)}}{=} e^{-\beta\omega} \int_{-\infty}^{\infty} e^{i\omega t} \langle j_{\gamma}(t)j_{\alpha}\rangle_{0} = e^{-\beta\omega} \int_{-\infty}^{\infty} e^{i\omega t} \langle j_{\alpha}j_{\gamma}(-t)\rangle_{0}, \quad (2.15)$$

where we, in the last equality, used the invariance under time reversal. If we now use a substitution  $t \rightarrow -t$ , we get

$$J_{j_{\alpha}j_{\gamma}}(\omega) = e^{-\beta\omega} J_{j_{\alpha}j_{\gamma}}(-\omega).$$
(2.16)

This is just one of the possible formulations of the fluctuation-dissipation theorem. It enables us to derive yet another form for the optical conductivity

$$\operatorname{Re}\sigma_{\alpha\gamma}(\omega) \stackrel{\text{(2.11b)}}{=} V \frac{e^{\beta\omega} - 1}{2\omega} \int_{-\infty}^{\infty} dt e^{i\omega t} \langle j_{\gamma} j_{\alpha}(t) \rangle_{0} \stackrel{\text{(E.7)}}{=} V \frac{e^{\beta\omega} - 1}{2\omega} J_{j_{\gamma} j_{\alpha}}(\omega)$$

2.2 - Different Ways to Relate Optical Conductivity and Current-Current Correlation Functions

$$\stackrel{(2.16)}{=} \frac{V}{2\omega} \left[ J_{j\gamma j\alpha}(-\omega) - J_{j\gamma j\alpha}(\omega) \right] = \frac{V}{2\omega} \int_{-\infty}^{\infty} dt \left[ e^{-i\omega t} \langle j\gamma j\alpha(t) \rangle_0 - e^{i\omega t} \langle j\gamma j\alpha(t) \rangle_0 \right]$$
(2.17)

Using now the invariance under time reversal and substitution  $t \rightarrow -t$  in the first term, we obtain

$$\operatorname{Re}\sigma_{\alpha\gamma}(\omega) = \frac{V}{2\omega} \int_{-\infty}^{\infty} dt e^{i\omega t} \left[ \langle j_{\alpha}(t)j_{\gamma}\rangle_{0} - \langle j_{\gamma}j_{\alpha}(t)\rangle_{0} \right].$$
(2.18)

Let us note that although there is  $\omega$  in the denominator, the DC conductivity can nevertheless be calculated directly using Eq. (2.11a) and the fact that  $\lim_{\omega \to 0} (1 - e^{-\beta \omega})/\omega = \beta$ 

$$\operatorname{Re}\sigma_{\alpha\gamma}(\omega=0) = \frac{V\beta}{2} \int_{-\infty}^{\infty} dt \langle j_{\alpha}(t)j_{\gamma}\rangle_{0}.$$
(2.19)

Up to now, we only showed how to calculate the conductivity from the current-current correlation function. However, we can also perform the calculation in the opposite direction. Using the inverse Fourier transform in Eq. (2.11a), we obtain

$$\langle j_{\alpha}(t)j_{\gamma}\rangle_{0} = \int_{-\infty}^{\infty} \frac{d\omega}{2\pi V} e^{-i\omega t} \frac{2\omega}{1 - e^{-\beta\omega}} \operatorname{Re} \sigma_{\alpha\gamma}(\omega).$$
(2.20)

### 2.2.2 Expressions on the Imaginary Axis

Using the substitution  $t = -i\tau$  in Eq. (2.20), we get the current-current correlation function in imaginary time

$$\langle j_{\alpha}(-i\tau)j_{\gamma}\rangle_{0} = \int_{-\infty}^{\infty} \frac{d\omega}{2\pi V} e^{-\omega\tau} \frac{2\omega}{1 - e^{-\beta\omega}} \operatorname{Re} \sigma_{\alpha\gamma}(\omega).$$
(2.21)

The Fourier transform to Matsubara frequency space can also be easily carried out

$$\langle j_{\alpha}(i\nu_{n})j_{\gamma}\rangle_{0} = \int_{-\infty}^{\infty} \frac{d\omega}{2\pi V} \frac{2\omega}{1 - e^{-\beta\omega}} \operatorname{Re} \sigma_{\alpha\gamma}(\omega) \int_{0}^{\beta} d\tau e^{i\nu_{n}\tau} e^{-\omega\tau}$$

$$= \int_{-\infty}^{\infty} \frac{d\omega}{\pi V} \frac{\omega}{\omega - i\nu_{n}} \operatorname{Re} \sigma_{\alpha\gamma}(\omega)$$

$$(2.22a)$$

$$= \int_{-\infty}^{\infty} \frac{d\omega}{\pi V} \frac{\omega^2}{\omega^2 + \nu_n^2} \operatorname{Re} \sigma_{\alpha\gamma}(\omega) + i\nu_n \int_{-\infty}^{\infty} \frac{d\omega}{\pi V} \frac{\omega \operatorname{Re} \sigma_{\alpha\gamma}(\omega)}{\omega^2 + \nu_n^2}, \qquad (2.22b)$$

where we used that the second term in the last line is zero because the subintegral function is odd with respect to  $\omega$ . Therefore

$$\langle j_{\alpha}(i\nu_{n})j_{\gamma}\rangle_{0} = \int_{-\infty}^{\infty} \frac{d\omega}{\pi V} \frac{\omega^{2}}{\omega^{2} + \nu_{n}^{2}} \operatorname{Re} \sigma_{\alpha\gamma}(\omega).$$
(2.23)

At the end of this section, we present another important identity

$$\chi_{j_{\alpha}j_{\gamma}}(i\nu_n) = \int_{-\infty}^{\infty} \frac{d\omega}{\pi} \frac{\operatorname{Im}\chi_{j_{\alpha}j_{\gamma}}(\omega)}{\omega - i\nu_n} = \int_{-\infty}^{\infty} \frac{d\omega}{\pi V} \frac{\omega \operatorname{Re}\sigma_{\alpha\gamma}(\omega)}{\omega - i\nu_n} = \langle j_{\alpha}(i\nu_n)j_{\gamma}\rangle_0.$$
(2.24)

The first equality is trivial, as the right-hand side is simply the Hilbert transform. The second equality is a direct consequence of

$$\operatorname{Im}\chi_{j_{\alpha}j_{\gamma}}(\omega) \stackrel{(2.5)}{=} \operatorname{Re} \int_{0}^{\infty} dt e^{i\omega t} \langle [j_{\alpha}(t), j_{\gamma}] \rangle_{0} \stackrel{(2.6)}{=} \frac{\omega}{V} \operatorname{Re}\sigma_{\alpha\gamma}(\omega).$$
(2.25)

The third equality is trivial, as seen from Eq. (2.22a).

# 2.3 Optical Sum Rule

### 2.3.1 Optical Sum Rule in General

The previous sections demonstrated how the optical conductivity can be expressed using the currentcurrent correlation functions. However, the calculation of both the current-current correlation functions and optical conductivity in practice can be very complex. This is why it is very important to have some results that can be used to crosscheck that our numerical implementation is in fact stable. One such result is the optical sum rule which states that the area under the curve  $\operatorname{Re}\sigma_{\alpha\gamma}(\omega)$  is exactly determined. In the following text, we derive the optical sum rule

$$\int_{-\infty}^{\infty} d\omega \operatorname{Re}\sigma_{\alpha\alpha}(\omega) \stackrel{(2.18)}{=} V \int_{-\infty}^{\infty} \frac{d\omega}{2\omega} \int_{-\infty}^{\infty} dt e^{i\omega t} \left[ \langle j_{\alpha}(t)j_{\alpha} \rangle_{0} - \langle j_{\alpha}j_{\alpha}(t) \rangle_{0} \right].$$
(2.26)

Let us now expand the right-hand side using the Lehmann spectral representation as follows

$$\int_{-\infty}^{\infty} d\omega \operatorname{Re}\sigma_{\alpha\alpha}(\omega) = V \int_{-\infty}^{\infty} \frac{d\omega}{2\omega} \int_{-\infty}^{\infty} dt e^{i\omega t} \frac{1}{\mathcal{Z}} \sum_{n} \left\{ \langle n | e^{-\beta H} e^{iHt} j_{\alpha} \mathbb{1} e^{-iHt} j_{\alpha} | n \rangle - \langle n | e^{-\beta H} j_{\alpha} \mathbb{1} e^{iHt} j_{\alpha} e^{-iHt} | n \rangle \right\}, \quad (2.27)$$

where  $|n\rangle$  is the energy basis, while 1 is an identity operator which we express as  $1 = \sum_{m} |m\rangle \langle m|$ . Hence

$$\int_{-\infty}^{\infty} d\omega \operatorname{Re}\sigma_{\alpha\alpha}(\omega) = \frac{V}{\mathcal{Z}} \sum_{n,m} \int_{-\infty}^{\infty} \frac{d\omega}{2\omega} \int_{-\infty}^{\infty} dt e^{i\omega t} e^{-\beta E_n} e^{iE_n t} e^{-iE_m t} \langle n|j_{\alpha}|m\rangle \langle m|j_{\alpha}|n\rangle$$
$$\frac{V}{\mathcal{Z}} \sum_{n,m} \int_{-\infty}^{\infty} \frac{d\omega}{2\omega} \int_{-\infty}^{\infty} dt e^{i\omega t} e^{-\beta E_n} e^{-iE_n t} e^{iE_m t} \langle n|j_{\alpha}|m\rangle \langle m|j_{\alpha}|n\rangle.$$
(2.28)

In the bottom line, we switch  $n \leftrightarrow m$  and obtain

$$\int_{-\infty}^{\infty} d\omega \operatorname{Re}\sigma_{\alpha\alpha}(\omega) = \frac{V}{\mathcal{Z}} \sum_{n,m} \int_{-\infty}^{\infty} \frac{d\omega}{2\omega} |\langle n|j_{\alpha}|m\rangle|^{2} \left(e^{-\beta E_{n}} - e^{-\beta E_{m}}\right) \int_{-\infty}^{\infty} dt e^{i(E_{n} - E_{m} + \omega)t}$$
$$= \frac{V}{\mathcal{Z}} \sum_{n,m} \int_{-\infty}^{\infty} \frac{d\omega}{2\omega} |\langle n|j_{\alpha}|m\rangle|^{2} \left(e^{-\beta E_{n}} - e^{-\beta E_{m}}\right) 2\pi\delta \left(E_{n} - E_{m} + \omega\right)$$
$$= \frac{\pi V}{\mathcal{Z}} \sum_{n,m} |\langle n|j_{\alpha}|m\rangle|^{2} \left(e^{-\beta E_{n}} - e^{-\beta E_{m}}\right) \frac{1}{E_{m} - E_{n}}.$$
(2.29)

The matrix element can be rewritten using the definition of the current density operator in Eq. (C.29) as follows

$$V\langle n|j_{\alpha}|m\rangle = -i\langle n|[P_{\alpha},H]|m\rangle = -i\langle n|P_{\alpha}H - HP_{\alpha}|m\rangle = -i(E_m - E_n)\langle\langle n|P_{\alpha}|m\rangle, \quad (2.30)$$

where P is the polarization operator. Plugging this back into Eq. (2.29), we get

$$\int_{-\infty}^{\infty} d\omega \operatorname{Re}\sigma_{\alpha\alpha}(\omega) = \frac{-i\pi}{\mathcal{Z}} \sum_{n,m} \langle n|P_{\alpha}|m\rangle \langle m|j_{\alpha}|n\rangle \left(e^{-\beta E_{n}} - e^{-\beta E_{m}}\right)$$
$$= \frac{-i\pi}{\mathcal{Z}} \sum_{n} e^{-\beta E_{n}} \langle n|P_{\alpha} \sum_{m} |m\rangle \langle m|j_{\alpha}|n\rangle$$
$$+ \frac{i\pi}{\mathcal{Z}} \sum_{m} e^{-\beta E_{m}} \langle m|j_{\alpha} \sum_{n} |n\rangle \langle n|P_{\alpha}|m\rangle$$

$$= -\frac{i\pi}{\mathcal{Z}}\sum_{n}e^{-\beta E_{n}}\langle n|P_{\alpha}j_{\alpha}|n\rangle + \frac{i\pi}{\mathcal{Z}}\sum_{n}e^{-\beta E_{n}}\langle n|j_{\alpha}P_{\alpha}|n\rangle$$
(2.31)

Therefore, we obtain

$$\int_{-\infty}^{\infty} d\omega \operatorname{Re}\sigma_{\alpha\alpha}(\omega) = -i\pi \langle [P_{\alpha}, j_{\alpha}] \rangle_{0}.$$
(2.32)

### 2.3.2 Optical Sum Rule for the Holstien Model

In the Holstein model, the polarization operator commutes with the interacting part of the Hamiltonian, so the current density operator is given by Eq. (C.37). Hence, the optical sum rule can be written as

$$\int_{-\infty}^{\infty} d\omega \operatorname{Re}\sigma_{\alpha\alpha}(\omega) = \frac{t_0 \pi}{V} \sum_{\mathbf{r}_1, \mathbf{r}_2, \boldsymbol{\delta}} \delta_{\alpha} r_{2\alpha} \left\langle \left[ c_{\mathbf{r}_2}^{\dagger} c_{\mathbf{r}_2}, c_{\mathbf{r}_1 + \boldsymbol{\delta}}^{\dagger} c_{\mathbf{r}_1} \right] \right\rangle_0 = \frac{t_0 \pi}{V} \sum_{\mathbf{r}, \boldsymbol{\delta}} \delta_{\alpha}^2 c_{\mathbf{r} + \boldsymbol{\delta}}^{\dagger} c_{\mathbf{r}}$$
(2.33)

In the case of a 1D Holstein model, we can substitute  $\delta_{\alpha}^2 \rightarrow 1$  and use the fact that the kinetic part of the Hamiltonian can be written as in Eq. (C.35), to obtain

$$\int_{-\infty}^{\infty} d\omega \operatorname{Re}\sigma_{\alpha\alpha}(\omega) = -\frac{\pi}{V} \langle H_{\rm kin} \rangle_0 = 2 \int_0^{\infty} d\omega \operatorname{Re}\sigma_{\alpha\alpha}(\omega).$$
(2.34)

# 2.4 Diagrammatic Approach to Optical Conductivity

#### 2.4.1 General Theory

Up to now, we have not taken into account the q dependence of the optical conductivity. This generalization to arbitrary q is actually quite straightforward [1]

$$\sigma_{\alpha\gamma}(\mathbf{q},\omega) = \frac{\chi_{j_{\alpha}j_{\gamma}}(\mathbf{q},\omega) - \chi_{j_{\alpha}j_{\gamma}}(\mathbf{q},\omega=0)}{i\omega},$$
(2.35)

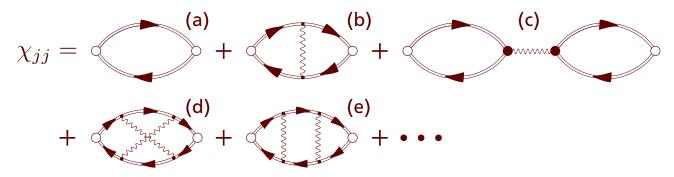
where  $\chi_{j_{\alpha}j_{\gamma}}(\mathbf{q},\omega)$  is given by

$$\chi_{j_{\alpha}j_{\gamma}}(\mathbf{q},\omega) = \chi_{j_{\alpha}j_{\gamma}}(\mathbf{q},i\nu_n \to \omega + i0^+), \qquad (2.36a)$$

$$\chi_{j_{\alpha}j_{\gamma}}(\mathbf{q},i\nu_{n}) = \int_{0}^{\beta} d\tau e^{i\nu_{n}\tau} \frac{1}{N} \langle \hat{T}_{\tau} j^{\alpha}(\mathbf{q},-i\tau) j^{\beta}(-\mathbf{q},0) \rangle.$$
(2.36b)

- **Remark 24.** 1. A well-known result from many-body physics is that analytic continuation  $i\nu_n \rightarrow \omega + i0^+$  of the time-ordered correlation function in the Matsubara space gives retarded correlation function in real frequency space. Hence, we see that Eqs. (2.36) and (2.5) are completely analogous to each other.
  - 2. We included the volume V from Eq. (2.4) into the definition of  $\chi_{j_{\alpha j_{\gamma}}}(\mathbf{q},\omega)$ . This way, some equations will be a bit simpler, but most importantly the Feynman rules for the diagrammatic expansion of  $\chi_{j_{\alpha j_{\gamma}}}(\mathbf{q},\omega)$  will be the same as we formulated in Sec. 2.1.
  - 3. Since we set the volume of the unit cell to be unity, we can interchange  $V \leftrightarrow N$ .
  - 4. One might wonder how does N appear in the denominator of Eq. (2.36b), if we absorbed V from Eq. (2.4) into the definition of  $\chi_{j_{\alpha j_{\gamma}}}(\mathbf{q}, \omega)$ . The reason for this is that  $j(\mathbf{q} = 0)$  and the current density operator that we used in Secs. 2.1 and 2.2 are related as  $j(\mathbf{q} = 0) = Nj$ .

2.4 - Diagrammatic Approach to Optical Conductivity



**Figure 2.1:** Feynman diagrams for  $\chi_{j_{\alpha}j_{\gamma}}(\mathbf{q},\omega)$ .

Although we are mainly interested in the optical conductivity, the diagrammatic expansion is most easily formulated for  $\chi_{j_{\alpha j\gamma}}(\mathbf{q}, \omega)$ . The first few diagrams are shown in Fig. 2.1. These are calculated using the Feynman rules we provided in Sec. 2.1, with an additional rule that the empty circles at the beginning and the end of the diagrams represent the free vertex  $\gamma_{\alpha}(\mathbf{p} + \mathbf{q}, \mathbf{p})$ ; see Fig. 2.2.



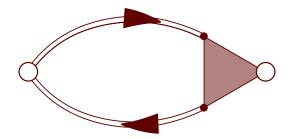
Figure 2.2: Feynman diagram for the free vertex  $\gamma_{\alpha}(\mathbf{p}+\mathbf{q},\mathbf{p})$ 

The exact mathematical form of this quantity depends on the definition of the current density operator. It is different for the system in the continuum and on a lattice. Furthermore, even on a lattice, there is freedom to choose between different, but physically equivalent, expressions for the current density operator. All of these are derived in Appendix C.

Let us now go back to Fig. 2.1 to introduce some useful terminology and provide a physical interpretation that will enable us to intuitively understand the significance of certain diagrams. The diagram in Fig. 2.1(a) is the so-called bubble term, while everything else represents the vertex corrections [1]. The bubble term represents the independent propagation of the electron-hole pair. Both the electron and hole are dressed, as seen from the fact that we use the interacting Green's function in Fig. 2.1(a), but the interaction between them is completely neglected. These are included in higher order terms, such as in Fig. 2.1(b). Actually, there is a whole class of terms analogous to Fig. 2.1(b) known as the *ladder diagrams*. The next term in this class is shown in Fig. 2.1(e), while all the other terms are obtained by adding vertical phonon lines that connect particle and hole propagators. In systems, such as ours, with a low density of charge carriers, it is often expected that these diagrams will give dominant contributions. This is intuitively clear, as the scarcity of charge carriers causes the electron's repeated interactions with the same hole. There are also other classes of diagrams. One example is shown in Fig. 2.1(c), while its higher-order counterparts are obtained by adding additional phonon lines and fermion bubbles in a cascade. Actually, it turns out that this entire class of diagrams can be neglected in the long wavelength limit, on quite general grounds. This will be proved in Chapter 5.

The sum of all these diagrams, excluding the bubble term, is known as the vertex corrections. A reliable estimate of the vertex corrections is known to be a notoriously difficult task. In fact, their contribution in most systems is largely unknown. One of the goals of this thesis is to investigate the contribution of vertex corrections in one particular system - the Holstein model. This will be postponed until Chapters 5 and 6. Here, we only briefly overview some aspects of the diagrammatic approach.

The Feynman diagrams from Fig. 2.1 can also be written symbolically as in Fig. 2.3, where the



**Figure 2.3:** Alternative way to write Feynman diagrams for  $\chi^{\mu\nu}$ 

shaded part represents the so-called renormalized vertex function  $\Gamma_{\alpha\gamma}(\mathbf{p}, i\nu_n, \mathbf{p} + \mathbf{q}, i\nu_n + i\nu_m)$ . Using this new quantity,  $\chi_{i_{\alpha}i_{\alpha}}(\mathbf{q}, \omega)$  can now be written as

$$\chi_{j_{\alpha}j_{\gamma}}(\mathbf{q},i\nu_{n}) \equiv -\frac{1}{N\beta} \sum_{\mathbf{p},i\nu_{m}} \left[ \gamma_{\alpha}(\mathbf{p}+\mathbf{q},\mathbf{p})G(\mathbf{p}+\mathbf{q},i\nu_{n}+i\nu_{m}) \times \Gamma_{\gamma}(\mathbf{p},i\nu_{n},\mathbf{p}+\mathbf{q},i\nu_{n}+i\nu_{m})G(\mathbf{p},i\nu_{m}) \right]. \quad (2.37)$$

Equation (2.37) can also be taken as a definition of the renormalized vertex  $\Gamma^{\gamma}$ . We see that renormalized vertex  $\Gamma^{\gamma}$  now fully takes into account both the bubble part and the vertex corrections. Thus, finding  $\Gamma^{\gamma}$  and interacting Green's functions is sufficient the calculation of the current-current correlation function (i.e. optical conductivity), and hence represents the central quantity of our study.

Although it looks that introduction of  $\Gamma^{\gamma}$  was unnecessary, the renormalized vertex function will enable us to easily formulate the so-called Ward identities. These identities are actually restrictions on the  $\Gamma_{\alpha\gamma}$  imposed by the law of conservation of electric charge. We will see that the Ward identity will enable us to acquire a deeper understanding of the significance of vertex corrections.

#### 2.4.2 **Bubble Approximation**

The bubble term is completely determined by the one-particle properties of Green's functions. Here, we show how this term is calculated if the spectral function is known.

Restricting ourselves to the q = 0 component, the direct application of Feynman rules imply that

$$\chi_{j_{\alpha}j_{\alpha}}(\mathbf{q}=0,i\nu_{m}) = \underbrace{-\frac{1}{N\beta}}_{\mathbf{k},i\omega_{n}} \sum_{\mathbf{k},i\omega_{n}} v_{k_{\alpha}}G_{\mathbf{k}}(i\nu_{m}+i\omega_{n})G_{\mathbf{k}}(i\omega_{n})v_{k_{\alpha}}, \qquad (2.38)$$

where  $v_{k_{\alpha}}$  is the  $\alpha$ -th component of the velocity  $v_k = \nabla_k \varepsilon_k$ . Using the spectral representation of the Green's function

$$G_{\mathbf{k}}(i\omega_n) = \int_{-\infty}^{\infty} d\omega' \frac{A_{\mathbf{k}}(\omega')}{i\omega_n - \omega'},$$
(2.39)

we see that  $\chi_{j_{\alpha}j_{\alpha}}(\mathbf{q}=0,i\nu_m)$  can be written as

$$\chi_{j_{\alpha}j_{\alpha}}(\mathbf{q}=0,i\nu_{m}) = -\frac{1}{N\beta} \sum_{\mathbf{k}} v_{k_{\alpha}}^{2} \int_{-\infty}^{\infty} d\omega' \int_{-\infty}^{\infty} d\omega'' A_{\mathbf{k}}(\omega') A_{\mathbf{k}}(\omega'') \times \sum_{\omega_{n}} \frac{1}{i\omega_{n}-\omega'} \frac{1}{i\omega_{n}+i\nu_{m}-\omega''}.$$
 (2.40)

The sum over Matsubara frequencies is standardly calculated as

$$\frac{1}{\beta} \sum_{i\omega_n} F(i\omega_n) = \sum_{\text{poles of } F(z)} \operatorname{Res}\left[f(z)F(z)\right],$$
(2.41)

where f(z) is the Fermi-Dirac function

$$f(z) = \frac{1}{e^{\beta z} + 1}.$$
(2.42)

Plugging this back into Eq. (2.40), we obtain

$$\chi_{j_{\alpha}j_{\alpha}}(\mathbf{q}=0,i\nu_{m}) = -\frac{1}{N}\sum_{\mathbf{k}}v_{k_{\alpha}}^{2}\int_{-\infty}^{\infty}d\omega'\int_{-\infty}^{\infty}d\omega''A_{\mathbf{k}}(\omega')A_{\mathbf{k}}(\omega'') \times \left[\frac{f(\omega')}{\omega'-i\nu_{m}-\omega''} + \frac{f(\omega''-i\nu_{m})}{\omega''-\omega'-i\nu_{m}}\right] \quad (2.43)$$

The second term in the square brackets can be simplified

$$f(\omega'' - i\nu_m) = \frac{1}{e^{\beta(\omega'' - i\nu_m)} + 1} = \frac{1}{e^{\beta\omega''} + 1} = f(\omega''),$$
(2.44)

since  $i\nu_m$  is the bosonic Matsubara frequency. Now, Eq. (2.43), after analytic continuation  $i\nu_m \rightarrow \omega + i0^+$ , becomes

$$\chi_{j_{\alpha}j_{\alpha}}(\mathbf{q}=0,\omega) = -\frac{1}{N} \sum_{\mathbf{k}} v_{k_{\alpha}}^{2} \int_{-\infty}^{\infty} d\omega' \int_{-\infty}^{\infty} d\omega'' A_{\mathbf{k}}(\omega') A_{\mathbf{k}}(\omega'') \\ \times \left[ \frac{f(\omega')}{\omega' - \omega'' + \omega + i0^{+}} - \frac{f(\omega'')}{\omega' - \omega'' + \omega + i0^{+}} \right]. \quad (2.45)$$

For the calculation of  $\text{Re}\sigma_{\alpha\alpha}$ , we only need the imaginary part of  $\chi_{j_{\alpha}j_{\alpha}}(\mathbf{q}=0,\omega)$ , as implied by Eq. (2.6). The easiest way to calculate this is to use the Plemelj-Sokhotski theorem

$$\frac{1}{\omega' - \omega'' + \omega + i0^+} = \mathcal{P}\frac{1}{\omega' - \omega'' + \omega} - i\pi\delta(\omega' - \omega'' + \omega), \qquad (2.46)$$

from which we obtain

$$\chi_{j_{\alpha}j_{\alpha}}(\mathbf{q}=0,\omega) = \frac{\pi}{N} \sum_{\mathbf{k}} v_{k_{\alpha}}^{2} \int_{-\infty}^{\infty} d\omega' \int_{-\infty}^{\infty} d\omega'' A_{\mathbf{k}}(\omega') A_{\mathbf{k}}(\omega'') \times (f(\omega') - f(\omega'')) \,\delta(\omega' - \omega'' + \omega). \quad (2.47)$$

Hence, using Eq. 2.6, we finally obtain

$$\operatorname{Re}\sigma_{\alpha\alpha}(\mathbf{q}=0,\omega) = \frac{\pi}{N} \sum_{\mathbf{k}} v_{k_{\alpha}}^{2} \int_{-\infty}^{\infty} d\omega' A_{\mathbf{k}}(\omega') A_{\mathbf{k}}(\omega'+\omega) \frac{f(\omega') - f(\omega'+\omega)}{\omega}.$$
(2.48)

In our calculations, we normalize the optical conductivity to the concentration of charge carriers  $n_e$ 

$$\mu(\omega) \equiv \frac{\operatorname{Re}\sigma_{\alpha\alpha}(\mathbf{q}=0,\omega)}{n_e} = \frac{\frac{\pi}{N}\sum_{\mathbf{k}}v_{k\alpha}^2\int_{-\infty}^{\infty}d\omega' A_{\mathbf{k}}(\omega')A_{\mathbf{k}}(\omega'+\omega)\frac{f(\omega')-f(\omega'+\omega)}{\omega}}{\frac{1}{N}\sum_{\mathbf{k}}\int_{-\infty}^{\infty}d\omega' A_{\mathbf{k}}(\omega')f(\omega')}.$$
(2.49)

As explained in Sec. 2.1 of Part I, at the end of this calculation we need to substitute  $A_{\mathbf{k}}(\omega') \rightarrow A_{\mathbf{k}}(\omega' + \tilde{\mu})$  and take the limit  $\tilde{\mu} \rightarrow -\infty$ , in order to make a connection between the calculation that

we performed in the grand canonical ensemble, and the formalism where there is only a single electron in the band. In conjunction, we shift the variable that we integrate over  $\omega' \to \omega' - \tilde{\mu}$  and obtain

$$\mu_{\alpha\alpha}(\omega) = \lim_{\tilde{\mu}\to-\infty} \frac{\frac{\pi}{N} \sum_{\mathbf{k}} v_{k_{\alpha}}^2 \int_{-\infty}^{\infty} d\omega' A_{\mathbf{k}}(\omega') A_{\mathbf{k}}(\omega'+\omega) \frac{f(\omega'-\tilde{\mu})-f(\omega'+\omega-\tilde{\mu})}{\omega}}{\frac{1}{N} \sum_{\mathbf{k}} \int_{-\infty}^{\infty} d\omega' A_{\mathbf{k}}(\omega') f(\omega'-\tilde{\mu})}.$$
(2.50)

In this limit, it holds that  $f(\nu - \tilde{\mu}) \approx e^{-\beta\nu} e^{\beta\tilde{\mu}}$ . The factors  $e^{\beta\tilde{\mu}}$  in the denominator and numerator cancel out, and we finally obtain

$$\mu_{\alpha\alpha}(\omega) = \frac{\pi \sum_{\mathbf{k}} v_{k_{\alpha}}^2 \int_{-\infty}^{\infty} d\omega' A_{\mathbf{k}}(\omega') A_{\mathbf{k}}(\omega' + \omega) \frac{e^{-\beta\omega'} - e^{-\beta(\omega' + \omega)}}{\omega}}{\sum_{\mathbf{k}} \int_{-\infty}^{\infty} d\omega' A_{\mathbf{k}}(\omega') e^{-\beta\omega'}}.$$
(2.51)

In the limit  $\omega \rightarrow 0$ , this quantity is known as the (charge) mobility  $\mu$ 

$$\mu = \lim_{\omega \to 0} \mu_{\alpha\alpha}(\omega) = \frac{\pi\beta \sum_{\mathbf{k}} v_{k_{\alpha}}^2 \int_{-\infty}^{\infty} d\omega' A_{\mathbf{k}}(\omega')^2 e^{-\beta\omega'}}{\sum_{\mathbf{k}} \int_{-\infty}^{\infty} d\omega' A_{\mathbf{k}}(\omega') e^{-\beta\omega'}}.$$
(2.52)

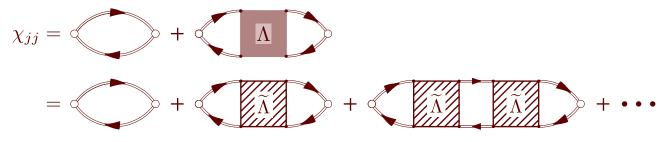
This is a very important physical quantity, and we will be calculating it in the Holstein model.

**Remark 25.** We will be calculating mobility and optical conductivity only for the 1D Holstein model. In that case  $v_k = d\varepsilon_k/dk = 2t_0 \sin k$ .

## **2.5 DMFT Optical Conductivity in the limit** $d \to \infty$

In our numerical applications, we will be calculating optical conductivity and mobility within the cumulant expansion method, DMFT, SCMA, and some methods that we will introduce later on in the thesis. For each of these methods, we can calculate the optical conductivity in the bubble approximation, using the formulas we derived in Sec. (2.4.2). However, those results would be incomplete without the full knowledge of the significance of the vertex corrections. Originally, in the case of the DMFT, this was answered by Khurana [122], and we review his work in this section.

In Chapter 1, we explained that the DMFT equations are formally derived in the limit of an infinite number of dimensions  $d \to \infty$  (in which case they are exact), but they can also be applied in the finite-dimensional case, in which case they only give an approximate solution. In the same manner, here we start by analyzing the DMFT optical conductivity in the limit  $d \to \infty$ . For this, it is useful to use the diagrammatic approach from Sec. 2.4. Although Fig. 2.3 shows a compact way in which the entire diagrammatic expansion can be represented, our present analysis requires separating the contribution of the bubble term from the vertex corrections.

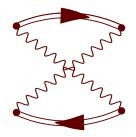


**Figure 2.4:** Another alternative way to write Feynman diagrams for  $\chi^{\mu\nu}$ 

This is what we do in Fig. 2.4. In the top line, we introduced the two-particle vertex function  $\Lambda$ , which completely takes into account the contribution of the vertex corrections. On the other hand, the

bottom line introduced the irreducible two-particle vertex function  $\tilde{\Lambda}$  which plays the same role as the self-energy in the diagrammatic expansion of the Green's function. It has a property that it cannot be split into two pieces by cutting any two fermion lines. Otherwise, there would be overcounting of the diagrams. Hence, there are at least three distinct fermion paths between any two vertices. Thus, in a complete analogy to the analysis that we conducted in Sec. 1.4, we see that the irreducible vertex function  $\tilde{\Lambda}$  has to be diagonal in real-space representation, due to the scaling laws of the Green's functions in the limit  $d \to \infty$ . As a consequence,  $\tilde{\Lambda}$  is momentum-independent in the Fourier space.

**Remark 26.** The conclusion that  $\Lambda$  has at least three distinct paths between any two vertices is true only if we regard  $\Lambda$  to be a part of the  $\chi_{jj}$  correlation function, as shown in Fig. 2.4. Stated differently, this is only true if we regard all vertices of  $\Lambda$  to be internal. This is sufficient for our analysis. However, it should be noted that this property is not necessarily satisfied if we consider  $\Lambda$  to be an independent diagram. One such example is illustrated in Fig. 2.5. Therefore, even though  $\Lambda$  by itself can have momentum dependence, only its local components give a nonvanishing contribution to the  $\chi_{jj}$ .



**Figure 2.5:** An example of an irreducible two-particle vertex function  $\tilde{\Lambda}$ .

The fact that  $\tilde{\Lambda}$  is a momentum-independent quantity has a direct consequence on the vertex corrections for  $\mathbf{q} = 0$  Fourier component of the optical conductivity, as we now demonstrate. The Feynman rules for any one of the vertex correction terms for  $\chi_{j_{\alpha}j_{\gamma}}(\mathbf{q} = 0, i\nu_m)$  read as

$$\sum_{\mathbf{k},i\omega_n} \sum_{\mathrm{odd function of } \mathbf{k}} \underbrace{v_{k_{\alpha}}}_{\mathrm{even function of } \mathbf{k}} \underbrace{G_{\mathbf{k}}(i\nu_m + i\omega_n)G_{\mathbf{k}}(i\omega_n)}_{\mathrm{even function of } \mathbf{k}} \times \underbrace{\cdots}_{\mathrm{independent of } \mathbf{k}} = 0. \quad (2.53)$$

Hence, we conclude that the vertex corrections vanish in the limit  $d \to \infty$  for  $\mathbf{q} = 0$ . Only the bubble term remains in this limit, since it has two vertices with the same momentum, giving  $v_{\alpha}^2$ , which is an even function k. This is why the reasoning that we used in Eq. (2.53) does not work for the bubble term.

# Numerical Results for the Mobility: Comparison Between Different Methods

In the previous chapter, we defined the charge mobility<sup>1</sup> as the DC conductivity, normalized to the concentration of charge carriers<sup>2</sup>  $n_e$ , i.e.

$$\mu = \frac{\sigma^{\rm DC}}{n_e}.\tag{3.1}$$

we already emphasized that this quantity, although being routinely measured in experiments, is tremendously hard to calculate theoretically. Here, we examine the mobility in the 1D Holstein model, within the DMFT, CE, SCMA, and MA, using the bubble approximation we reviewed in the previous chapter. The results that we present are a product of our original work that was published in Ref. [87].

**Remark 27.** In Sec. 2.5, we showed that there are no vertex corrections within the DMFT. Furthermore, in Chapter 5, we demonstrate that the vertex corrections are also vanishing within MA and SCMA, as well. However, all of these methods are approximate and they do not imply that the vertex corrections are absent in the exact solution. In fact, this question will be discussed in detail in Chapter 6.

## **3.1** Technical Details

In terms of the spectral functions, the charge mobility in the bubble approximation can be expressed as in Eq. (2.52). In our case, the dispersion is  $\varepsilon_k = -2t_0 \cos k$ , so Eq. (2.52) becomes

$$\mu = \frac{4\pi t_0^2 \beta \sum_k \int_{-\infty}^{\infty} d\nu A_k(\nu)^2 e^{-\nu/T} \sin^2 k}{\sum_k \int_{-\infty}^{\infty} d\nu A_k(\nu) e^{-\nu/T}},$$
(3.2)

where the momenta k take the values  $k_i = -\pi + \frac{2\pi i}{N}$  for i = 0, 1, 2, ..., N - 1. However, we are interested in the results in the thermodynamic limit, which correspond to  $N \to \infty$ . This is usually obtained by evaluating Eq. (3.2) for some finite N, which is then increased until the results fully converge.

Applying this within the DMFT, SCMA or MA is not numerically expensive, since the self-energy is local. For a given set of parameters  $(\omega_0, g, T)$  we just need to calculate the self-energy once, and then the spectral functions for different values of momenta are obtained as

$$A_k(\omega) = -\frac{1}{\pi} \operatorname{Im} \frac{1}{\omega - \varepsilon_k - \Sigma(\omega)}.$$
(3.3)

<sup>&</sup>lt;sup>1</sup>We often abbreviate the name, and simply call it the mobility.

<sup>&</sup>lt;sup>2</sup>This quantity should also be normalized to the unit charge e, but we already set this to unity.

Therefore, once the self-energy is known, there are no numerically demanding calculations, and a very large number of k-points can be used to ensure the convergence of results. On the other hand, the processing time required for the calculation of  $\mu$  within the CE method rises linearly with the number of k-points we sum over. This is a consequence of the fact that the CE self-energy is not necessarily local. In practice, for every parameter regime the CE was applied to, we checked that N = 64 was large enough to be representative of the thermodynamic limit. This was also crosschecked using the DMFT.

However, the convergence with respect to the number of k points was not the only numerical challenge that was raised. In particular, the term  $e^{-\nu/T}$  in Eq. (3.2) introduces numerical instabilities, as even a small numerical noise of  $A_k(\nu)$  at  $\nu \ll -1$  will be inflated and give an enormous overall error in the mobility. This is why the integrals in Eq. (3.2) require introducing some kind of negative frequency cutoff  $\int_{-\infty}^{\infty} \rightarrow \int_{-\Lambda}^{\infty}$ . We always check that the mobility results converge with respect to  $\Lambda$ . We note that this has to be done in all the methods (DMFT, SCMA, MA, and CE) we use. However, in the case of DMFT, SCMA, and MA, this is easily done due to the high numerical accuracy of our numerical implementations. On the other hand, the convergence with respect to  $\Lambda$  is much harder to achieve within the CE, as the Green's functions are initially calculated in the time-domain and require the use of numerical Fourier transform, which can introduce additional numerical errors. To overcome this, we have implemented a well-known interpolation scheme [123] in order to increase the precision of the Fourier transform. This is explained in detail in Appendix A. Nevertheless, there is still some numerical noise in the regimes of low temperatures and strong interactions which prevented us from precisely calculating the mobility in these cases. We note that we will only show the data where an accurate calculation was possible.

**Remark 28.** Other than introducing numerical instabilities, there are also some important consequences of the exponential term  $e^{-\nu/T}$  in Eq. (3.2). This term, despite the factor  $\sin^2 k$  in the numerator of Eq. (3.2), implies that the largest contribution to the mobility most commonly comes from the spectral functions around the bottom of the band ( $k \approx 0$ ), as they are typically situated at lower frequencies with respect to their higher momentum counterparts. This is actually promising for the *CE*, as we have seen that the spectral function predictions of this method are more reliable for  $k \approx 0$ than for  $0 < k < \pi$ .

# 3.2 Results

In Fig. 3.1i, we present the DMFT, CE, and SCMA numerical results for the temperature dependence of the charge mobility in the bubble approximation. We also show the MA results in Fig. 3.1ii, but these will be only briefly discussed.

#### Very Weak Couplings

For very weak electron-phonon coupling, all methods are in agreement; see Fig. 3.1 for  $\alpha \leq 0.25$ . In this case, the electron-phonon scattering is weak, which is why the quasiparticle lifetime  $\tau_k$  is long, and the linear time dependence dominates in the cumulant function. This last claim can be seen by inspecting Eq. (3.43) and Fig. 3.1(c), both from Part II. Although that figure demonstrates that the cumulant function is linear for large times, we need to keep in mind that, in the general case, the Green's function  $G_k(t) = G_{k,0}(t) \exp(C_k(t))$  might already be attenuated before the cumulant actually starts being linear. However, since g is only a prefactor in Eq. (3.43) of Part II and the lifetime scales as  $\tau_k \propto g^{-2}$  (see Eq. (3.45) of Part II), we see that if the electron-phonon coupling g is sufficiently weak, then the cumulant function will be linear for a long time before the Green's function attenuates. In fact, in this case, the cumulant function will be linear for most of the lifetime  $\tau_k$ . Hence, we can approximate that Eq. (3.19) holds in the entire domain of time

$$C_k - i\varepsilon_k t \approx -i\tilde{E}_k t + \text{const},$$
 (3.4)

where the real and imaginary part of  $\tilde{E}_k$  correspond to the quasiparticle energy and lifetime

$$\operatorname{Re}\tilde{E}_{k} = E_{p,k}; \qquad \operatorname{Im}\tilde{E}_{k} = -\frac{1}{2\tau_{k}},$$
(3.5)

as we already proved in Sec. 3.2.3 of Part II. In this case, the Green's function is given by Eq. (3.1) of Part II, which reads as<sup>3</sup>

$$G_k(t) = -i\theta(t)e^{-iE_kt} \cdot \text{const},$$
(3.6)

while the corresponding quantity in the Fourier space is given by

$$G_k(\omega) = \frac{\text{const}}{\omega - \tilde{E}_k} = \text{const} \cdot \frac{\omega - E_{p,k} - \frac{i}{2\tau_k}}{(\omega - E_{p,k})^2 + \left(\frac{1}{2\tau_k}\right)^2}.$$
(3.7)

The spectral function is then simply a Lorentzian

$$A_{k}(\omega) = \frac{1}{\pi} \frac{\frac{1}{2\tau_{k}}}{(\omega - E_{p,k})^{2} + \left(\frac{1}{2\tau_{k}}\right)^{2}},$$
(3.8)

where we set the constant from Eqs. (3.6) and (3.7) to 1, to ensure that the zeroth spectral sum rule is satisfied. Since we are considering the weak coupling limit, the lifetime  $\tau_k$  is large, so the Lorentzian in Eq. (3.8) can be approximated as a Dirac delta function

$$A_k(\omega) \approx \delta(\omega - E_{p,k}). \tag{3.9}$$

However, we see that there is  $A_k(\nu)^2$  in the numerator of Eq. (3.2). In this case, Eq. (3.9) is not suitable. Instead, we can use the fact that by squaring Eq. (3.8), we get a sharp function with a property that  $\int_{-\infty}^{\infty} d\omega A_k(\omega)^2 = \tau_k \delta(\omega - E_{p,k})/\pi$ . Hence, we can approximate

$$A_k(\omega)^2 = \frac{\tau_k}{\pi} \delta(\omega - E_{p,k}).$$
(3.10)

Plugging Eqs. (3.9) and (3.10) into Eq. (3.2), we obtain

$$\mu_{\text{weak}} \approx \frac{4t_0^2}{T} \frac{\sum_k \tau_k e^{-E_{p,k}/T} \sin^2 k}{\sum_k e^{-E_{p,k}/T}},$$
(3.11)

where  $E_{p,k}$  is given by Eq. (3.65) of Part II and Eq. (2.23) of Part I. We checked that Eq. (3.11) is in agreement with numerical results from Fig. 3.1i in the case of very weak couplings. In addition, we see that at high temperatures Eq. (3.11) further simplifies as  $e^{-E_{p,k}/T} \approx 1$ . In this case, the lifetime is inversely proportional to the temperature  $\tau_k \propto 1/T$ , as seen from Eq. (3.45) of Part II, which implies the power law behavior of the mobility

$$\mu_{\text{weak}} \propto 1/T^2. \tag{3.12}$$

Once again, we emphasize that this conclusion holds only for very weak electron-phonon couplings, where the assumption of weak scattering is still satisfied despite the high temperatures<sup>4</sup>; see Figs. 3.1i(a) and 3.1i(b) for  $\alpha = 0.25$  and Fig. 3.1i(c) for  $\alpha = \sqrt{2}/10$ .

<sup>&</sup>lt;sup>3</sup>The constant in Eq. (3.6) is, of course, not the same constant as in Eq. (3.4).

<sup>&</sup>lt;sup>4</sup>In the case of extremely high temperatures  $T \to \infty$ , due to intense scattering of electrons and phonons, the lifetime tends to zero, and our assumptions no longer continue to hold true, meaning that it cannot be expected that  $\mu_{\text{weak}} \propto 1/T^2$  continues to hold. In fact, the limit  $T \to \infty$  will be discussed in the following text.

#### **Somewhat Stronger Couplings**

If  $\alpha$  (for fixed  $\omega_0$ ) is a little bit larger than the case we already analyzed (but still small), the DMFT, CE, and SCMA all remain in agreement; see Fig. 3.1i(a) for  $\alpha \le 1$  and Figs. 3.1i(b) and 3.1i(c) for  $\alpha \le 0.5$ . However, the range of validity of the MA is smaller, and it proves to be reliable only for much weaker interactions, such as  $\alpha \le 1/\sqrt{2}$  in Fig. 3.1ii(a),  $\alpha \le 0.5$  in Fig. 3.1ii(b), and  $\alpha \le \sqrt{2}/10$  in Fig. 3.1ii(c). Even in these regimes, for lower temperatures, we observe a deviation from the other methos. This is expected as the MA takes into account only the lowest-order Feynman diagram, while the relevance of higher-order diagrams decreases as the temperature is increased.

In these regimes, we see that there is a universal power law behavior at higher temperatures  $\mu \propto T^{-3/2}$ ; see Fig. 3.1i(a) for  $1/\sqrt{2} \le \alpha \le 2.5$ , Fig. 3.1i(b) for  $0.5 \le \alpha \le 2$  and Fig. 3.1i(c) for  $0.5 \le \alpha \le 1$ . Within the CE method, this can be explained as follows. If the temperature is sufficiently high, the Green's function in the time domain is quickly damped, which is why  $C_k(t)$  can be approximated with just the lowest order (quadratic) Taylor expansion around t = 0, which reads as

$$C_k(t) \approx \frac{t^2}{2} \cdot \frac{d^2 C_k(t)}{dt^2} \bigg|_{t=0} = -g^2 (2n_{\rm ph} + 1) \frac{t^2}{2},$$
 (3.13)

as a consequence of Eqs. (3.8) and (3.44), both from Part II.

Therefore, the corresponding Green's function (see Eq. (3.1) of Part II) is thus a Gaussian

$$G_k(t) = -i\theta(t)e^{-i\varepsilon_k t}e^{-\frac{g^2}{2}(2n_{\rm ph}+1)t^2},$$
(3.14)

which also implies the Gaussian spectral function

$$A_k(\omega) = \frac{e^{-\frac{(\omega-\varepsilon_k)^2}{2g^2(2n_{\rm ph}+1)}}}{\sqrt{2\pi g^2(2n_{\rm ph}+1)}}.$$
(3.15)

This form of the spectral function, as we now demonstrate, allows us to completely analytically evaluate the expression in Eq. (3.2). In particular, we directly see that

$$\int_{-\infty}^{\infty} d\nu A_k(\nu) e^{-\beta\nu} = e^{\frac{1}{2}g^2(2n_{\rm ph}+1)\beta^2} e^{-\beta\varepsilon_k}$$
(3.16a)

$$\int_{-\infty}^{\infty} d\nu A_k(\nu)^2 e^{-\beta\nu} = \frac{1}{2\sqrt{g^2(2n_{\rm ph}+1)\pi}} e^{\frac{1}{4}g^2(2n_{\rm ph}+1)\beta^2} e^{-\beta\varepsilon_k}$$
(3.16b)

Now, Eq. (3.2) is evaluated by changing the sum over momenta to integral, as follows

$$\mu_{\text{high}-T} = \frac{4\pi t_0^2 \beta \sum_k \sin^2 k \frac{1}{2\sqrt{g^2(2n_{\text{ph}}+1)\pi}} e^{\frac{1}{4}g^2(2n_{\text{ph}}+1)\beta^2} e^{-\beta\varepsilon_k}}{\sum_k e^{\frac{1}{2}g^2(2n_{\text{ph}}+1)\beta^2} e^{-\beta\varepsilon_k}}$$

$$= \frac{2\pi t_0^2 \beta}{e^{\frac{1}{4}g^2(2n_{\text{ph}}+1)\beta^2} \sqrt{g^2(2n_{\text{ph}}+1)\pi}} \frac{\sum_k e^{2\beta t_0 \cos k} \sin^2 k}{\sum e^{2\beta t_0 \cos k}}$$

$$= t_0^2 \beta e^{-\frac{1}{4}g^2(2n_{\text{ph}}+1)\beta^2} \sqrt{\frac{\pi}{g^2(2n_{\text{ph}}+1)}} \frac{\int_{-\pi}^{\pi} dk \ e^{2\beta t_0 \cos k} \ (1-\cos(2k))}{\int_{-\pi}^{\pi} dk \ e^{2\beta t_0 \cos k}}}.$$
(3.17)

This is now easily evaluated using the integral representation of the modified Bessel functions of the first kind  $I_n$ , which reads as

$$I_n(z) = \frac{1}{\pi} \int_0^{\pi} e^{z \cos \theta} \cos(n\theta) d\theta.$$
(3.18)

Therefore

$$\int_{-\pi}^{\pi} e^{2\beta t_0 \cos k} = 2\pi I_0(2\beta t_0), \qquad (3.19)$$

$$\int_{-\pi}^{\pi} e^{2\beta t_0 \cos k} \, \cos(2k) = 2\pi I_2(2\beta t_0). \tag{3.20}$$

If we additionally use the recurrence relation  $I_0(z) - I_2(z) = \frac{2}{z}I_1(z)$ , we also see that

$$\int_{-\pi}^{\pi} e^{2\beta t_0 \cos k} \left(1 - \cos(2k)\right) = 2\pi \left(I_0(2\beta t_0) - I_2(2\beta t_0)\right) = \frac{2\pi}{\beta t_0} I_1(2\beta t_0).$$
(3.21)

Plugging this back into Eq. (3.17), we finally obtain

$$\mu_{\text{high}-T} = \frac{t_0}{g} \sqrt{\frac{\pi}{2n_{\text{ph}} + 1}} \exp\left(-\frac{g^2(2n_{\text{ph}} + 1)}{4T^2}\right) \frac{I_1(\frac{2t_0}{T})}{I_0(\frac{2t_0}{T})},\tag{3.22}$$

Since we are working in the high-temperature limit, the previous expression can be further simplified using

$$2n_{\rm ph} + 1 \approx 2T/\omega_0,$$
 for large  $T$ , (3.23a)

$$I_1(2t_0/T)/I_0(2t_0/T) \approx t_0/T,$$
 for large T. (3.23b)

Combining this with Eq. (3.22), we finally obtain the result we were looking for

$$\mu_{\rm high-T} \propto T^{-3/2}, \text{ for } T \gg t_0, \omega_0.$$
 (3.24)

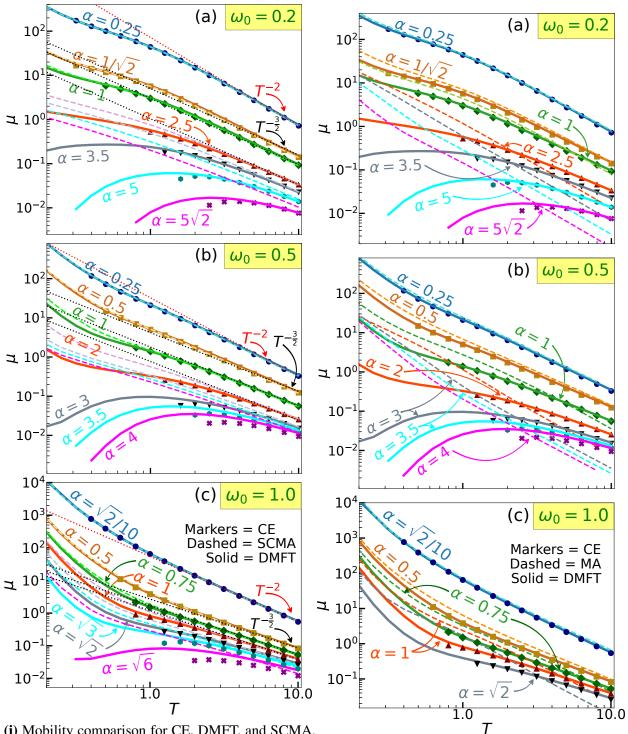
**Remark 29.** The result, obtained by substituting Eq. (3.23) into Eq. (3.22), coincides with the mobility obtained by combining the Einstein relation, between the mobility and diffusion coefficient, with the Marcus formula [4, 124].

The conclusion that we have reached in Eq. (3.24) should be quite general. For the derivation of this result, we only used the fact that the temperature is very high, without any assumptions on the strength of the electron-phonon coupling. This seems to contradict the result in Eq. (3.12). However, this is not the case. As we already noted, Eq. (3.12) is valid in the regime of high temperatures and weak electron-phonon coupling, but not in the case of extremely high temperatures where the assumption of weak scattering breaks down. Therefore, even for weak couplings, we can expect that the temperature dependence of the mobility would eventually transition to the power law behavior of the form  $\mu \propto T^{-3/2}$ , for extremely high temperatures<sup>5</sup>.

#### **Intermediate and Strong Couplings**

In the case of intermediate and strong electron-phonon coupling, MA is practically useless; for example, see Fig. 3.1ii (a) for  $\alpha \gtrsim 2.5$ . On the other hand, the SCMA gives satisfactory results for high temperatures and intermediate electron-phonon couplings, but it deviates from the DMFT at lower temperatures (see, e.g., Fig. 3.1i(a) for  $\alpha = 2.5$  and Fig. 3.1i(b) for  $\alpha = 2$ ) and also for stronger coupling strength (see, e.g., Fig. 3.1i(a) for  $\alpha > 2.5$  and Fig. 3.1i(b) for  $\alpha > 2$ ). At these stronger couplings, the DMFT predicts the non-monotonic mobility, where a region of decreasing mobility with decreasing temperature is ascribed to the hopping transport in phenomenological theories [60, 124]. The strong coupling mobility is better described by the CE than SCMA, although low-temperature results are missing due to our inability to converge the results with respect to the cutoff  $\Lambda$ .

<sup>&</sup>lt;sup>5</sup>We note that in the regimes of stronger electron-phonon couplings, higher temperatures are required for the asymptotic behavior  $\mu \propto T^{-3/2}$  to be reached, as can be seen from the results in Fig. 3.1.



(i) Mobility comparison for CE, DMFT, and SCMA. The dotted red (black) lines are auxiliary lines with (ii) Mobility comparison for CE, DMFT, and MA. the power law behavior  $\mu \propto T^{-2}$  ( $\mu \propto T^{-3/2}$ ). Here  $t_0 = 1.$ 

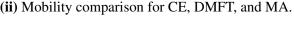


Figure 3.1: Temperature dependence of the mobility for the CE, DMFT, MA, and SCMA.

# Ward Identity and its Consequences

Although we discussed in Sec. 2.4 that the vertex corrections are notoriously difficult to calculate, we emphasize that some insight about them can be gained from the fact that the electric charge has to be conserved. This statement can be formulated in a mathematically rigorous way, using the so-called *Ward identity* [1, 125–127], which we now prove in the finite-temperature case. The proof of this identity for the zero temperature case can be found in Ref. [127]. This identity was also known to be satisfied in the finite-temperature case as well, since the sketch of the derivation appeared in Ref. [125]. Nevertheless, we are not aware of any references where that proof has been presented in detail. This is what we will be doing in this chapter. We note that our proof is more general than the one that was sketched in Ref. [125], as we allow for a larger flexibility in the choice of the current density operator.

# 4.1 Introduction and Mathematical Formulation of the Ward identity

Since the charge conservation represents a relation between the current **j** and the density *n*, it is useful to use a 4-vector<sup>1</sup> notation  $j^{\mu} = (n, \mathbf{j})^{T}$  where these quantities are unified into a single object<sup>2</sup>  $j^{\mu}$ . In addition, we also use  $r \equiv (-i\tau, \mathbf{r})^{T}$ ,  $p \equiv (i\omega, \mathbf{p})$ ,  $\sum_{p} \equiv \sum_{i\omega} \sum_{p}$ , as well as<sup>3</sup>  $\sum_{r} \equiv \int_{0}^{\beta} d\tau \sum_{\mathbf{r}}$ . It is now completely natural to generalize  $\chi_{j_{\alpha}j_{\gamma}}(\mathbf{q}, \omega)$  from Eq. (2.36) by introducing a correlation function between 4-currents

$$\chi_{jj}^{\mu\nu}(\mathbf{q},\tau) = \frac{1}{N} \langle \hat{T}_{\tau} j^{\mu}(\mathbf{q},\tau) j^{\nu}(-\mathbf{q},0) \rangle, \qquad (4.1)$$

and also to introduce the 4-vector generalization of the renormalized current vertex  $\Gamma^{\nu}$  (compare with Eq. (2.37) as follows

$$\chi^{\mu\nu}(q) \equiv -\frac{1}{N\beta} \sum_{p} \left[ \gamma^{\mu}(\mathbf{p} + \mathbf{q}, \mathbf{p}) G(p+q) \Gamma^{\nu}(p, p+q) G(p) \right].$$
(4.2)

Since the renormalized vertex  $\Gamma^{\nu}$  fully takes into account both the bubble part and the vertex corrections, it represents the central quantity of our study [1, 128]. The Ward identity is formulated using this quantity:

<sup>&</sup>lt;sup>1</sup>We use the following convention for the metric  $\eta = [-1, 1, 1, 1]$ 

<sup>&</sup>lt;sup>2</sup>A detailed discussion and derivation of the current operator  $j^{\mu}$ , both in the continuum and on a lattice, was presented in Appendix C (a brief overview is given in Sec. C.7). For now, it suffices to know that the current can be expressed as in Eq. (C.121), with a symmetry property given inf Eq. (C.122).

<sup>&</sup>lt;sup>3</sup>In the case of the continuum we should replace the discrete lattice coordinate **r** with a continuous variable **x**, and hence  $\sum_{\mathbf{r}} \leftrightarrow \int_{-\infty}^{\infty} d\mathbf{x}$ .

**Theorem 3** (Ward identity). Let us consider the hypercubic lattice where p and q are arbitrary 4momenta, G is the interacting Green's function and  $\Gamma^{\mu}$  is the renormalized vertex function. Then, the conservation of charge implies that the following identity holds

$$G(p)^{-1} - G(p+q)^{-1} = \Delta^{\mu}(q)\Gamma_{\mu}(p+q,p).$$
(4.3)

where the Einstein summation convention has been used, while  $\Delta^{\mu}(q)$  is given by<sup>4</sup> Eqs. (C.110) and (C.124).

**Remark 30.** In the limit of long wavelength  $\mathbf{q} \to 0$ , the Ward identity holds even for lattices that are not hypercubic, and also for the system in the continuum. In both of these cases  $\Delta(\mathbf{q}) = \mathbf{q}$ .

# 4.2 **Proof of the Ward Identity**

We now present the proof in the finite-temperature case, but we note that the same proof also works at T = 0, in real time, if we replace  $\int_0^\beta d\tau \leftrightarrow \int_{-\infty}^\infty dt$  and  $\frac{1}{\beta} \sum_{i\omega} \leftrightarrow \int_{-\infty}^\infty \frac{d\omega}{2\pi}$ .

# **4.2.1** Definition of Correlation Function $\Lambda^{\mu}(r_1, r_2, r_3)$

Since the proof of the Ward identity is not completely straightforward, let us try to motivate the main ideas: In Sec. 4.1, we noted that the Ward identity (4.3) is a consequence of the charge conservation

$$\frac{\partial n_{\mathbf{q}}}{\partial \tau} + \mathbf{\Delta}(\mathbf{q}) \cdot \mathbf{j}_{\mathbf{q}}(\tau) = 0.$$
(4.4)

Hence, it is natural to try to apply this for  $j^{\mu}(\mathbf{q}, \tau)$  in the correlation function  $\chi^{\mu\nu}(\mathbf{q}, \tau)$ , which is connected to the renormalized vertex function. However, it turns out that it would be much more useful if the creation and annihilation operators in the expression for current  $j^{\nu}(-\mathbf{q}, \tau = 0) =$  $\sum_{\mathbf{p}} c^{\dagger}_{\mathbf{p}} \gamma^{\nu}(\mathbf{p} - \mathbf{q}, \mathbf{p}) c_{\mathbf{p}-\mathbf{q}}$  appeared in different imaginary times  $c^{\dagger}_{\mathbf{p}}(\tau_1)$  and  $c_{\mathbf{p}-\mathbf{q}}(\tau_2)$ . This could be emulated by defining a new auxiliary quantity intead of the current-current correlation function, such as  $\langle \hat{T}_{\tau} j^{\mu}_{\mathbf{q}} c_{\mathbf{k}}(\tau_x) c^{\dagger}_{\mathbf{k}+\mathbf{q}}(\tau_y)$ . However, somewhat less cumbersome expressions are obtained in the coordinate space, where we can fully utilize the compact 4-vector notation

$$\Lambda^{\mu}(r_1, r_2, r_3) = \langle \hat{T}_{\tau} j^{\mu}(r_3) c(r_1) c^{\dagger}(r_2) \rangle.$$
(4.5)

This function satisfies

$$\Lambda^{\mu}(r_1, r_2, r_3) = \Lambda^{\mu}(r_1 - r_2, 0, r_3 - r_2) = \Lambda^{\mu}(r_1 - r_3, r_2 - r_3, 0) = \Lambda^{\mu}(0, r_2 - r_1, r_3 - r_1) \quad (4.6)$$

as a consequence of temporal and space translation symmetry of the system. In the real-time formalism (at T = 0), this defines  $\Lambda^{\mu}$  on the whole domain of its variables. On the other hand, we need to be more careful in imaginary time formalism. For example, if  $\tau_3 > \tau_1 > \tau_2$ , then:

$$\Lambda^{\mu}(r_{1}, r_{2}, r_{3}) = \operatorname{Tr}\left[e^{-\beta H}e^{\tau_{3}H}j_{\mathbf{r}_{3}}^{\mu}e^{-H\tau_{3}}e^{H\tau_{1}}c_{\mathbf{r}_{1}}e^{-H\tau_{1}}e^{H\tau_{2}}c_{\mathbf{r}_{2}}^{\dagger}e^{-H\tau_{2}}\right]$$
$$= \operatorname{Tr}\left[e^{-H(\beta-\tau_{3}+\tau_{2})}j_{\mathbf{r}_{3}}^{\mu}e^{-H(\tau_{3}-\tau_{1})}c_{\mathbf{r}_{1}}e^{-H(\tau_{1}-\tau_{2})}c_{\mathbf{r}_{2}}^{\dagger}\right].$$
(4.7)

We can guarantee that this expression converges only for  $\tau_2 < \tau_1 < \tau_3 < \beta + \tau_2$ . In other regions (in  $\tau$  space) we will define  $\Lambda^{\mu}$ , such that certain properties are satisfied<sup>5</sup>. Let us motivate what those

<sup>&</sup>lt;sup>4</sup>The corresponding current operator is given by Eq. (C.108)

<sup>&</sup>lt;sup>5</sup>We note that this is exactly the same approach we use for defining the finite temperature Green's function in Matsubara space.

properties are: in this example ( $\tau_2 < \tau_1 < \tau_3 < \beta + \tau_2$ ), notice that  $\tau_i - \beta$  is smaller than  $\tau_1, \tau_2$ , and  $\tau_3$ . Hence

$$\Lambda^{\mu}(\mathbf{r}_{1},\tau_{1},\mathbf{r}_{2},\tau_{2},\mathbf{r}_{3},\tau_{3}-\beta) = \operatorname{Tr}\left[e^{-\beta H}e^{H\tau_{1}}c_{\mathbf{r}_{1}}e^{-H\tau_{1}}e^{H\tau_{2}}c_{\mathbf{r}_{2}}^{\dagger}e^{-H\tau_{2}}e^{H(\tau_{3}-\beta)}j_{\mathbf{r}_{3}}^{\mu}e^{-H(\tau_{3}-\beta)}\right] = \operatorname{Tr}\left[e^{-\beta H}e^{\tau_{3}H}j_{\mathbf{r}_{3}}^{\mu}e^{-H\tau_{3}}e^{H\tau_{1}}c_{\mathbf{r}_{1}}e^{-H\tau_{1}}e^{H\tau_{2}}c_{\mathbf{r}_{2}}^{\dagger}e^{-H\tau_{2}}\right] = \Lambda^{\mu}(r_{1},r_{2},r_{3}),$$
(4.8)

where the cyclic property of trace was used in the second line. We also used the fact that the current operator commutes with all operators under time ordering. Analogous calculation can be conducted for  $\tau_2 \rightarrow \tau_2 - \beta$ , having in mind that  $c_r^{\dagger}$  anticommutes with  $c_r$  under time ordering

$$\Lambda^{\mu}(\mathbf{r}_{1},\tau_{1},\mathbf{r}_{2},\tau_{2}-\beta,\mathbf{r}_{3},\tau_{3}) = -\Lambda^{\mu}(r_{1},r_{2},r_{3}).$$
(4.9)

Also

$$\Lambda^{\mu}(\mathbf{r}_{1},\tau_{1}-\beta,\mathbf{r}_{2},\tau_{2},\mathbf{r}_{3},\tau_{3}) = -\Lambda^{\mu}(r_{1},r_{2},r_{3}).$$
(4.10)

Similar analysis can be conduced for other cases as well. We conclude that the correlation function  $\Lambda^{\mu}$  can be defined by Eq. (4.5), with an additional property that it is periodic with respect to  $\tau_3$ , while being antiperiodic with respect to  $\tau_1$  and  $\tau_2$ , with a period  $\beta$ . Once again, we emphasize that  $\Lambda^{\mu}$  is translationally invariant.

### **4.2.2** Definition of $\tilde{\Gamma}^{\mu}$

As a reminder, we introduced the correlation function  $\Lambda^{\mu}$  since the consequences of the charge conservation (4.4) are much more directly reflected on this quantity than on current-current correlation function  $\chi^{\mu\nu}$ . However, to proceed with the proof of the Ward identity, we first need to find a relation that connects  $\Lambda^{\mu}$  with the renormalized vertex function  $\Gamma^{\mu}$ . To do so, we first introduce a new quantity  $\tilde{\Gamma}_{\mu}(r_1, r_2, r_3)$  such that

$$\Lambda^{\mu}(r_1, r_2, r_3) = \sum_{r_1'} \sum_{r_2'} G(r_1 - r_1') \tilde{\Gamma}^{\mu}(r_1', r_2', r_3) G(r_2' - r_2).$$
(4.11)

Although this looks quite abstract, it turns out that this new quantity, in the Fourier space, is actually the same as the renormalized vertex function  $\Gamma^{\mu}(p, p + q)$  from Eq. (4.2). We will prove this in the following sections, but before that, let us first inspect some properties of  $\tilde{\Gamma}^{\mu}$ : First of all  $\tilde{\Gamma}^{\mu}$  is invariant under spacial translations  $\mathbf{r}_1 \to \mathbf{r}_1 + \mathbf{a}, \mathbf{r}_2 \to \mathbf{r}_2 + \mathbf{a}, \mathbf{r}_3 \to \mathbf{r}_3 + \mathbf{a}$ . This is easily checked from Eq. (4.11) as a consequence of the fact that both  $\Lambda^{\mu}$  and the Green's function G are invariant under such transformation. Furthermore,  $\tilde{\Gamma}^{\mu}(r'_1, r'_2, r_3)$  inherited from  $\Lambda^{\mu}(r_1, r_2, r_3)$  the periodicity with respect to  $\tau_3$  with period  $\beta$ . However, we cannot say anything about the (anti)periodicity with respect to  $\tau'_1$  or  $\tau'_2$ , as the integration over these variables is performed only in the domain<sup>6</sup>  $(0, \beta)$  in Eq. (4.11). Outside of this interval  $\tilde{\Gamma}^{\mu}$  does not even have to be defined. However, we want to define  $\tilde{\Gamma}^{\mu}$  on the whole interval of  $\tau'_1$  and  $\tau'_2$ , such that the subintegral function<sup>7</sup> in Eq. (4.11) becomes periodic with respect to  $\tau'_1$  and  $\tau'_2$ . This is a consequence of the fact that  $G(r_1 - r'_1)$  and  $G(r'_2 - r_2)$  have such properties. Furthermore, it turns out that  $\tilde{\Gamma}_{\mu}$  also posses a symmetry with respect to temporal translations. This can be proved as follows: first we use arbitrary  $\tau$  to translate  $\tau_1 \to \tau_1 + \tau$ ,  $\tau_2 \to \tau_2 + \tau$ ,  $\tau_3 \to \tau_3 + \tau$  in Eq. (4.11), and use the fact that  $\Lambda^{\mu}$  is invariant under such transformation. Then, in the integrals over the imaginary

<sup>&</sup>lt;sup>6</sup>In the T = 0 case, we are dealing with real time that is integrated from  $-\infty$  to  $\infty$ . Hence, in this case we also have the symmetry of  $\tilde{\Gamma}^{\mu}$  with respect to temporal translations.

<sup>&</sup>lt;sup>7</sup>As we noted, the integration is performed with respect to  $\tau$ , since  $\sum_r \equiv \int_0^\beta d\tau \sum_{\mathbf{r}}$ 

times (in the right-hand side of Eq. (4.11)), we use substitutions  $\tau'_1 \to \tau'_1 + \tau$ ,  $\tau'_2 \to \tau'_2 + \tau$ , after which the domain of integration becomes  $(\tau, \beta + \tau)$ . After these transformations, the Green's functions remain unchanged. At last, we use the property that the whole subintegral function in Eq. (4.11) is periodic with a period  $\beta$ . Hence, we can restore the domain over which we integrate from  $(\tau, \beta + \tau)$ back to  $(0, \beta)$ . As a result, all quantities in Eq. (4.11) remain unchanged, expect for the fact that all temporal variables in  $\tilde{\Gamma}_{\mu}$  are shifted by  $\tau$ . This is only possible if  $\tilde{\Gamma}_{\mu}$  possesses a symmetry with respect to temporal tranlations. This completes our proof<sup>8</sup>.

All of these properties finally enable us to define the Fourier series of  $\tilde{\Gamma}^{\mu}$  as

$$\tilde{\Gamma}^{\mu}(p, p+q) = \sum_{r_2} \sum_{r_3} \tilde{\Gamma}^{\mu}(0, r_2, r_3) e^{i(pr_2+qr_3)}.$$
(4.12)

We note that due to (anti)periodic properties that we examed,  $q^0$  is bosonic, while  $p^0$  is fermionic Matsubara frequency. Before we prove that  $\tilde{\Gamma}^{\mu}$  from Eq. (4.12) is indeed the same as  $\Gamma^{\mu}$  from (4.2), let us first show different forms of Fourier transforms. This will be quite useful for us since  $\tilde{\Gamma}^{\mu}$  is defined in the coordinate space (see Eq. (4.11)), while  $\Gamma^{\mu}$  is defined in k-space (see Eq. (4.2)).

#### 4.2.3 Fourier Transform

The purpoise of this section is twofold:

- We define the convention that will be used for the Fourier transform.
- Due to the translational invariance of the system, we will see that it is possible to introduce some arbitrary (free) parameters in the Fourier transform. This gives us the freedom to choose them conveniently in our analysis later.

# $ilde{\Gamma}^{\mu}(r_1,r_2,r_3)$

Translational invariance of  $\tilde{\Gamma}^{\mu}$  enabled us to write its Fourier transform as in Eq. (4.12). However, the translational invariance can also be used to introduce an arbitrary (free) parameter as follows<sup>9</sup>:

$$\tilde{\Gamma}_{\mu}(p, p+q) = \sum_{r_2} \sum_{r_3} \tilde{\Gamma}_{\mu}(0, r_2, r_3) e^{ipr_2 + iqr_3} 
= \begin{bmatrix} r_2 \to r_2 - r_1 \\ r_3 \to r_3 - r_1 \end{bmatrix} 
= \sum_{r_2} \sum_{r_3} \tilde{\Gamma}_{\mu}(0, r_2 - r_1, r_3 - r_1) e^{i[p(r_2 - r_1) + q(r_3 - r_1)]} 
= \sum_{r_2} \sum_{r_3} \tilde{\Gamma}_{\mu}(r_1, r_2, r_3) e^{i[p(r_2 - r_1) + q(r_3 - r_1)]}.$$
(4.13)

Here,  $r_1$  is arbitrary parameter.

<sup>&</sup>lt;sup>8</sup>We note that the properties of (anti)periodicity with period  $\beta$ , and temporal translational invariance are not mutually contradictory since we have an even number "antiperiodic" ( $\tau_1$  and  $\tau_2$ ) variables.

<sup>&</sup>lt;sup>9</sup>The combination of periodic (antiperiodic) variable  $\tau_3$  ( $\tau_2$ ) of  $\tilde{\Gamma}^{\mu}$  with bosonic (fermionic) Matsubara frequency  $q^0$  ( $p^0$ ) has a consequence that the whole subintegral function is periodic with respect to both  $\tau_2$  and  $\tau_3$ . Hence, the domain of integration, of both  $\tau_2$  and  $\tau_3$ , can always be shifted  $(0, \beta) \leftrightarrow (\tau_1, \beta + \tau_1)$  for arbitrary  $\tau_1$ .

$$G(r_1 - r_1')$$

In a completely analogous manner, we can introduce an arbitrary (free) parameter r' into the Fourier transform of the Green's function

$$G(p) = \sum_{r} e^{-ip(r-r')} G(r-r') = \sum_{r} e^{ip(r-r')} G(r'-r), \qquad (4.14)$$

# $\Lambda^{\mu}(r_1, r_2, r_3)$

The quantity  $\Lambda^{\mu}(r_1, r_2, r_3)$  was (originally<sup>10</sup>) defined in Eq. (4.5), as a correlation function between current, annihilation and creation operators. It is thus naturall that the convention for the Fourier transform of  $\Lambda^{\mu}$  follows the convention for  $\mathbf{j}_{\mathbf{q}}$ ,  $c_{\mathbf{p}}$  and  $c_{\mathbf{k}}^{\dagger}$  that (in the case of spacial coordinates) read as:

$$j_{\mathbf{q}}^{\mu} = \sum_{\mathbf{r}} e^{-i\mathbf{q}\mathbf{r}} j^{\mu}(\mathbf{r}), \qquad (4.15a)$$

$$c_{\mathbf{p}} = \frac{1}{\sqrt{N}} \sum_{\mathbf{r}} e^{-i\mathbf{p}\mathbf{r}} c_{\mathbf{r}}, \qquad (4.15b)$$

$$c_{\mathbf{k}}^{\dagger} = \frac{1}{\sqrt{N}} \sum_{\mathbf{r}} e^{i\mathbf{k}\mathbf{r}} c_{\mathbf{r}}^{\dagger}.$$
(4.15c)

We note that the factor  $1/\sqrt{N}$  in Eqs. (4.15b) and (4.15c) is standard convention, as we want to keep the property that c and  $c^{\dagger}$  transform as  $c_{\lambda}^{\dagger} = \sum_{i} \langle i | \lambda \rangle c_{i}^{\dagger}$  and  $c_{\lambda} = \sum_{i} \langle \lambda | i \rangle c_{i}$ , when the basis is changed  $\{|i\rangle\} \rightarrow \{|\lambda\rangle\}$ .

#### Dirac Identity in the Matsubara space

In the real-time formalism, we can get a nice identity<sup>11</sup> if we successively apply Fourier and inverse Fourier transform to an arbitrary function. The same can be done in the Matsubara space as well

$$G(\tau) = \frac{1}{\beta} \sum_{i\omega_n} e^{-i\omega_n \tau} \int_0^\beta d\tau' e^{i\omega_n \tau'} G(\tau')$$
(4.16)

$$= \frac{1}{\beta} \int_0^\beta d\tau' \sum_{i\omega_n} e^{-i\omega_n(\tau-\tau')} G(\tau')$$
(4.17)

$$= \frac{1}{\beta} \int_0^\beta d\tau' \sum_{i\omega_n} e^{-i\omega_n(\tau'-\tau)} G(\tau')$$
(4.18)

In the last line we used the fact that Matsubara frequencies are symmetric, so we can use a substitution  $i\omega_n \rightarrow -i\omega_n$ .

# **4.2.4** Proof that $\tilde{\Gamma}^{\mu}(p, p+q) \equiv \Gamma^{\mu}(p, p+q)$

Let us first remind ourselves that the main purpose of the renormalized vertex function in our study is to use it in Eq. (4.2) to calculate the current-current correlation function. In that sense, we will say that

<sup>&</sup>lt;sup>10</sup>Afterwards we imposed that it has certain symmetry properties in temporal variables; see Sec. 4.2.1

<sup>&</sup>lt;sup>11</sup>Which basically just one of the ways to represent the Dirac delta function

 $\tilde{\Gamma}^{\mu}(p, p+q)$  is identical with  $\Gamma^{\mu}(p, p+q)$  if it produces the same result when inserted into Eq. (4.2). Hence, our task is to prove that  $\chi^{\mu\nu}(q)$  coincides with the following quantity

$$\tilde{\chi}^{\mu\nu}(q) \equiv -\frac{1}{N\beta} \sum_{p} \left[ \gamma^{\mu}(\mathbf{p} + \mathbf{q}, \mathbf{p}) G(p+q) \tilde{\Gamma}^{\nu}(p, p+q) G(p) \right].$$
(4.19)

Since renormalized vertex function was defined in Eq. (4.11) in coordinate space, let us first use the inverse Fourier transform on both  $\tilde{\Gamma}^{\nu}$  and G.

$$\tilde{\chi}^{\mu\nu}(q) = -\frac{1}{N\beta} \sum_{p} \left[ \gamma^{\mu}(\mathbf{p} + \mathbf{q}, \mathbf{p}) \sum_{r_{1}'} e^{i(p+q)(r_{1}'-r_{1})} G(r_{1} - r_{1}') \right] \\\sum_{r_{2}'', r_{3}} \tilde{\Gamma}^{\nu}(r_{1}'', r_{2}'', r_{3}) e^{i\left[p(r_{2}''-r_{1}'')+q(r_{3}-r_{1}'')\right]} \sum_{r_{2}} G(r_{2}' - r_{2}) e^{ip(r_{2}-r_{2}')} \right].$$
(4.20)

Here,  $r_1, r_1''$  and  $r_2'$  are arbitrary parameters. We can now conveniently choose  $r_1'' = r_1'$  and  $r_2' = r_2''$ .<sup>12</sup> Hence

$$\tilde{\chi}^{\mu\nu}(q) = -\frac{1}{N\beta} \sum_{p,r_2,r_3} \left[ \gamma^{\mu}(\mathbf{p} + \mathbf{q}, \mathbf{p}) e^{-i(p+q)r_1} e^{iqr_3} e^{ipr_2} \\ \times \sum_{r'_1, r''_2} G(r_1 - r'_1) \tilde{\Gamma}^{\nu}(r'_1, r''_2, r_3) G(r''_2 - r_2) \right].$$
(4.21)

The bottom line in Eq. (4.21) can be recognized and  $\Lambda^{\nu}(r_1, r_2, r_3)$  from Eq. (4.11).

$$\tilde{\chi}^{\mu\nu}(q) = -\frac{1}{N\beta} \sum_{p,r_2,r_3} e^{-i(p+q)r_1} e^{ipr_2} e^{iqr_3} \gamma^{\mu}(\mathbf{p}+\mathbf{q},\mathbf{p}) \Lambda^{\nu}(r_1,r_2,r_3).$$
(4.22)

It is now convenient to separate the spacial and temporal coordinates. Then, we can now set the arbitrary parameter  $r_1^0 \equiv \tau_1 = 0$ . Since  $\mathbf{r}_1$  is still arbitrary, we can sum over this parameter, and divide everything with the number of k-points (which is equal to N).

$$\tilde{\chi}^{\mu\nu}(q) = -\frac{1}{N\beta} \sum_{\mathbf{p}} \gamma^{\mu}(\mathbf{p} + \mathbf{q}, \mathbf{p}) \sum_{i\omega_{p}} \int_{0}^{\beta} d\tau_{2} \int_{0}^{\beta} d\tau_{3} e^{-i\omega_{p}\tau_{2}} e^{-i\omega_{q}\tau_{3}} \\ \times \frac{1}{N} \sum_{\mathbf{r}_{1}, \mathbf{r}_{2}, \mathbf{r}_{3}} e^{-i(\mathbf{p} + \mathbf{q})\mathbf{r}_{1}} e^{i\mathbf{p}\mathbf{r}_{2}} e^{i\mathbf{q}\mathbf{r}_{3}} \Lambda^{\nu}(\mathbf{r}_{1}, 0, \mathbf{r}_{2}, \tau_{2}, \mathbf{r}_{3}, \tau_{3}).$$
(4.23)

Using the convention from Eq. (4.15), we can see that the bottom line of Eq. (4.23) is equal to

$$\Lambda^{\nu}(\mathbf{p}+\mathbf{q},0,\mathbf{p},\tau_{2},-\mathbf{q},\tau_{3}) = \Lambda^{\nu}(\mathbf{p}+\mathbf{q},-\tau_{3},\mathbf{p},\tau_{2}-\tau_{3},-\mathbf{q},0),$$
(4.24)

where we used the translational invariance in temporal to obtain the last equality. Plugging this back into Eq. (4.23), using the substitution  $\tau_2 \rightarrow \tau_2 + \tau_3$ , and using the fact that the whole subintegral function is periodic with respect to  $\tau_2$  with period  $\beta$ , such that we can shift the domain of integration from  $(\tau_3, \beta + \tau_3)$  back to  $(0, \beta)$ , we get

$$\tilde{\chi}^{\mu\nu}(q) = -\frac{1}{N\beta} \sum_{\mathbf{p}} \gamma^{\mu}(\mathbf{p} + \mathbf{q}, \mathbf{p}) \sum_{i\omega_p}$$

<sup>&</sup>lt;sup>12</sup>However, we cannot choose for example  $r_1 = r_2$ , as  $r_1$  "sees"  $r_2$  as a variable. The choice  $r''_1 = r'_1$  was allowed (same for  $r'_2 = r''_2$ ) as the free parameter  $r''_1$  is situated inside the integrals over  $r''_2$  and  $r_3$ , where  $r'_1$  is taken to be constant (i.e.  $r''_1$  sees  $r'_1$  as a constant). Of course, we can later interchange the integrals, resulting in the fact that  $r''_1$  no longer sees  $r'_1$  as a constant, but this is allowed due to the Fubini's theorem.

$$\times \int_{0}^{\beta} d\tau_{2} \int_{0}^{\beta} d\tau_{3} e^{-i\omega_{p}(\tau_{2}+\tau_{3})} e^{-i\omega_{q}\tau_{3}} \Lambda^{\nu}(\mathbf{p}+\mathbf{q},-\tau_{3},\mathbf{p},\tau_{2},-\mathbf{q},0).$$
(4.25)

Let us now use the substitution  $\tau_3 \to -\tau_3$  and, similarly as before, use the periodicity to shift the domain of integration back to  $(0, \beta)$ . We get

$$\tilde{\chi}^{\mu\nu}(q) = -\frac{1}{N} \sum_{\mathbf{p}} \gamma^{\mu}(\mathbf{p} + \mathbf{q}, \mathbf{p}) \int_{0}^{\beta} d\tau_{3} e^{i\omega_{q}\tau_{3}} \\ \times \frac{1}{\beta} \sum_{i\omega_{p}} \int_{0}^{\beta} d\tau_{2} e^{-i\omega_{p}(\tau_{2} - \tau_{3})} \Lambda^{\nu}(\mathbf{p} + \mathbf{q}, \tau_{3}, \mathbf{p}, \tau_{2}, -\mathbf{q}, 0).$$
(4.26)

The bottom line of the previous expression can be simplified using Eq. (4.18)

$$\tilde{\chi}^{\mu\nu}(q) = -\frac{1}{N} \sum_{\mathbf{p}} \gamma^{\mu}(\mathbf{p} + \mathbf{q}, \mathbf{p}) \int_{0}^{\beta} d\tau_{3} e^{i\omega_{q}\tau_{3}} \Lambda^{\nu}(\mathbf{p} + \mathbf{q}, \tau_{3}, \mathbf{p}, \tau_{3}, -\mathbf{q}, 0).$$
(4.27)

Since we have only one temporal variable left, we will change the label of the dummy variable  $\tau_3 \rightarrow \tau$ . Furthermore, since  $\tau$  is restricted to the values between 0 and  $\beta$ , we can represent  $\Lambda^{\mu}$  using Eq. (4.5)

$$\tilde{\chi}^{\mu\nu}(q) = -\frac{1}{N} \sum_{\mathbf{p}} \int_0^\beta d\tau e^{i\omega_q \tau} \gamma^\mu(\mathbf{p} + \mathbf{q}, \mathbf{p}) \langle \hat{T}_\tau j^\nu_{-\mathbf{q}}(0) c_{\mathbf{p}+\mathbf{q}}(\tau) c^\dagger_{\mathbf{p}}(\tau) \rangle.$$
(4.28)

Under  $\hat{T}_{\tau}$  we can arbitrarily interchange the operators as long as we keep track of the minus signs. Hence

$$\tilde{\chi}^{\mu\nu}(q) = \frac{1}{N} \int_0^\beta d\tau e^{i\omega_q \tau} \langle \hat{T}_\tau \sum_{\mathbf{p}} c^{\dagger}_{\mathbf{p}}(\tau) \gamma^{\mu}(\mathbf{p} + \mathbf{q}, \mathbf{p}) c_{\mathbf{p}+\mathbf{q}}(\tau) j^{\nu}_{-\mathbf{q}}(0) \rangle$$
(4.29)

Now, we recognize the current operator from Eq. (C.121) and obtain

$$\tilde{\chi}^{\mu\nu}(q) = \frac{1}{N} \int_0^\beta d\tau e^{i\omega_q \tau} \langle \hat{T}_\tau j^\mu_{\mathbf{q}}(\tau) j^\nu_{-\mathbf{q}}(0) \rangle.$$
(4.30)

This coincides with  $\chi^{\mu\nu}(q)$ , as seen from Eqs. (2.36b) and (4.1). This completes the proof that  $\tilde{\Gamma}^{\mu} = \Gamma^{\mu}$ .

This property enables us to apply the charge conservation (4.4) directly in Eq. (4.5), and connect the obtained result to the renormalized vertex function via Eq. (4.11). In order to do that, we first need to figure out how to differentiate expressions which have time ordering operator. This will be discussed in the next section.

#### 4.2.5 Differentiation under the Time-Ordering Operator

#### Theorem 4. Let:

$$A(\tau_1, \tau_2, \tau_3) = \hat{T}_{\tau} Z(\tau_3) X(\tau_1) Y(\tau_2), \qquad (4.31)$$

where  $\hat{T}_{\tau}$  is the time-ordering operator, X and Y are arbitrary fermionic operators<sup>13</sup>, while Z is some bosonic operator<sup>14</sup>. Then:

$$\frac{\partial A}{\partial \tau_3} = \hat{T}_\tau \frac{\partial Z}{\partial \tau_3} XY + \delta(\tau_3 - \tau_1) \hat{T}_\tau[Z, X] Y + \delta(\tau_3 - \tau_2) \hat{T}_\tau X[Z, Y],$$
(4.32)

where [,] is the commutator.

<sup>&</sup>lt;sup>13</sup>In our case these are annihilation and creation operators

<sup>&</sup>lt;sup>14</sup>In our case this is the current operator.

*Proof.* Let us write out the time dependence in the time-ordering operator explicitly:

$$A(\tau_{1}, \tau_{2}, \tau_{3}) = ZXY\theta(\tau_{3} - \tau_{1})\theta(\tau_{1} - \tau_{2}) -ZYX\theta(\tau_{3} - \tau_{2})\theta(\tau_{2} - \tau_{1}) +XYZ\theta(\tau_{1} - \tau_{2})\theta(\tau_{2} - \tau_{3}) +XZY\theta(\tau_{1} - \tau_{3})\theta(\tau_{3} - \tau_{2}) -YZX\theta(\tau_{2} - \tau_{3})\theta(\tau_{3} - \tau_{1}) -YXZ\theta(\tau_{2} - \tau_{1})\theta(\tau_{1} - \tau_{3}).$$
(4.33)

Hence:

$$\frac{\partial A}{\partial \tau_{3}} = \hat{T}_{\tau} \frac{\partial Z}{\partial \tau_{3}} XY 
+ ZXY \delta(\tau_{3} - \tau_{1})\theta(\tau_{1} - \tau_{2}) 
- ZYX \delta(\tau_{3} - \tau_{2})\theta(\tau_{2} - \tau_{1}) 
- XYZ \delta(\tau_{2} - \tau_{3})\theta(\tau_{1} - \tau_{2}) 
- XZY (\delta(\tau_{1} - \tau_{3})\theta(\tau_{3} - \tau_{2}) - \delta(\tau_{3} - \tau_{2})\theta(\tau_{1} - \tau_{3})) 
+ YZX (\delta(\tau_{2} - \tau_{3})\theta(\tau_{3} - \tau_{1}) - \delta(\tau_{3} - \tau_{1})\theta(\tau_{2} - \tau_{3})) 
+ YXZ \delta(\tau_{1} - \tau_{3})\theta(\tau_{2} - \tau_{1}).$$
(4.34)

Let us now group the terms with a common delta function:

$$\frac{\partial A}{\partial \tau_3} - \hat{T}_{\tau} \frac{\partial Z}{\partial \tau_3} XY = \delta(\tau_3 - \tau_1) \Big[ \theta(\tau_1 - \tau_2) (ZXY - XZY) \\ -\theta(\tau_2 - \tau_1) (YZX - YXZ) \Big] \\ +\delta(\tau_3 - \tau_2) \Big[ \theta(\tau_1 - \tau_2) (XZY - XYZ) \\ -\theta(\tau_2 - \tau_1) (ZYX - YZX) \Big]$$
(4.35)

Hence:

$$\frac{\partial A}{\partial \tau_3} = \hat{T}_\tau \frac{\partial Z}{\partial \tau_3} XY + \delta(\tau_3 - \tau_1) \hat{T}_\tau[Z, X] Y + \delta(\tau_3 - \tau_2) \hat{T}_\tau X[Z, Y].$$

$$(4.36)$$

Our next task is to find the consequences of charge conservation (4.4) on  $\Lambda^{\mu}$  and then deduce how is that connected to the renormalized vertex function using Eq. (4.11).

### **4.2.6** The Consequences of Charge Conservation on $\Lambda^{\mu}$

Since the charge conservation (4.4) contains  $\frac{\partial n_{\mathbf{q}}}{\partial \tau}$ , let us first use Eq. (4.36) to differentiate  $\Lambda^0(r_1, r_2, r_3)$  with respect to  $\tau_3$ . We will restrict ourselves to the case then  $\tau_1, \tau_2, \tau_3 \ge 0$ . In this case  $\Lambda^{\mu}$  can be expressed as in Eq. (4.5). We obtain:

$$\frac{\partial \Lambda^{0}(r_{1}, r_{2}, r_{3})}{\partial \tau_{3}} = \langle \hat{T}_{\tau} \frac{\partial n(r_{3})}{\tau_{3}} c(r_{1}) c^{\dagger}(r_{2}) \rangle 
+ \delta(\tau_{3} - \tau_{1}) \langle \hat{T}_{\tau}[n(r_{3}), c(r_{1})] c^{\dagger}(r_{2}) \rangle 
+ \delta(\tau_{3} - \tau_{2}) \langle \hat{T}_{\tau}c(r_{1})[n(r_{3}), c^{\dagger}(r_{2})] \rangle$$
(4.37)

The delta functions ensure that we are always dealing with equal time commutators. To calculate these, we express the density as  $n(r_3) = c^{\dagger}(r_3)c(r_3)$ , and use  $[AB, C] = A\{B, C\} - \{A, C\}B$ , which is needed as the fields  $c^{\dagger}(r)$  are fermionic

$$\delta(\tau_3 - \tau_1)[n(r_3), c(r_1)] = -\delta(\tau_3 - \tau_1) \{ c^{\dagger}(r_3), c(r_1) \} c(r_3)$$
  
=  $-c(r_3) \delta(r_3 - r_1),$  (4.38)

$$\delta(\tau_3 - \tau_2)[n(r_3), c^{\dagger}(r_2)] = \delta(\tau_3 - \tau_2)c^{\dagger}(r_3)\{c(r_3), c^{\dagger}(r_2)\} = c^{\dagger}(r_3)\delta(r_3 - r_2).$$
(4.39)

Plugging this back into Eq. (4.37), and using the definition of the finite-temperature Green's function  $G(r - r') = -\langle \hat{T}c(r)c^{\dagger}(r') \rangle$ , we get

$$\frac{\partial \Lambda^0(r_1, r_2, r_3)}{\partial \tau_3} = \langle \hat{T}_{\tau} \frac{\partial n(r_3)}{\tau_3} c(r_1) c^{\dagger}(r_2) \rangle \\ \delta(r_1 - r_3) G(r_3 - r_2) - \delta(r_2 - r_3) G(r_1 - r_3).$$
(4.40)

It would be useful if we rewrote the previous expression in the k-space, to make it easier to directly apply the the charge conservation from Eq. (4.4). To do so, we can simply apply  $\int d\mathbf{r}_1 e^{-i\mathbf{p}(\mathbf{r}_1-\mathbf{r}_2)} \int d\mathbf{r}_3 e^{-i\mathbf{q}(\mathbf{r}_3-\mathbf{r}_2)}$  to Eq. (4.5) and obtain  $\langle \hat{T}_{\tau} j_{\mathbf{q}}(\tau_3) c_{\mathbf{p}}(\tau_1) c_{\mathbf{p}+\mathbf{q}}^{\dagger}(\tau_2) \rangle$ . This is easily seen, but we demontrate it explicitly using the translational symmetry of the system

$$\frac{1}{N^{2}} \sum_{\mathbf{p},\mathbf{q}} e^{i\mathbf{q}(\mathbf{r}_{3}-\mathbf{r}_{2})} e^{i\mathbf{p}(\mathbf{r}_{1}-\mathbf{r}_{2})} \langle \hat{T}_{\tau} j_{q}^{\mu}(\tau_{3}) c_{p}(\tau_{1}) c_{p+q}^{\dagger}(\tau_{2}) \rangle \\
= \frac{1}{N^{2}} \sum_{\mathbf{p},\mathbf{q}} e^{i\mathbf{q}(\mathbf{r}_{3}-\mathbf{r}_{2})} e^{i\mathbf{p}(\mathbf{r}_{1}-\mathbf{r}_{2})} \\
\times \langle \sum_{\mathbf{r}_{3}'} e^{-i\mathbf{q}\mathbf{r}_{3}'} j_{\mathbf{r}_{3}'}^{\mu}(\tau_{3}) \frac{1}{\sqrt{N}} \sum_{\mathbf{r}_{1}'} e^{-i\mathbf{r}_{1}'\mathbf{p}} c_{\mathbf{r}_{1}'}(\tau_{1}) \frac{1}{\sqrt{N}} \sum_{\mathbf{r}_{2}'} e^{i\mathbf{r}_{2}'(\mathbf{p}+\mathbf{q})} c_{\mathbf{r}_{2}'}^{\dagger}(\tau_{2}) \rangle \\
= \frac{1}{N^{3}} \sum_{\mathbf{r}_{1}',\mathbf{r}_{2}',\mathbf{r}_{3}'} \langle j_{\mathbf{r}_{3}'}^{\mu}(\tau_{3}) c_{\mathbf{r}_{1}'}(\tau_{1}) c_{\mathbf{r}_{2}'}^{\dagger}(\tau_{2}) \rangle \underbrace{\sum_{\mathbf{p}} e^{i\mathbf{p}(\mathbf{r}_{1}-\mathbf{r}_{2}-\mathbf{r}_{1}'+\mathbf{r}_{2}')} \underbrace{\sum_{\mathbf{q}} e^{i\mathbf{q}(\mathbf{r}_{3}-\mathbf{r}_{2}-\mathbf{r}_{3}'+\mathbf{r}_{2}')} \\
= \frac{1}{N} \sum_{\mathbf{r}_{3}'} \langle j_{\mathbf{r}_{3}'}^{\mu}(\tau_{3}) c_{\mathbf{r}_{1}+\mathbf{r}_{3}'-\mathbf{r}_{3}}(\tau_{1}) c_{\mathbf{r}_{2}'+\mathbf{r}_{2}-\mathbf{r}_{3}}^{\dagger}(\tau_{2}) \rangle \\
= \frac{1}{N} \sum_{\mathbf{r}_{3}'} \langle j_{\mathbf{r}_{3}'}^{\mu}(\tau_{3}) c_{\mathbf{r}_{1}+\mathbf{r}_{3}'-\mathbf{r}_{3}}(\tau_{1}) c_{\mathbf{r}_{3}'+\mathbf{r}_{2}-\mathbf{r}_{3}}^{\dagger}(\tau_{2}) \rangle \\
= \frac{1}{N} \sum_{\mathbf{r}_{3}'} \langle j_{\mathbf{r}_{3}'}^{\mu}(\tau_{2},\mathbf{r}_{2}\rangle \\
= \Lambda^{\mu}(\mathbf{r}_{1},\mathbf{r}_{2},\mathbf{r}_{3}) \tag{4.41}$$

In the following, we will use the translational invariance of the system, and set  $r_2 = 0$  everywhere. Let us now switch the spacial coordinates to Fourier space in Eq. (4.40) by applying  $\int d\mathbf{r}_1 e^{-i\mathbf{p}\mathbf{r}_1} \int d\mathbf{r}_3 e^{-i\mathbf{q}\mathbf{r}_3}$ . We get

$$\frac{\partial}{\partial \tau_3} \Lambda^0(\mathbf{p}, \tau_1, \mathbf{p} + \mathbf{q}, 0, \mathbf{q}, \tau_3) = \langle \hat{T}_{\tau} \frac{\partial n_{\mathbf{q}}(\tau_3)}{\partial \tau_3} c_{\mathbf{p}}(\tau_1) c_{\mathbf{p}+\mathbf{q}}^{\dagger}(0) \rangle \\ + \delta(\tau_1 - \tau_3) G(\mathbf{p} + \mathbf{q}, \tau_1) - \delta(\tau_3) G(\mathbf{p}, \tau_1)$$
(4.42)

Due to the continuity Eq. (4.4), the first line on the right-hand side is

$$-\boldsymbol{\Delta}(\mathbf{q})\cdot \Lambda(\mathbf{p},\tau_1,\mathbf{p}+\mathbf{q},0,\mathbf{q},\tau_3).$$

Hence,

$$\frac{\partial}{\partial \tau_3} \Lambda^0(\mathbf{p}, \tau_1, \mathbf{p} + \mathbf{q}, 0, \mathbf{q}, \tau_3) + \mathbf{\Delta}(\mathbf{q}) \cdot \vec{\Lambda}(\mathbf{p}, \tau_1, \mathbf{p} + \mathbf{q}, 0, \mathbf{q}, \tau_3) = 
+ \delta(\tau_1 - \tau_3) G(\mathbf{p} + \mathbf{q}, \tau_1) - \delta(\tau_3) G(\mathbf{p}, \tau_1). \quad (4.43)$$

On the left-hand side of the previous equation, we can use Eq. (4.11), to see the consequences of this identity on the renormalized vertex function<sup>15</sup>. This will be the last piece needed for the proof of the Ward identity.

### 4.2.7 Putting all the Pieces Together

Let us first express  $\Lambda^{\mu}(r_1, r_2, r_3)$  from Eq. (4.11) using the Green's functions and renormalized vertex function in the Fourier space, in order to make a connection with in Eq. (4.43) more easily.

$$\Lambda^{\mu}(r_{1}, r_{2}, r_{3}) = \sum_{r_{1}', r_{2}'} G(r_{1} - r_{1}') \Gamma^{\mu}(r_{1}', r_{2}', r_{3}) G(r_{2}' - r_{2}) 
= \frac{1}{(N\beta)^{4}} \sum_{r_{1}', r_{2}'} \sum_{p_{1}} e^{ip_{1}(r_{1} - r_{1}')} G(p_{1}) 
\times \sum_{p_{2}, q_{2}} e^{-ip_{2}(r_{2}' - r_{1}')} e^{-iq_{2}(r_{3} - r_{1}')} \Gamma^{\mu}(p_{2}, p_{2} + q_{2}) 
\times \sum_{p_{3}} e^{ip_{3}(r_{2}' - r_{2})} G(p_{3}) 
= \frac{1}{(N\beta)^{2}} \sum_{p_{1}, q_{2}} G(p_{1}) \Gamma^{\mu}(p_{1} - q_{2}, p_{1}) G(p_{1} - q_{2}) e^{ip_{1}r_{1}} e^{-iq_{2}r_{3}} e^{-ir_{2}(p_{1} - q_{2})}$$
(4.44)

As before, we are free to set  $r_2 = 0$  due to the translational invariance, and we Fourier transform the spacial part by applying  $\int d\mathbf{r}_1 e^{-i\mathbf{p}\mathbf{r}_1} \int d\mathbf{r}_3 e^{-i\mathbf{q}\mathbf{r}_3}$ . We get

$$\Lambda^{\mu}(\mathbf{p},\tau_{1},\mathbf{p}+\mathbf{q},0,\mathbf{q},\tau_{3}) = \frac{1}{\beta^{2}} \sum_{i\omega_{p_{1}},i\omega_{q_{2}}} G(\mathbf{p},i\omega_{p_{1}})$$
$$\times \Gamma^{\mu}(\mathbf{p}+\mathbf{q},i\omega_{p_{1}}-i\omega_{q_{2}},\mathbf{p},i\omega_{p_{1}})G(\mathbf{p}+\mathbf{q},i\omega_{p_{1}}-i\omega_{q_{2}})e^{-i\omega_{p_{1}}\tau_{1}}e^{i\omega_{q_{2}}\tau_{3}}.$$
(4.45)

Using this, we can calculate the expression given by the left-hand side of Eq. (4.43), obtaining

$$\frac{\partial}{\partial \tau_{3}} \Lambda^{0}(\mathbf{p}, \tau_{1}, \mathbf{p} + \mathbf{q}, 0, \mathbf{q}, \tau_{3}) + \mathbf{\Delta}(\mathbf{q}) \cdot \vec{\Lambda}(\mathbf{p}, \tau_{1}, \mathbf{p} + \mathbf{q}, 0, \mathbf{q}, \tau_{3})$$

$$= \frac{1}{\beta^{2}} \sum_{i\omega_{p_{1}}, i\omega_{q_{2}}} e^{-i\omega_{p_{1}}\tau_{1}} e^{i\omega_{q_{2}}\tau_{3}} G(\mathbf{p}, i\omega_{p_{1}}) \Big[ i\omega_{q_{2}} \Gamma^{0}(\mathbf{p} + \mathbf{q}, i\omega_{p_{1}} - i\omega_{q_{2}}, \mathbf{p}, i\omega_{p_{1}}) \\
+ \mathbf{\Delta}(\mathbf{q}) \cdot \vec{\Gamma}(\mathbf{p} + \mathbf{q}, i\omega_{p_{1}} - i\omega_{q_{2}}, \mathbf{p}, i\omega_{p_{1}}) \Big] G(\mathbf{p} + \mathbf{q}, i\omega_{p_{1}} - i\omega_{q_{2}}) \quad (4.46)$$

Let us now equate right-hand sides of Eqs. (4.46) and (4.43), and apply  $\int_0^\beta d\tau_1 e^{i\omega_p \tau_1} \int_0^\beta d\tau_2 e^{i\omega_q \tau_3}$  to both sides. We get:

$$G(p+q) - G(p) = G(p)\Delta^{\mu}(q)\Gamma_{\mu}(p+q,p)G(p+q)$$
(4.47)

If we divide both sides by  $G(p+q) \cdot G(p)$ 

$$G^{-1}(p) - G^{-1}(p+q) = \Delta^{\mu}(q)\Gamma_{\mu}(p+q,p)$$
(4.48)

This completes the proof of the Ward identity.  $\Box$ 

<sup>&</sup>lt;sup>15</sup>We note that we already proved that  $\tilde{\Gamma} = \Gamma$  in Sec. 4.2.4.

**Remark 31.** In the long wavelength limit  $q \rightarrow$ , the Ward identity can be written as

$$G^{-1}(p) - G^{-1}(p+q) = q^{\mu} \Gamma_{\mu}(p+q,p)$$
(4.49)

**Remark 32.** If make the substitutions  $q \to -q, p \to p+q$ , and multiply both sides by -1, we obtain a Ward identity for  $\Gamma^{\mu}(p+q,p)$  instead of  $\Gamma^{\mu}(p,p+q)$ 

$$G^{-1}(p) - G^{-1}(p+q) = -\Delta^{\mu}(-q)\Gamma_{\mu}(p, p+q)$$
(4.50)

# 4.3 Consequence of the Ward Identity

Ward identity can be very useful for studying the significance of vertex corrections. In particular, Eq. (4.3) imposes a constraint that we cannot arbitrarily choose the Feynman diagrams for the selfenergy (i.e, the Green' function) and the Feynman diagrams for the renormalized vertex function (i.e. conductivity). This will be discussed in more depth later. However, there are other interesting properties that follow as a consequence of the Ward identity. For example, if we set q = 0 in Eq. (4.3), analytically continue the results to the real frequency axis, and use the Dyson equation, we get the following expression for  $\Gamma^0$  that is diagonal with respect to momentum variables

$$\Gamma^{0}(\mathbf{p},\omega_{p}+\omega_{q};\mathbf{p},\omega_{p})=1-\frac{\Sigma_{\mathbf{p}}(\omega_{p}+\omega_{q})-\Sigma_{\mathbf{p}}(\omega_{p})}{\omega_{q}}.$$
(4.51)

One might raise the question of whether similar expression could be derived for  $\vec{\Gamma}$  as well. It turns out that this is possible only if we impose some quite restrictive conditions.

**Theorem 5.** Let  $\Gamma^0(\mathbf{p} + \mathbf{q}, \omega_p + \omega_q; \mathbf{p}, \omega_p)$  and  $\vec{\Gamma}(\mathbf{p} + \mathbf{q}, \omega_p + \omega_q; \mathbf{p}, \omega_p)$  be the density-density and the current-current correlation function<sup>16</sup>. If, in the long wavelength limit  $\mathbf{q} \approx 0$ , these functions are analytic and  $\Gamma^0(\mathbf{p} + \mathbf{q}, \omega_p + \omega_q; \mathbf{p}, \omega_p)$  is an even function of  $\mathbf{q}$ , then the following relations hold

$$\vec{\Gamma}(\mathbf{p},\omega_p + \omega_q;\mathbf{p},\omega_p) = \nabla_{\mathbf{p}}\varepsilon_{\mathbf{p}} + \nabla_{\mathbf{p}}\Sigma_{\mathbf{p}}(\omega_p + \omega_q).$$
(4.52)

Here,  $\Sigma_{\mathbf{p}}(\omega_p)$  is the self-energy of the system, while  $\varepsilon_{\mathbf{p}}$  is the noninteracting dispersion relation.

**Remark 33.** The first term on the right-hand side of Eq. (4.52) is equal to the free current vertex in the long wavelength limit, while the second term gives the contribution of vertex corrections.

*Proof.* Starting from the Ward identity (4.3), analytically continuing results to the real-frequency axis, and using the Dyson equation we see that

$$\Delta^{\mu}(q)\Gamma_{\mu}(p+q,p) = G^{-1}(p) - G^{-1}(p+q) = \varepsilon_{\mathbf{p}+\mathbf{q}} - \varepsilon_{\mathbf{p}} + \Sigma(p+q) - \Sigma(p) - \omega_q.$$
(4.53)

In the long wavelength limit  $\mathbf{q} \rightarrow 0$  we can approximate the right-hand side as

$$\varepsilon_{\mathbf{p}+\mathbf{q}} - \varepsilon_{\mathbf{p}} \approx \mathbf{q} \cdot \nabla_{\mathbf{p}} \varepsilon_{\mathbf{p}}$$
  
$$\Sigma(p+q) \approx \Sigma(\mathbf{p}, \omega_p + \omega_q) + \mathbf{q} \cdot \nabla_{\mathbf{p}} \Sigma(\mathbf{p}, \omega_p + \omega_q)$$
(4.54)

On the other hand, the left hand side can be approximated as follows in the long wavelength limit  ${\bf q} \to 0$ 

$$\Delta^{\mu}(q)\Gamma_{\mu}(p+q,p) \approx \mathbf{q} \cdot \vec{\Gamma}(\mathbf{p}+\mathbf{q},\omega_p+\omega_q,\mathbf{p},\omega_p) - \omega_q \Gamma^0(\mathbf{p}+\mathbf{q},\omega_p+\omega_q,\mathbf{p},\omega_p).$$
(4.55)

<sup>&</sup>lt;sup>16</sup>Here, we abandon the 4-vector notation and switch back to the usual representation where momenta and frequencies are separated.

Up to a linear order in q, using the fact that  $\Gamma^0$  is an even function of q, the previous expression can be written as

$$\Delta^{\mu}(q)\Gamma_{\mu}(p+q,p) \approx \mathbf{q} \cdot \vec{\Gamma}(\mathbf{p},\omega_{p}+\omega_{q},\mathbf{p},\omega_{p}) - \omega_{q}\Gamma^{0}(\mathbf{p},\omega_{p}+\omega_{q},\mathbf{p},\omega_{p}).$$
(4.56)

Plugging this back into Eq. (4.53) and grouping the terms that are of zeroth and first order with respect to q, we get

$$0 = \left[\omega_q - \omega_q \Gamma^0(\mathbf{p}, \omega_p + \omega_q, \mathbf{p}, \omega_p) + \Sigma(\mathbf{p}, \omega_\mathbf{p}) - \Sigma(\mathbf{p}, \omega_\mathbf{p} + \omega_q)\right] + \mathbf{q} \cdot \left[\vec{\Gamma}(\mathbf{p}, \omega_p + \omega_q, \mathbf{p}, \omega_p) - \nabla_\mathbf{p} \varepsilon_\mathbf{p} - \nabla_\mathbf{p} \Sigma(\mathbf{p}, \omega_p + \omega_q)\right]$$
(4.57)

Since q is arbitrary, we see that Eq. (4.52) directly follows from the previous line, which completes the proof.  $\Box$ 

Another consequence of the Ward identity is that we can always find the diagonal components of the renormalized vertex function

**Theorem 6.** *The diagonal components of the renormalized vertex function are completely determined by the self-energy of the system and read as* 

$$\vec{\Gamma}(\mathbf{p},\omega_p;\mathbf{p},\omega_p) = \nabla_{\mathbf{p}}\varepsilon_{\mathbf{p}} + \nabla_{\mathbf{p}}\Sigma_{\mathbf{p}}(\omega_p),$$

$$\Gamma^0(\mathbf{p},\omega_p;\mathbf{p},\omega_p) = 1 - \partial_{\omega_p}\Sigma_{\mathbf{p}}(\omega_p) \equiv \frac{1}{Z}.$$
(4.58)

*Proof.* This can be most easily proved by starting from Eq. (4.55) and noting that both terms on the right-hand side are already of the first order with respect to 4-momentum. Hence, the proof can follow the analogous lines as in theorem 5 without the need for  $\Gamma^0$  to be an even function of q.

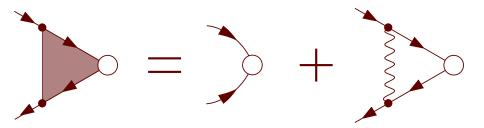
## Vertex Corrections in the Weak Coupling and Atomic Limits of the Holstein Model: Analytical Results

## 5.1 Introduction

As discussed in Chapter 2, the optical conductivity is completely determined by the current-current correlation function, and the latter can be calculated directly using the Feynman diagrams. In the case of the Holstein model, the first few of these diagrams are presented in Fig. 2.1, while their physical meaning was discussed in Sec. 2.4. Using the procedure we reviewed in Sec. 2.4.2, we calculated the charge mobility within the DMFT, CE, SCMA, and MA, by taking into account only the diagram in Fig. 2.1(a), known as the bubble term. However, the contribution of all other diagrams (i.e., the vertex corrections) was not discussed at all. This is what we address here and in the subsequent chapter. To be more precise, in this chapter, we will be dealing with the vertex corrections of the optical conductivity in the weak coupling and atomic limits, where analytic calculations are possible, while the numerical results in other regimes will be presented in the next chapter. We note that although the technical aspect of our work relies on the methodology that was worked out in Ref. [127], the results that we obtain about the vertex corrections in the Holstein model are an original contribution that has yet to be published.

## 5.2 Vertex Corrections in the Weak-Coupling Limit

Let us now investigate whether the vertex corrections give a (significant) contribution, or not, to the optical conductivity in the weak-coupling limit. Just as for the self-energy, since we are unable to exactly evaluate the sum of infinitely many Feynman diagrams in Fig. 2.1, we first need to decide which diagrams are most relevant, and only take those into account. In the case of weak-coupling limit, one might think that it suffices to take just a few lowest-order diagrams, such as those in Figs. 2.1(b) and 2.1(c). While this generally might look justifiable from the point of view of the perturbation theory, the answer to this question actually depends on the approximation in which the self-energy was calculated. This is a consequence of the charge conservation, i.e. the Ward identity, which connects the renormalized irreducible current vertex to the self-energy; see Eq. (4.3). Therefore, to proceed, we first need to exactly specify which Feynman diagrams are included in the self-energy in the weak coupling limit. The conventional approach is to use only the lowest-order diagram (i.e., the Migdal approximation), as in Sec. 2.2 of Part I. However, one could argue that our results from Sec. 2.2 of Part II suggest that the vertex corrections are vanishing in the weak-coupling limit, regardless of whether we use  $\Sigma = \Sigma_{MA}$  or  $\Sigma = \Sigma_{SCMA}$ .



**Figure 5.1:** Approximation for the renormalized vertex function  $\Gamma^{\mu}$  in the weak-coupling limit.

#### **5.2.1** Case when $\Sigma = \Sigma_{MA}$

Using the Ward identity (4.3), we see that<sup>1</sup>

$$\Delta(q)^{\mu}\Gamma_{\mu}(p+q,p) = G_{\mathrm{MA}}^{-1}(p) - G_{\mathrm{MA}}^{-1}(p+q)$$
  
=  $\Sigma_{\mathrm{MA}}(p+q) - \Sigma_{\mathrm{MA}}(p) + \varepsilon_{\mathbf{p}+\mathbf{q}} - \varepsilon_{\mathbf{p}} - q^{0}$   
 $\approx \Sigma_{\mathrm{MA}}(p+q) - \Sigma_{\mathrm{MA}}(p) + \mathbf{q} \cdot \nabla_{\mathbf{p}}\varepsilon_{\mathbf{p}} - q^{0}.$  (5.1)

The last two terms can be written as  $\Delta(q)^{\mu}\gamma_{\mu}(\mathbf{p}+\mathbf{q},\mathbf{p})$ , as seen from the Ward identity for the free theory (C.125). Furthermore, from Eq. (2.17) of Part I we see that  $\Sigma_{MA}(p) = -\frac{g^2}{N\beta}\sum_k D(p-k)G_0(k)$ , where  $G_0$  is the free propagator. Hence

$$\Delta(q)^{\mu}\Gamma_{\mu}(p+q,p) = -\frac{g^2}{N\beta} \sum_{k} \left[ D(p+q-k)G_0(k) - D(p-k)G_0(k) \right] + \Delta(q)^{\mu}\gamma_{\mu}(\mathbf{p}+\mathbf{q},\mathbf{p}).$$
(5.2)

Using the substitution  $k \rightarrow k + q$  in the first term, we get

$$\Delta(q)^{\mu}\Gamma_{\mu}(p+q,p) = -\frac{g^2}{N\beta} \sum_{k} D(p-k) \left[ G_0(k+q) - G_0(k) \right] + \Delta(q)^{\mu} \gamma_{\mu}(\mathbf{p}+\mathbf{q},\mathbf{p})$$
  
$$= -\frac{g^2}{N\beta} \sum_{k} D(p-k) G_0(k+q) G_0(k) \left[ G_0^{-1}(k) - G_0^{-1}(k+q) \right]$$
  
$$+ \Delta(q)^{\mu} \gamma_{\mu}(\mathbf{p}+\mathbf{q},\mathbf{p}).$$
(5.3)

If we once again use the Ward identity for the free theory (C.125), on the terms in the square bracket, the previous expression becomes

$$\Delta(q)^{\mu}\Gamma_{\mu}(p+q,p) = \Delta(q)^{\mu} \Big[ \gamma_{\mu}(\mathbf{p}+\mathbf{q},\mathbf{p}) - \frac{g^2}{N\beta} \sum_{k} D(p-k) \\ \times G_0(k+q)G_0(k)\gamma_{\mu}(\mathbf{p}+\mathbf{q},\mathbf{p}) \Big].$$
(5.4)

While this expression does not uniquely determine  $\Gamma^{\mu}$ , we can nevertheless conclude that the solution

$$\Gamma_{\mu}(p+q,p) = \gamma_{\mu}(\mathbf{p}+\mathbf{q},\mathbf{p}) - \frac{g^2}{N\beta} \sum_{k} D(p-k)G_0(k+q)G_0(k)\gamma_{\mu}(\mathbf{p}+\mathbf{q},\mathbf{p})$$
(5.5)

is in accordance with the Ward identity and hence with the continuity equation. Diagrammatically, this  $\Gamma^{\mu}$  can be represented as in Fig 5.1, which corresponds to the diagrams for  $\chi_{jj}$  shown in Figs. 2.1(a) and 2.1(b).

<sup>&</sup>lt;sup>1</sup>We use the standard four-notation; see Secs. C.7 and 4.1.

<sup>&</sup>lt;sup>2</sup>The Feynman rules are given in Fig. 2.1 of Part I.

The first term in Eq. (5.5) is the free current vertex (it corresponds to the first term on the right-hand side of Fig 5.1 and to the  $\chi_{jj}$  diagram in Fig. 2.1(a)), while the second term is the vertex correction (it corresponds to the second term on the right-hand side of Fig 5.1 and to the  $\chi_{jj}$  diagram in Fig. 2.1(b)). The presented analysis represents the formal justification for taking only the diagram in Fig. 2.1(b) as a vertex correction in the weak coupling.

Let us now calculate the contribution of the diagram in Fig. 2.1(b).

$$\sum_{\substack{i\omega_n+i\omega_q\\\mathbf{k}\\i\omega_n\\i\omega_m}}^{i\omega_n+i\omega_q} \propto \sum_{\mathbf{k}} G(\mathbf{k}, i\omega_n) G(\mathbf{k}, i\omega_n + i\omega_q) \gamma_i(\mathbf{k}, \mathbf{k}) = 0.$$
(5.6)

The previous expression is zero since  $G(\mathbf{k})$  is an even function of momenta,  $\gamma_i(\mathbf{k}, \mathbf{k})$  is odd, while the phonon propagator does not depend on momenta at all. We note that this is only true in the long wavelength limit  $\mathbf{q} \rightarrow \mathbf{0}$ . Otherwise, Eq. (5.6) would contain terms of the form  $G(\mathbf{k} + \mathbf{q})$ , that would not be even under the transformation  $\mathbf{k} \rightarrow -\mathbf{k}$ .

**Remark 34.** Even though we showed that this is in accordance with charge conservation, there nevertheless exists a doubt whether it was justified to omit the diagram in Fig. 2.1(c), as that diagram also has only a single phonon propagator. Luckily, this problem is avoided since the diagram in Fig. 2.1(c) gives a vanishing contribution in the long wavelength limit, on quite general grounds. This is seen as a consequence of the fact that no momentum goes in or out (in the limit  $\mathbf{q} \rightarrow 0$ ) of the first fermion loop, and this loop consists of two Green's functions and one current vertex. Hence, the diagram in Fig. 2.1(c) is proportional to

$$\propto \sum_{\mathbf{k}} \underbrace{G(k)^2 v_{k_x}}_{\substack{G(k) \text{ is even in } \mathbf{k}, \\ while v_{k_x} \text{ is odd}}} \times \underbrace{\cdots}_{\substack{\text{independent} \\ of \mathbf{k}}} = 0,$$
(5.7)

where  $v_{k_x} = \partial_{k_x} \varepsilon_{\mathbf{k}}$  is the x-component of the current vertex. In fact, this proves that even the higherorder diagrams of this type (i.e., the entire class of ring diagrams) vanishes in the long wavelength limit.

#### **5.2.2** Case when $\Sigma = \Sigma_{SCMA}$

Since we gave a thorough explanation of our reasoning in Sec. 5.2.1 in the case when  $\Sigma = \Sigma_{MA}$ , here we concisely repeat the analysis in the case  $\Sigma = \Sigma_{SCMA}$ 

$$\Delta(q)^{\mu}\Gamma_{\mu}(p+q,p) = G_{\text{SCMA}}^{-1}(p) - G_{\text{SCMA}}^{-1}(p+q)$$
  

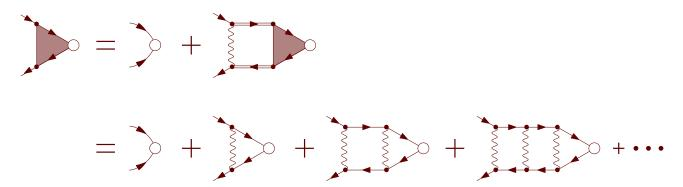
$$\approx \Sigma_{\text{SCMA}}(p+q) - \Sigma_{\text{SCMA}}(p) + \Delta(q)^{\mu}\gamma_{\mu}(\mathbf{p}+\mathbf{q},\mathbf{p}).$$
(5.8)

In the SCMA, the self-energy is given by the Feynman diagram in Fig. 2.4(a). Using the Feynman rules from Fig. 2.1, we see that it can be written as follows

$$\Sigma_{\rm SCMA}(p) = -\frac{g^2}{N\beta} \sum_{k} D(p-k) G_{SCMA}(k).$$
(5.9)

Since this is completely analogous to the expressions we had in Sec. 5.2.1, we deduce that Eq. (5.3), upon substituting  $G_0 \rightarrow G_{\text{SCMA}}$ , remains valid

$$\Delta(q)^{\mu}\Gamma_{\mu}(p+q,p) = \Delta(q)^{\mu}\gamma_{\mu}(\mathbf{p}+\mathbf{q},\mathbf{p}) - \frac{g^2}{N\beta}\sum_{k}D(p-k)$$
$$\times G_{\rm SCMA}(k+q)G_{\rm SCMA}(k)\left[G_{\rm SCMA}^{-1}(k) - G_{\rm SCMA}^{-1}(k+q)\right].$$
(5.10)



**Figure 5.2:** Ladder approximation for the renormalized vertex function  $\Gamma^{\mu}$ 

The terms in the square brackets can be written in terms of the renormalized vertex function, using the Ward identity (see Eq. (4.3))

$$\Delta(q)^{\mu}\Gamma_{\mu}(p+q,p) = \Delta(q)^{\mu} \Big[ \gamma_{\mu}(\mathbf{p}+\mathbf{q},\mathbf{p}) - \frac{g^2}{N\beta} \sum_{k} D(p-k) \\ \times G_{\text{SCMA}}(k+q) G_{\text{SCMA}}(k) \Gamma_{\mu}(\mathbf{p}+\mathbf{q},\mathbf{p}) \Big].$$
(5.11)

Thus, we can read-off that the following solution for the renormalized vertex function is in accordance with the Ward identity

$$\Gamma_{\mu}(p+q,p) = \gamma_{\mu}(\mathbf{p}+\mathbf{q},\mathbf{p}) - \frac{g^2}{N\beta} \sum_{k} D(p-k) G_{\text{SCMA}}(k+q) G_{\text{SCMA}}(k) \Gamma_{\mu}(\mathbf{p}+\mathbf{q},\mathbf{p}).$$
(5.12)

This is an equation for  $\Gamma_{\mu}$ , which needs to be solved self-consistently. Diagrammatically, this Equation can be represented as the first line in Fig. 5.2, while the second line represents the corresponding solution, known as the *ladder approximation*, that is obtained by the iterative application of Eq. (5.12) on itself. In terms of the diagrams for the current-current correlation function, it is represented as the sum of diagrams in Figs. 2.1(a) and 2.1(b), as well as the higher order diagrams which are obtained by adding vertical phonon lines that connect particle and hole propagators. Hence, within this approach, the vertex corrections are determined by the ladder diagrams. However, each of these diagrams is vanishing. This is seen as a consequence of the fact that each of these diagrams if of the form as in Eq. (5.13), where the dots represent the rest of the diagram.

$$\propto \sum_{\mathbf{k}} G(\mathbf{k}, i\omega_n) G(\mathbf{k}, i\omega_n + i\omega_q) \gamma_i(\mathbf{k}, \mathbf{k}) = 0.$$
(5.13)

Since the phonon line in the Feynman diagram carries the momentum, but the phonon propagator is actually momentum independent, we conclude that only the left current vertex and the two fermion Green's function which we see in the Figure above depend on k. Since the fermion Green's function are an even function of k, and the current vertex is odd, we conclude that Eq. (5.13) must be vanishing due to the sum over k. This completes our proof that there are no vertex corrections in the weak coupling limit of the Holstein model.

**Remark 35.** In our analysis, we always restricted ourselves to the long wavelength case  $\mathbf{q} \approx 0$ .

**Remark 36.** Since we showed that the diagrams in Figs. 2.1(b), 2.1(c), and 2.1(e) are all vanishing, we conclude that the diagram n Fig. 2.1(d) is actually the lowest order diagram that contributes to the vertex corrections away from the weak-coupling limit.

**Remark 37.** Even though we concentrated on showing that there are no vertex corrections in the weak-coupling limit of the Holstein model, our results also MA and SCMA methods do not incorporate vertex corrections.

## **5.3** Vertex Corrections in the Atomic Limit

Let us now investigate the importance of vertex corrections in the vicinity of the atomic limit (small  $t_0 \approx 0$ ). First we note that every Feynman diagram for the current-current correlation function has two current vertices, and each of them is already proportional to  $t_0$ . Thus, in the lowest order perturbation theory with respect to the hopping parameter  $t_0$ , all the other elements of the Feynman diagrams (fermion and phonon propagators) can be taken to be strictly at the atomic limit. Both of these propagators are analytically known and are of course k independent at the atomic limit. As a consequence, all the k dependence is in the current vertex, which is an odd function of k. Since the k is summed over, we conclude that all vertex corrections are vanishing. The bubble part is nevertheless still nonzero, as there there are two current vertices with same k, giving an overall even function, which as a consequence does not vanish after the summation over k is performed.

## Optical Conductivity in the Holstein Model: Presenting Numerical Results and Investigating Significance of Vertex Corrections

## 6.1 Introduction and Benchmarks

In the last chapter, we concluded that the vertex corrections in the Holstein model are vanishing in the weak coupling and atomic limits. However, so far, we do not know anything outside of these two limiting cases. Hence, we now continue our analysis by numerically examining the significance of vertex corrections in a wide range of regimes. To do so, we need reliable results for both the exact optical conductivity, as well as the optical conductivity in the bubble approximation. As detailed in Chapter 2, the calculation of exact optical conductivity can be reduced to the calculation of the current-current correlation function. Nevertheless, this is highly nontrivial to evaluate. Calculations on the imaginary axis are possible [50, 129], but analytic continuation to the real axis presents a formidable obstacle. This is why real-time (or frequency) methods are often preferred. One such method is the momentum-space hierarchical equations of motion (HEOM), which was developed very recently by Janković [49]. Using HEOM, it is possible to obtain numerically exact results for the current-current correlation function in the 1D Holstein model. This is currently a state-of-the-art method that represents a natural generalization of the HEOM method that was used for the calculation of single-particle properties; see Sec. 2.5.1 and Ref. [83].

On the other hand, using the fact that the DMFT neglects the vertex corrections (see Sec. 2.5 and Ref. [122]), but gives very accurate spectral functions, we see that those can be used in Eq. (2.51) to obtain practically exact results for the optical conductivity in the bubble approximation. Therefore, the discrepancy between DMFT and HEOM results serves as a measure of the importance of the vertex corrections.

**Remark 38.** One of the reasons why our analysis of vertex corrections is important is because in contrast to model Hamiltonians, the numerically exact approaches are not possible in real materials, and the calculation of the optical conductivity thus requires the use of approximate methods. The bubble approximation is commonly employed (see Sec. 2.4.2), but the contribution of vertex corrections (see Sec. 2.4) largely remains unknown. In fact, even for model Hamiltonians, the contribution of vertex corrections in a wide range of parameter regimes is often unknown, although some progress has been made [130]. We now have a unique opportunity to gain some intuition about these questions in one particular system - the Holstein model.

To obtain the DMFT results we first use the algorithm from Fig. 1.2 of Part II to obtain the self-energy and spectral functions, and then we calculate the optical conductivity normalized to the concentration of charge carriers using Eq. (2.51). As for the numerical calculation of mobility (see

Chapter 3), the exponential factor  $e^{-\beta\omega'}$  in Eq. (2.51) causes numerical instabilities, forcing us to introduce negative frequency cutoff  $\int_{-\infty}^{\infty} \rightarrow \int_{-\Lambda}^{\infty}$  for the calculation of integrals. The calculation is repeated for different values of parameter  $\Lambda$ , which is decreased until the results fully converge. Analogously, we also check that the results converge with respect to the number of k points used in Eq. (2.51), which need to be large enough in order to faithfully represent the thermodynamic limit. If the results have not fully converged, this can often be reflected in the optical sum rule (see Eq. (2.34))

$$\int_{-\infty}^{\infty} d\omega \mu(\omega) = \frac{\pi}{N} \sum_{k} 2t_0 \cos k \int_{-\infty}^{\infty} d\omega A_k(\omega) e^{-\beta\omega},$$
(6.1)

which we also always check to be satisfied. The current-current correlation function on the real and imaginary time axis is then obtained simply using Eqs. (2.20) and (2.21). In theory, knowing each of these quantities  $\mu(\omega)$ ,  $\langle j(t)n \rangle$ ,  $\langle j(-i\tau)n \rangle$  is sufficient to obtain the rest of them. Therefore, any one of these quantities can be used for the study of vertex corrections<sup>1</sup>.

We note that, as for the single-particle properties (see Sec. 2.5.1), the HEOM method for the calculation of the current-current correlation function requires convergence with respect to two parameters: the number of lattice sites N, and the maximum hierarchy depth D. However, numerical problems arise if the electron-phonon coupling constant is too strong, if the temperature is too low, or if the phonon frequency is too small.

In addition to HEOM, we also use the QMC method [129] to crosscheck our results. Within this method, the current-current correlation function is calculated directly on both the real and imaginary time axis. However, it is not always possible to obtain these results for large enough times t, to use Eq. (2.11) and extract the optical conductivity. This is why the QMC will only be used as a benchmark for the current-current correlation functions.

**Remark 39.** We note that Veljko Janković has not only developed the methodology for the HEOM method, but has also generated all the data we will be using in this thesis as a benchmark. On the other hand, the QMC data that we use were provided to us by Nenad Vukmirovi'c and Suzana Miladi'c, as a result of their joint work.

### 6.2 Optical Conductivity in the Weak Coupling Regime

In Chapter 5, we analytically proved that the vertex corrections are vanishing in the weak coupling limit. Here, we use numerical calculations to support those findings. The results are shown in Fig. 6.1.

**Remark 40.** The optical conductivity will always be normalized to the concentration of charge carriers  $n_e$ , and such quantity will be denoted by  $\mu(\omega)$  (earlier this was sometimes denoted by  $\mu_{\alpha\alpha}(\omega)$ ). This will not always be emphasized, but it is nevertheless something one could guess, since we are working in the limit  $n_e \rightarrow 0$ .

As expected, the DMFT is in excellent agreement with HEOM and QMC benchmarks. In Fig. 6.1(b<sub>1</sub>), there seems to be a tiny discrepancy between the HEOM and DMFT results. However, even this difference is not due to the vertex corrections, but actually due to the finite-size effects. To prove this, we implement the DMFT on a lattice with a finite number of lattice sites N. The results are shown in Fig. 6.2. As we see, the DMFT results for N = 160 (which was used in HEOM; see Table 6.1) are not fully converged, but they are on the verge of doing so. In addition, the difference between the DMFT results for N = 160 and N = 300 looks very similar to the difference between HEOM and DMFT in Fig. 6.1(b<sub>1</sub>). On the other hand, Fig. 6.2 demonstrates that N = 160 is sufficient for the imaginary

<sup>&</sup>lt;sup>1</sup>Actually, all of these quantities contain the same information only in the ideal case, when there is no numerical error. In practice, we will see that from the numerical point of view, quantities on a real-time (or frequency) axis are much more useful.

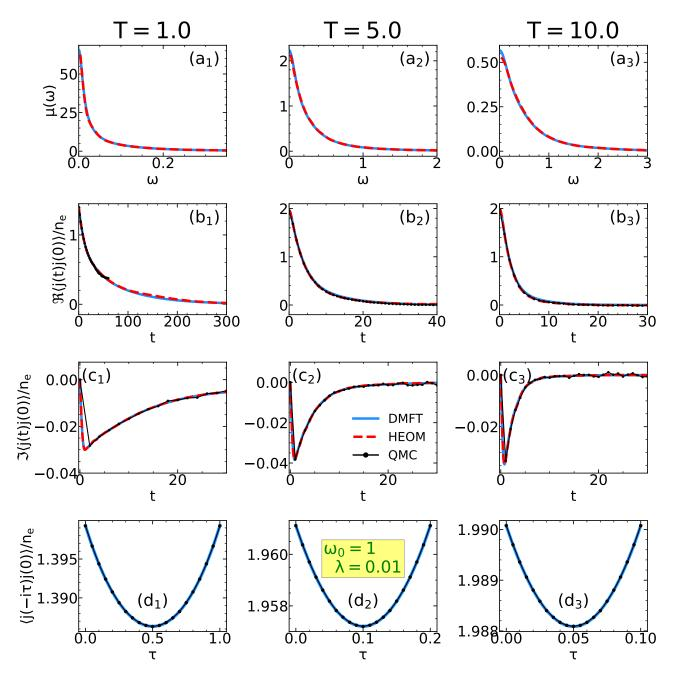


Figure 6.1: Optical conductivities and current-current correlation functions in real and imaginary times in the weak coupling limit  $\omega_0 = 1$ ,  $\lambda = 0.01$ . All quantities are normalized to the concentration of charge carriers.

**Table 6.1:** Number of lattice sites N and the maximum hierarchy depth D that correspond to HEOM/QMC results in Fig. 6.1.

Parameters	$N_{\rm HEOM}$	$D_{\rm HEOM}$	$N_{\rm QMC}$
$\omega_0 = 1 \ \lambda = 0.01 \ T = 1.0$	160	2	60
$\omega_0 = 1 \ \lambda = 0.01 \ T = 5.0$	40	3	60
$\omega_0 = 1 \ \lambda = 0.01 \ T = 10.0$	40	3	60

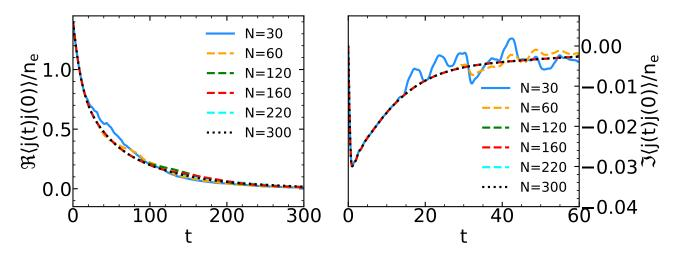


Figure 6.2: Finite-size effects in the current-current correlation function for  $\omega_0 = 1$ ,  $\lambda = 0.01$ , and T = 1.

part of the current-current correlation function to converge. This is in accordance with Fig.  $6.1(c_1)$ . Thus, taking everything into account, we conclude that the discrepancy in Fig.  $6.1(b_1)$  must be due to the finite-size effects.

## 6.3 Optical Conductivity for Intermediate and Strong Electron-Phonon Coupling

The results for intermediate coupling are presented in Figs. 6.3 and 6.4, while the corresponding values of HEOM/QMC chain lengths and maximum hierarchy depth are displayed in Table 6.2. We observe that the vertex corrections are substantial for  $\lambda = 0.5$  (see Figs. 6.3(a<sub>1</sub>)–6.3(a<sub>2</sub>)). A discrepancy between the DMFT and HEOM/QMC results is also evident in Figs. 6.3(b<sub>1</sub>)–6.3(b<sub>2</sub>)) and Figs. 6.3(c<sub>1</sub>)–6.3(c<sub>2</sub>)). However, the DMFT and QMC data for the imaginary-time current-current correlation function are in very good agreement; see Figs. 6.3(d<sub>1</sub>)–6.3(d<sub>2</sub>)). Looking at it the other way around, we conclude that a tiny change in the imagery axis data can lead to an enormous difference in the real axis data. This demonstrates why it is extremely difficult to extract reliable information about the optical conductivity from the data on the imaginary-time (or frequency) axis, and why real-time (or frequency) methods are often preferred. From now on, we will not be showing any results of the imaginary-time correlation functions.

For  $\lambda = 1$  we observe that vertex corrections in  $\mu(\omega)$  are also considerable, but it seems that the difference between DMFT and HEOM predictions is not as drastic for  $\mu(\omega = 0)$ ; see Figs. 6.4(a<sub>1</sub>)–6.4(a<sub>2</sub>)). However, we should keep in mind that the temperature in both of these regimes is relatively high, and that the comparison for lower temperatures cannot be performed due to the unavailability of the HEOM results. In fact, in Fig. 6.3 we could observe that although HEOM predicted a huge correction for  $\mu_{\text{DMFT}}(\omega = 0)$  at T = 1, the relative difference between  $\mu_{\text{DMFT}}(\omega = 0)$  and  $\mu_{\text{HEOM}}(\omega = 0)$  was drastically reduced at T = 10. Another interesting feature that we point out is that vertex corrections can both increase and decrease the bubble mobility:  $\mu_{\text{HEOM}}(\omega = 0) > \mu_{\text{DMFT}}(\omega = 0)$  at Fig. 6.4(a<sub>1</sub>), while  $\mu_{\text{DMFT}}(\omega = 0) > \mu_{\text{HEOM}}(\omega = 0)$  at Fig. 6.4(a<sub>2</sub>).

An analysis that we have now presented unfortunately cannot be easily repeated in the case of strong electron-phonon coupling  $\lambda = 2$ , as the HEOM data are not available. Therefore, we only present the DMFT and QMC results in Fig. 6.5. We see that while the DMFT is in agreement with QMC for small t, the difference between these methods can be observed for larger times. However, it is hard to quantitatively estimate the significance of vertex corrections in this case for  $\mu(\omega)$ , as accurate QMC results are not available for long enough times.

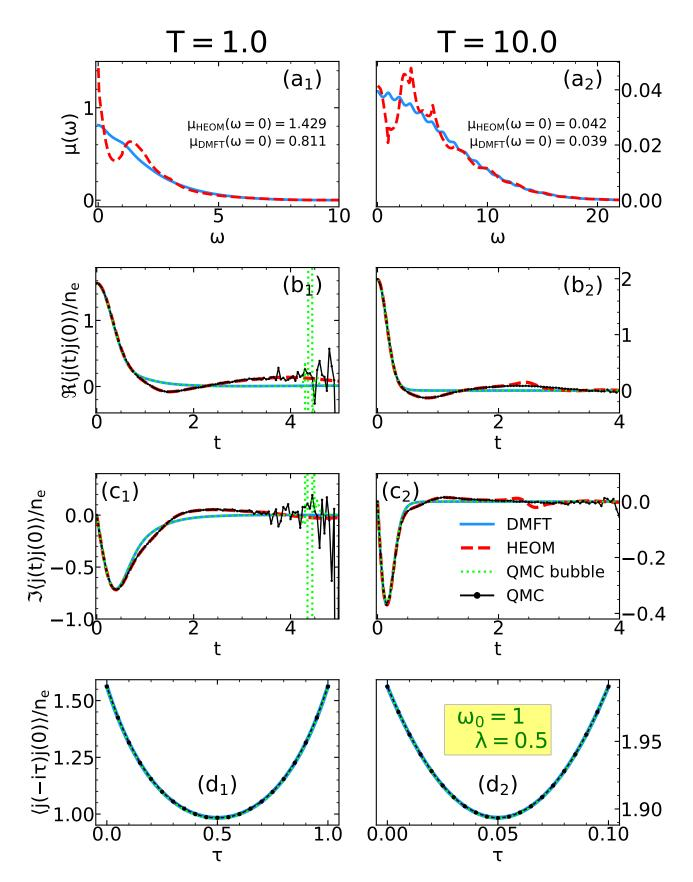


Figure 6.3: Optical conductivities and current-current correlation functions in real and imaginary times in the intermediate coupling regime  $\omega_0 = 1.0$ ,  $\lambda = 0.5$ . All quantities are normalized to the concentration of charge carriers.

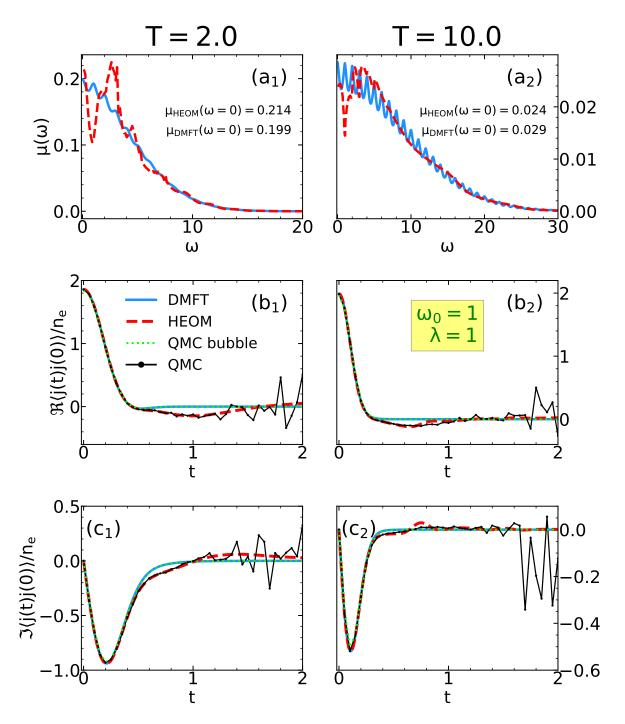


Figure 6.4: Optical conductivities and real-time current-current correlation functions in the intermediate coupling regime  $\omega_0 = 1.0$ ,  $\lambda = 1.0$ . All quantities are normalized to the concentration of charge carriers.

**Table 6.2:** Number of lattice sites N and the maximum hierarchy depth D that correspond to HEOM/QMC results in Figs. 6.3 and 6.4.

Parameters	$N_{\rm HEOM}$	$D_{\rm HEOM}$	$N_{\rm QMC}$
$\omega_0 = 1 \ \lambda = 0.5 \ T = 1.0$	13	6	10
$\omega_0 = 1 \ \lambda = 0.5 \ T = 10.0$	5	21	10
$\omega_0 = 1 \ \lambda = 1.0 \ T = 2.0$	7	12	7
$\omega_0 = 1  \lambda = 1.0  T = 10.0$	7	12	7

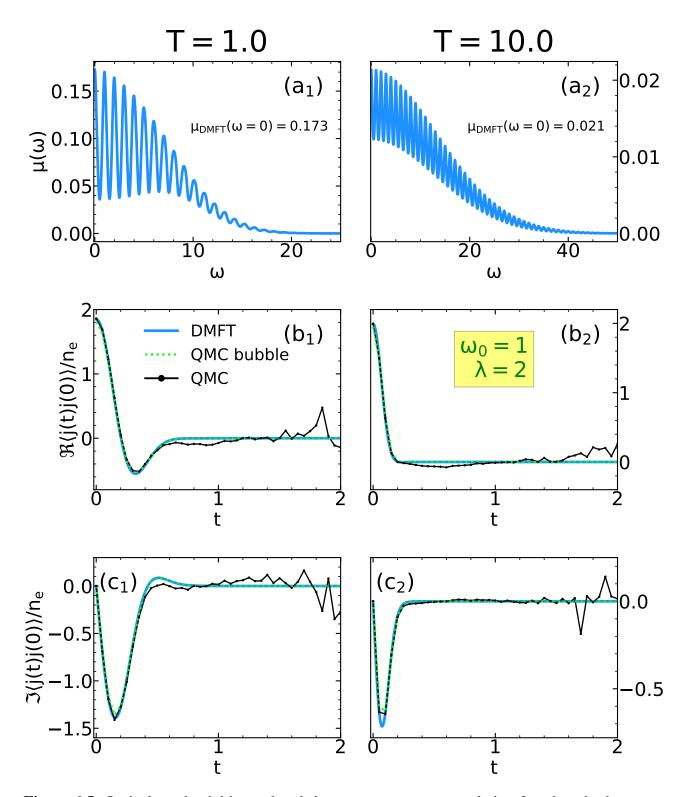


Figure 6.5: Optical conductivities and real-time current-current correlation functions in the strong coupling regime  $\omega_0 = 1.0$ ,  $\lambda = 2.0$ . All quantities are normalized to the concentration of charge carriers. Here,  $N_{\text{QMC}} = 10$ .

## 6.4 Optical Conductivity Close to the Adiabatic Limit

Let us now investigate the optical conductivity close to the adiabatic limit (i.e., the case when  $\omega_0$  is small). In this regime, the constituents of crystal lattice<sup>2</sup> oscillate slowly around their equilibrium position, causing the electron to observe a disordered system on a short timescale  $t \leq \omega_0^{-1}$ . However, this is a *dynamical* disorder. As a consequence, there is no Anderson localization, and the electrons' motion starts being diffusive for large times  $t \gg \omega_0^{-1}$ . This is relevant for the study of organic semiconductors, as the oscillations of their composing molecules are slow due to their large masses and weak restoring Van der Waals forces. The mobility in these systems is described using the so-called transient localization scenario [124] that takes into account both the short- and long-time behavior of electrons. Although an interesting idea for future work, we will not apply the transient localization scenario in our analysis, but will instead focus on the behavior of the system at timescales<sup>3</sup>  $t \leq \omega_0^{-1}$ , which can be described using only the static disorder. Therefore, our description of optical conductivity will be inadequate for  $\omega \leq \omega_0$  (we will get Anderson insulator for  $\omega = 0$ ), but the predictions for  $\omega \geq \omega_0$  will be quite reliable. This will hopefully enable us to reproduce one of the characteristic features, which is the finite frequency peak in optical conductivity (also called the displaced Drude peak) [49, 124]. This will be an important crosscheck for HEOM results.

#### 6.4.1 Replacing Phonons with Static Disorder

From the electron's point of view, the molecules constituting the crystal lattice look like a static disorder on short timescales  $t \leq \omega_0^{-1}$ , because they are displaced from their equilibrium positions, but do not have enough time to move. Stated more formally, in this case, it is possible to remove the phonons from the Hamiltonian, and replace them with a single particle random potential that is diagonal in the coordinate space. This can be seen by rewriting the interaction term of the Hamiltonian as follows

$$H_{\rm el-ph} = -g \sum_{i} (a_i + a_i^{\dagger}) n_i = -g \sqrt{2\omega_0} \sum_{i} X_i n_i, \qquad (6.2)$$

where  $n_i = c_i^{\dagger} c_i$ , while  $X_i$  is the coordinate operator of *i*-th molecule. In the case we are considering  $t \leq \omega_0^{-1}$ , the operator  $X_i$  in Eq. (6.2) can be treated classically by replacing it with a random variable with an appropriate probability distribution p(x). Then, the calculation of arbitrary quantity requires repeating the calculation for many different classical realizations  $X_i$  (taken from probability distribution p(x)), and averaging the end result.

Since we are working in the limit of vanishing electron concentration, p(x) is actually solely determined by the phononic part of the Hamiltonian

$$H_{\rm ph} = \omega_0 a^{\dagger} a, \tag{6.3}$$

and is thus given by

$$p(x) = \frac{1}{\mathcal{Z}_p} \sum_{n=0}^{\infty} e^{-\beta n\omega_0} |\langle x|\psi_n\rangle|^2 = \frac{1}{\mathcal{Z}_p} \langle x| \underbrace{\sum_{n=0}^{\infty} e^{-\beta n\omega_0} |\psi_n\rangle \langle \psi_n|x\rangle}_{=e^{-\beta H}} = \frac{1}{\mathcal{Z}_p} \langle x|e^{-\beta H_{\rm ph}}|x\rangle, \tag{6.4}$$

where  $Z_p$  is the partition function and  $\psi_n$  are the eigenstates of Eq. (6.3) (i.e., they are Hermite functions). From Eq. (6.4) we see that p(x) is just a density matrix of the harmonic oscillator in coordinate representation, which can be found in many books [131–133]. We follow along Ref [131], and formulate:

<sup>&</sup>lt;sup>2</sup>In the remaining part of this chapter, the constituents of crystal lattice will be simply referred to as molecules (as it is the case for organic semiconductors).

<sup>&</sup>lt;sup>3</sup>In the Fourier space, this corresponds to frequencies  $\omega \gtrsim \omega_0$ .

#### **Theorem 7.** The probability distribution p(x) is a Gaussian

$$p(x) = \frac{1}{\sigma\sqrt{2\pi}}e^{-\frac{x^2}{2\sigma^2}}, \qquad \sigma^2 = \frac{1}{2\omega_0}\operatorname{cth}\left(\frac{\beta\omega_0}{2}\right).$$
(6.5)

*Proof.* We start from Eq. (6.3), and drop the term  $\frac{1}{Z_p}$ , which is justified as long as we normalize p(x) at the end of the calculation. Since p(x) is no longer normalized, it does not provide any useful information for a single value of x. This is why we want to examine its value when we vary the argument, i.e. p(x + dx). It can be expressed using the momentum operator P as follows

$$p(x+dx) = \langle x+dx|e^{-\beta H_{\rm ph}}|x+dx\rangle = p(x) + idx\langle x|\left[P,e^{\beta H_{\rm ph}}\right]|x\rangle.$$
(6.6)

This was obtained using the fact that the momentum operator is the generator of the translations

$$|x + dx\rangle = e^{-idxP}|x\rangle \approx (1 - idxP)|x\rangle.$$
(6.7)

Our task is thus reduced to the calculation of the second term in Eq. (6.6). This could be easily accomplished if there was the coordinate operator instead of the momentum operator in Eq. (6.6) (since X acts trivially on  $|x\rangle$ ). In that sense, the following lemma practically solves our problem:

Lemma 3. The following relation always holds

$$\left[P, e^{-\beta H_{\rm ph}}\right] = i\omega_0 \{X, e^{-\beta H_{\rm ph}}\} \, \mathrm{th}\left(\frac{\beta\omega_0}{2}\right),\tag{6.8}$$

where  $\{,\}$  is the anticommutator.

*Proof.* Since  $P \propto a - a^{\dagger}$ , it is useful to examine what happens if we try to commute a (and  $a^{\dagger}$ ) with  $e^{-\beta H_{\rm ph}} = e^{-\beta \omega_0 a^{\dagger} a}$ . This is facilitated using the famous Baker–Campbell–Hausdorff formula

$$e^{B}Ae^{-B} = A + [B, A] + \frac{1}{2!}[B, [B, A]] + \dots$$
 (6.9)

giving:

$$e^{-\beta\omega_0 a^{\dagger} a} a e^{\beta\omega_0 a^{\dagger} a} = a - \beta\omega_0 [a^{\dagger} a, a] + \frac{\beta^2 \omega_0^2}{2!} [a^{\dagger} a, [a^{\dagger} a, a]] = a e^{\beta\omega_0}.$$
 (6.10)

Hence:

$$e^{-\beta\omega_0 a^{\dagger} a} a = e^{\beta\omega_0} a e^{-\beta\omega_0 a^{\dagger} a}, \tag{6.11a}$$

and analogously

$$e^{-\beta\omega_0 a^{\dagger} a} a^{\dagger} = e^{-\beta\omega_0} a^{\dagger} e^{-\beta\omega_0 a^{\dagger} a}.$$
(6.11b)

We would now like to add/subtract these two equations and somehow get the terms proportional to  $a - a^{\dagger}$ , giving momentum operator and terms proportional to  $a + a^{\dagger}$ , giving coordinate operator. This can be accomplished by writing the exponential  $e^{-\beta\omega_0}$  as

$$e^{\beta\omega_0} = \frac{1+x}{1-x} \implies x = \operatorname{th}\left(\frac{\beta\omega_0}{2}\right)$$
 (6.12)

Eqs. (6.11a) and (6.11b) become:

$$\left[1 - \operatorname{th}\left(\frac{\beta\omega_0}{2}\right)\right] e^{-\beta\omega_0 a^{\dagger} a} a = \left[1 + \operatorname{th}\left(\frac{\beta\omega_0}{2}\right)\right] a \ e^{-\beta\omega_0 a^{\dagger} a} \tag{6.13a}$$

$$\left[1 + \operatorname{th}\left(\frac{\beta\omega_0}{2}\right)\right] e^{-\beta\omega_0 a^{\dagger} a} a^{\dagger} = \left[1 - \operatorname{th}\left(\frac{\beta\omega_0}{2}\right)\right] a^{\dagger} e^{-\beta\omega_0 a^{\dagger} a}$$
(6.13b)

Subtracting Eq. (6.13b) from Eq. (6.13a) and simplifying the obtained expression, we get

$$[a - a^{\dagger}, e^{-\beta H}] = -\{a + a^{\dagger}, e^{-\beta H}\} \operatorname{th}\left(\frac{\beta\omega_0}{2}\right).$$
(6.14)

Multiplying both sides with  $-i\sqrt{\frac{\omega_0}{2}}$  we finally obtain

$$\left[P, e^{-\beta H}\right] = i\omega_0 \{X, e^{-\beta H}\} \operatorname{th}\left(\frac{\beta\omega_0}{2}\right), \qquad (6.15)$$

which proves the lemma.

Let us now continue the proof of Theorem 7, and go back to Eq. (6.6)

$$\frac{dp(x)}{dx} = -\omega_0 \operatorname{th}\left(\frac{\beta\omega_0}{2}\right) \langle x|\{X, e^{-\beta H}\}|x\rangle = -2\omega_0 \operatorname{th}\left(\frac{\beta\omega_0}{2}\right) x \, p(x). \tag{6.16}$$

This is a simple differential equation whose solution is exactly the Gaussian in Eq. (6.5). This completes our proof.  $\Box$ 

Therefore, we conclude that in the case we are considering, the electron-phonon interaction can be replaced with an interaction of the form

$$H_{int} \to \sum_{i} \varepsilon_{i} n_{i}; \qquad \varepsilon_{i} = -g\sqrt{2\omega_{0}}X_{i}.$$
 (6.17)

where  $X_i$  can now be understood as a classical random variable with a probability distribution that is given in Eq. (6.5). To make this even more simple,  $\varepsilon_i$  can also be regarded as a random variable with the appropriate distribution. Since the distribution of X is given by the Gaussian (see Eq. (6.5)), we conclude that  $\varepsilon$  will also have a Gaussian distribution, centered around zero, with the following variance

$$\sigma_{\varepsilon}^{2} \equiv \operatorname{Var}\left[\varepsilon\right] = 2\omega_{0}g^{2}\operatorname{Var}\left[X\right] = g^{2}\operatorname{cth}\left(\frac{\beta\omega_{0}}{2}\right) = 2g^{2}\left(\frac{1}{2} + \frac{1}{e^{\beta\omega_{0}} - 1}\right).$$
(6.18)

Hence, the probability distribution for  $\varepsilon$  is given by:

$$p_{\varepsilon}(\varepsilon) = \frac{1}{\sigma_{\varepsilon}\sqrt{2\pi}} e^{-\frac{\varepsilon^2}{2\sigma_{\varepsilon}^2}}.$$
(6.19)

#### 6.4.2 Anderson Approach

So far, we have seen that for the short-time dynamics, the electron-phonon interaction term in the Hamiltonian can replaced by Eq. (6.17), where  $\varepsilon_i$  is the random variable with a probability distribution given by Eq. (6.19). Hence, the phonons are completely removed from the picture, and the total Hamiltonian is given by

$$H = -t_0 \sum_i \left( c_i^{\dagger} c_{i+1} + H.c. \right) + \sum_i \varepsilon_i n_i.$$
(6.20)

In the case when there is only  ${\cal N}$  lattice sites in the system, the Hamiltonian can be written in the following matrix form

where the periodic boundary conditions were assumed. The most straightforward way to solve this is to simply use the exact diagonalization. As a result, we would get eigenvectors  $|n\rangle$  and eigenvalues  $E_n$  that can be used to obtain the optical conductivity from Eq. (2.18) as follows<sup>4</sup>

$$\operatorname{Re}\sigma(\omega) = \frac{N}{2\omega} \int_{-\infty}^{\infty} dt e^{i\omega t} \left[ \langle j(t)j \rangle - \langle jj(t) \rangle \right] = \frac{N}{2\omega} \int_{-\infty}^{\infty} dt e^{i\omega t} \frac{1}{\mathcal{Z}} \sum_{n} e^{-\beta E_{n}} \left[ \langle n|j(t)\mathbb{1}j|n \rangle - \langle n|j\mathbb{1}j(t)|n \rangle \right],$$
(6.22)

where  $\mathbb{1}$  is the identity operator and  $\mathcal{Z} = \sum_{n} e^{-\beta E_n}$  is the partition function. If we now expand the identity operator as  $\mathbb{1} = \sum_{m} |m\rangle \langle m|$ , we get

$$\operatorname{Re}\sigma(\omega) = \frac{N}{2\omega} \int_{-\infty}^{\infty} dt \frac{e^{i\omega t}}{\mathcal{Z}} \sum_{n,m} |\langle n|j|m\rangle|^2 \left( e^{it(E_n - E_m)} - e^{-it(E_n - E_m)} \right)$$
$$= \frac{N}{2\omega \mathcal{Z}} \sum_{n,m} \left[ e^{-\beta E_n} - e^{-\beta E_m} \right] |\langle n|j|m\rangle|^2 \int_{-\infty}^{\infty} dt e^{it(\omega + E_n - E_m)}$$
$$= \frac{N\pi}{\omega \mathcal{Z}} \sum_{n,m} |\langle n|j|m\rangle|^2 \left[ e^{-\beta E_n} - e^{-\beta E_m} \right] \delta(\omega - E_m + E_n).$$
(6.23)

In this case, the concentration of electrons is 1/N, implying that

$$\mu(\omega) = \frac{\pi}{\omega \mathcal{Z}} \sum_{n,m} |\langle n|Nj|m\rangle|^2 \left[ e^{-\beta E_n} - e^{-\beta E_m} \right] \delta(\omega - E_m + E_n)., \tag{6.24}$$

where the matrix element is easily calculated using Eq. (C.34). As we already emphasized, within this approach we should be able to reproduce the displaced Drude peak. However, this method is not able to correctly reproduce  $\mu(\omega)$  for  $\omega \leq \omega_0$ , and it incorrectly gives an Anderson insulator for  $\mu(\omega = 0)$ .

**Remark 41.** From Eq. (6.24), we see that  $\mu(\omega)$  is given as a series of Dirac delta peaks. Therefore, to plot this quantity we will always use a Lorentzian representation of delta functions with some small half-width  $\eta$ . However, we note that broadening  $\eta$  is only used for plotting, whereas all calculations are performed exactly (within this method).

#### 6.4.3 Coherent Potential Approximation

Before we move on to the results, let us first note that the same DMFT procedure we reviewed in Chapter 1 of Part II, can be also applied to the Hamiltonian with disorder in Eq. (6.20), instead of the full Holstein Hamiltonian. This constitutes the so-called coherent potential approximation (CPA). The advantage of CPA is that its application is not restricted to the Holstein model, but can also be applied to much more general systems. However, it does not take into account the vertex corrections. Nevertheless, this technique was widely used for the study of disordered systems [134]. Now, we have a unique opportunity to quantitatively examine the reliability of this method in one particular model, the Holstein model, by comparing its predictions for the optical conductivity with the DMFT, which calculates the bubble term almost exactly.

In practice, the CPA is, in our case, applied as follows: We start with an initial guess<sup>5</sup> for the selfenergy  $\Sigma(\omega)$ , calculate the local Green's function  $G(\omega)$  using<sup>6</sup> Eq. (1.108) from Part II, and obtain  $G_0(\omega)$  from the Dyson equation

$$G_0(\omega)^{-1} = G(\omega)^{-1} + \Sigma(\omega).$$
(6.25)

<sup>&</sup>lt;sup>4</sup>We already set the lattice constant to unity, so we can freely interchange  $V \leftrightarrow N$ .

<sup>&</sup>lt;sup>5</sup>The algorithm is so stable that we can practically use any function as an initial guess.

<sup>&</sup>lt;sup>6</sup>This is the local Green's function for the 1D case.

Then, we find the impurity Green's function  $G_{imp}$ , which is actually just a resolvent  $1/(G_0(\omega)^{-1} - \varepsilon)$  that needs to be averaged over the many different realizations of the random variable  $\varepsilon$ , with a probability distribution that we derived in Eq. (6.19)

$$G_{\rm imp}(\omega) = \left\langle \left( G_0(\omega)^{-1} - \varepsilon \right)^{-1} \right\rangle = \int_{-\infty}^{\infty} d\varepsilon \frac{p_{\varepsilon}(\varepsilon)}{G_0(\omega)^{-1} - \varepsilon} = \frac{1}{\sigma_{\varepsilon}} \sqrt{\frac{\pi}{2}} e^{-\frac{1}{2\sigma_{\varepsilon}^2 G_0(\omega)^2}} \left[ -i + \operatorname{erfi}\left(\frac{1}{\sqrt{2}\sigma_{\varepsilon} G_0(\omega)}\right) \right],$$
(6.26)

where erfi is the imaginary error function. The self-energy in the next iteration is obtained by again using the Dyson equation

$$\Sigma(\omega) = G_0^{-1}(\omega) - G_{\rm imp}^{-1}(\omega), \qquad (6.27)$$

which closes the loop. This is now repeated until the condition for convergence  $G_{imp}(\omega) = G(\omega)$  is reached (up to some predefined accuracy). As a result, we obtain the self-energy that can now be used to calculate the spectral function as

$$A_k(\omega) = -\frac{1}{\pi} \operatorname{Im} \frac{1}{\omega - \Sigma(\omega) - \varepsilon_k},$$
(6.28)

and also the optical conductivity and current-current correlation functions using Eqs. (2.51) and (2.11), respectively.

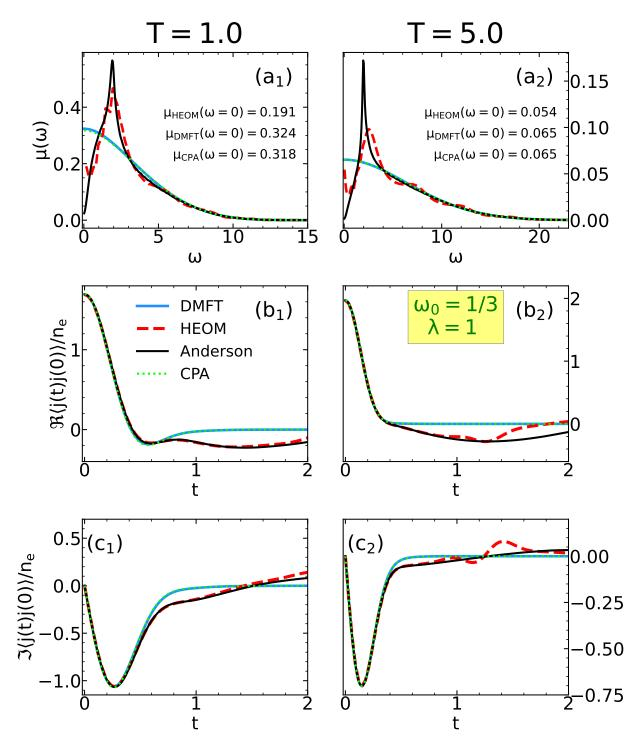
**Remark 42.** The self-energy in the CPA method is, analogous to the DMFT, k-independent.

#### 6.4.4 Numerical Results

The numerical results for optical conductivity and current-current correlation function in the regime  $\omega_0 = 1/3$  are presented in Fig. 6.6, while the numerical parameters for HEOM are displayed in Table 6.3. In panels 6.6(a<sub>1</sub>)–6.6(a<sub>2</sub>) we see that the contribution of vertex corrections is substantial (compare HEOM and DMFT). We also observe that in constrast to Fig. 6.3(a<sub>1</sub>), where  $\mu_{\text{HEOM}}(\omega = 0)$  was significantly larger than  $\mu_{\text{DMFT}}(\omega = 0)$  for low temperature regime, here the roles are reversed.

While the vertex corrections are responsible for the difference between the predictions of the DMFT/CPA and HEOM/Anderson, let us now compare the methods within each of these categories separately. We see a remarkable agreement between DMFT and CPA. Of course, the CPA method by construction cannot capture the vertex corrections, but apart from that, despite being simple, displays the far-reaching capabilities for the calculation of the optical conductivity in the bubble approximation. Although we show the results for only two different temperatures in Fig. 6.6, we actually conducted comparisons in a wide range of electron-phonon couplings and temperatures, and we always found an excellent agreement between DMFT and CPA. We note that one of the known shortcomings of CPA is the fact that it cannot predict an insulating behavior  $\mu_{Anderson}(\omega = 0) = 0$ . However, this is actually better in our case, since we are dealing with dynamic, instead of static, disorder.

A good agreement can also be observed between HEOM and Anderson approach, as the latter is capable of capturing the most prominent feature of the spectrum - the displaced Drude peak. The only significant discrepency between Anderson and HEOM can be observed  $\omega \leq \omega_0$ , where we know that Anderson approach gives incorrect predictions due to the fact that it does not take into account the dynamical motion of molecules. We note that due to Anderson localization we should get  $\mu_{\text{Anderson}}(\omega = 0) = 0$ , but the results in Figs.  $6.6(a_1)-6.6(a_2)$  suggest otherwise. The reason for this apparent contradiction lies in the fact that we used artificial broadening for plotting the Anderson



**Figure 6.6:** Optical conductivities and real-time current-current correlation functions in the regime close to the adiabatic limit  $\omega_0 = 1/3$ ,  $\lambda = 1$ . All quantities are normalized to the concentration of charge carriers. In panels (a) and (b), we use the Lorentzian broadening with half-width  $\eta = 0.05$  for Anderson results.

**Table 6.3:** Number of lattice sites N and the maximum hierarchy depth D that correspond to HEOM results in Figs 6.6.

Parameters	$N_{\rm HEOM}$	$D_{\rm HEOM}$
$\omega_0 = 1/3 \ \lambda = 1 \ T = 1$	7	12
$\omega_0 = 1/3 \ \lambda = 1 \ T = 5$	6	15

results in Figs.  $6.6(a_1)$ –6.6, by replacing the Dirac delta functions in Eq. (6.24) with their Lorentzian representations. This was avoided in the case of the current-current correlation functions, which were calculated using a formula that is obtained by plugging Eq. (6.24) into Eq. (2.20)

$$\frac{1}{n_e}\langle j(t)j\rangle = \frac{1}{\mathcal{Z}}\sum_{m,n} e^{-it(E_m - E_n)} e^{-\beta E_n} |\langle n|Nj|m\rangle|^2.$$
(6.29)

In this expression there are no delta functions, so no broadening was needed. In accordance to the results for  $\mu(\omega)$ , we see that HEOM and Anderson are in agreement for small times; see Figs. 6.6(b<sub>1</sub>)–6.6(b<sub>2</sub>) and Figs. 6.6(c<sub>1</sub>)–6.6(c<sub>2</sub>).

## 6.5 Optical Conductivity in the Regimes where the Phonon Frequency is Large

Since the HEOM data are here largely unavailable, and also since we already gave a thorough analysis of the vertex corrections in other regimes, we just present the results in Fig. 6.7 without further discussion.

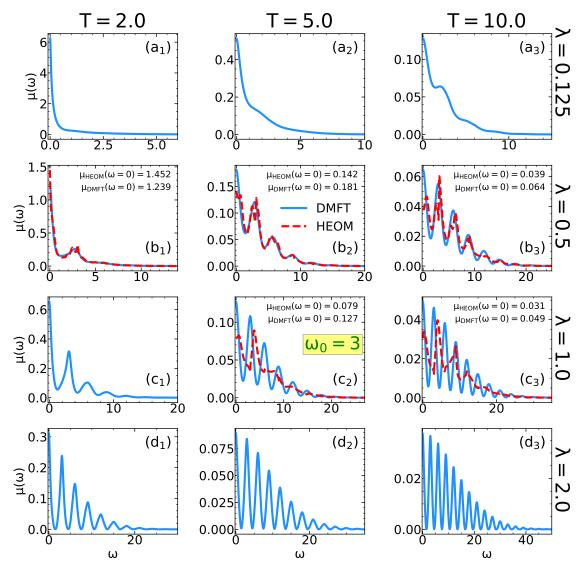


Figure 6.7: Optical conductivities, normalized to the concentration of charge carriers, close to the antiadiabatic limit  $\omega_0 = 3$ .

Parameters	N <sub>HEOM</sub>	$D_{\rm HEOM}$
$\omega_0 = 3 \ \lambda = 0.5 \ T = 2.0$	10	8
$\omega_0 = 3 \ \lambda = 0.5 \ T = 5.0$	7	12
$\omega_0 = 3 \ \lambda = 0.5 \ T = 10.0$	5	19
$\omega_0 = 3 \ \lambda = 1.0 \ T = 5.0$	7	12
$\omega_0 = 3 \ \lambda = 1.0 \ T = 10.0$	5	21

**Table 6.4:** Number of lattice sites N and the maximum hierarchy depth D that correspond to the HEOM results in Fig. 6.7.

## Conclusions

In this thesis, we gave a comprehensive study of single particle and transport properties of the Holstein model, which was introduced in Part I. Part II was devoted solely to the single particle properties, or more specifically to the calculation of quantities such as effective mass, ground state energy, spectral functions, and correlation functions in imaginary time, using different methods. For this purpose, in Chapter 1 we reviewed the dynamical mean field theory and showed how this method can be applied to the Holstein model in a stable and numerically inexpensive way. Since the impurity problem was already solved analytically in Ref. [56], in terms of the continued fraction expansion, the stability of the DMFT algorithm (see Fig. 1.2) rested upon our ability to accurately evaluate the local Green's function on a real frequency axis. As this cannot be done using a straightforward trapezoid integration due to the strong numerical instabilities, we developed a numerical scheme that solves this problem in Sec. 1.8. In addition, we showed that the local Green's function can actually be evaluated analytically in 1D and 2D cases with nearest neighbor hopping. As a result, in these cases, we obtained that a single iteration of the DMFT algorithm in Fig. 1.2 has an analytic solution. Having in mind that a convergence of a DMFT loop in a typical (not too extreme) regime requires only on the order of 10 iterations, it is clear how incredibly numerically cheap this method really is.

The numerical efficiency and stability of the DMFT became important only after we have concluded that this method gives accurate and reliable predictions in the Holstein model, irrespective of the parameter regime. This was established in Chapter 2. To be more precise, we observed a remarkable agreement between the DMFT predictions and the best available results in the literature for the effective mass, the ground state energy, and the spectral functions, which were calculated for weak, intermediate, and strong electron-phonon coupling strength coupling, as well as close to the atomic limit. In addition, we calculated the first nine spectral sum rules exactly, and numerically checked that DMFT satisfied all of them. We also showcased the superiority of the DMFT compared to the (self-consistent) Migdal approximation, which is a commonly used method. Comparisons of the imaginary time correlation functions between various methods were also conducted. However, we saw that it is very hard to draw conclusions from the imaginary axis data, as even a tiny difference in the imaginary axis correlation functions can correspond to substantial differences in spectral functions. All our findings from Chapter 2 can be summarized by saying that DMFT provides approximate, but exceptionally accurate and numerically cheap results for the single-particle properties of the Holstein model.

Our results now establish the DMFT as one of the best benchmarks for the Holstein model, against which other methods can be tested. One such method is the (second-order) CE method, which was examined in Chapter 3. CE is increasingly popular because it can be easily applied to different models and to real materials as well. This is why it is important to examine its range of validity, which we did using the Holstein model as a testing ground. In our comprehensive analysis, we applied the CE method in a broad temperature range for three phonon frequencies  $\omega_0/t_0 = 0.2, 0.5$  and 1, covering a regime from a weak to strong electron-phonon coupling. We mostly focused on the 1D system in the thermodynamic limit, but some of the results are shown also in 2D and 3D. To avoid numerical instabilities and to reach high numerical precision, we derived a number of analytical expressions and we used the Levin's collocation method in calculations of the cumulant, as well as an interpolation scheme for the Fourier transform in corresponding calculations of the spectral functions. The quasiparticle properties, spectral functions, and charge mobility were shown in comparison to the DMFT and SCMA results.

We observed that at weak coupling (roughly corresponding to  $m_0/m^* \gtrsim 0.9$ ) CE, DMFT, and SCMA give very similar spectral functions. Most of the spectral weight for k = 0 is in the quasiparticle peak, while a small satellite is rather well reproduced in all three methods. As the interaction increases, a clear difference in the spectral functions emerges. Nevertheless, the positions of the CE and DMFT quasiparticle and the first satellite peak at low temperatures are in rather good agreement. Furthermore, the overall spectral weight distribution is in a decent agreement even though the satellite peaks are more pronounced in DMFT for stronger electron-phonon coupling. Roughly speaking, there is a decent agreement in 1D up to the interactions corresponding to  $m_0/m^* \sim 0.5$ . Interestingly, the agreement between the CE and DMFT spectral functions persists also for  $k = \pi$ , although CE does not capture a tiny quasiparticle peak. In this case, the DMFT spectral weight almost merges to a single broad peak. We note that the disagreement between the predictions of the CE and the reliable benchmark that was observed in Ref. [116] for  $k = \pi$ , is solely due to considering a lattice of finite N = 6 size [87], while our results demonstrate that those discrepancies are significantly reduced in the thermodynamic limit  $N \to \infty$ . However, the deviation of CE from the exact solution is most obvious for intermediate momenta where the CE solution merges to a single peak, while the satellite structure is seen in DMFT. At high temperatures, the CE gives decent results, much better than the SCMA, and one might suspect that the CE would be exact in the limit  $T \to \infty$ . However, this is not the case as we proved using the spectral sum rules. It turns out that the CE gives the exact spectral moments only up to the order n = 4, while it incorrectly predicts the prefactor in the leading order term (with respect to T, when  $T \to \infty$ ) for n = 5.

For a correct interpretation of the results we obtained in Chapter 3, we always need to keep in mind the potential of our methods for application in other models and real materials. CE and MA are both relatively simple and inexpensive to apply, which is why the comparison between these two methods seems the most fair. We note that although the DMFT appears computationally superior to CE, we note that the numerical efficiency that we achieved with DMFT is restricted to the Holstein model, while the numerical resources for predicting the properties of real materials within the DMFT are vastly increased, and the issue of nonlocal correlations may also emerge. Nevertheless, DMFT is very useful as a reliable benchmark in the Holstein model, as it can be used as a judge to decide which of the other methods performs the best. Having this in mind, our results readily demonstrated that CE is vastly superior to MA. Furthermore, we also obtained that the CE gives slightly better results than the self-consistent MA (i.e., the SCMA), despite the fact that the CE does not require any self-consistent calculations. Of course, for a definitive answer on the range of validity of CE in connection with ab initio calculations, one needs to perform a similar analysis for the Fröhlich model and for other models which can be used for realistic description of the electronic spectra and charge transport in real materials. A useful hint in this direction is provided by Ref. [112] which shows that the CE, around the bottom of the band, gives promising results for the spectral function even in the case when the phonons have a dispersion [135].

In Part III of this thesis, we provided an in-depth study of transport properties in the Holstein model. In particular, we concentrated on the study of optical conductivity, normalized to the concentration of charge carriers  $\mu(\omega)$ , and a DC version of this quantity, i.e., the mobility  $\mu \equiv \mu(\omega = 0)$ . Both of these were calculated using the linear response theory. Within this formalism,  $\mu(\omega)$  is naturally written as a sum of the so-called bubble term, which is completely determined by the single-particle properties, while the remaining contribution is known as the vertex corrections. In practice, the vertex corrections are notoriously hard to calculate, which is why the bubble approximation is usually employed in real materials. This is why it is of paramount importance to understand both the capabilities of different methods to produce accurate results in the bubble approximation, as well as the importance of vertex corrections, which are usually neglected. Our goal was to answer these questions on one particular example - the Holstein model.

Since the single-particle properties were already well studied in Part II, we used them in Chapter 3 of Part III to calculate the mobility using the DMFT, CE, SCMA, and MA. As before, the DMFT was used as a benchmark, which is justified due to its excellent capabilities for accurately predicting the spectral functions, as we already discussed. The agreement between DMFT and CE was quite good. This is the case even for stronger electron-phonon coupling where the CE even indicated non-monotonic behavior of  $\mu(T)$ , with a region of increasing mobility with temperature which is usually assigned to hopping conduction in phenomenological theories. For strong electron-phonon coupling, the CE mobility results were obtained only for  $T \gtrsim t_0$  since a very small numerical noise at frequencies

 $\omega \ll E_p$  affects a precise calculation of mobility at lower temperatures. While it would be ambitious to expect that the CE would continue to produce reliable results even for low-temperature mobility in the strong coupling case, this method nevertheless produced quality results well beyond the regimes where we would expect a perturbative method to be trustworthy. This was not the case for the SCMA and MA, which were clearly worse. However, we note that SCMA provided a significant improvement to the mobility predictions of MA. For high temperatures, we observed that the temperature dependence of mobility results within CE, DMFT, and SCMA assumed a universal form: for weak electron-phonon coupling  $\mu \propto T^{-2}$ , while for somewhat stronger coupling  $\mu \propto T^{-3/2}$ . These high-temperature limits were also obtained analytically from the CE. While one might find it surprising that the CE was able to produce any meaningful results for  $\mu$ , due to its inability to correctly capture the spectral functions for  $k \not\approx 0$  and  $k \not\approx \pi$ , we note that  $k \approx 0$  are actually giving the largest contribution for  $\mu$  in the case of small concentration of charge carriers, which we are considering. To summarize, we argue that the CE will be most useful in calculations of charge mobility, as has already been done in ab initio calculations for SrTiO<sub>3</sub> [98] and naphthalene [99].

This analysis would not be complete without examining the contribution of the vertex corrections for  $\mu(\omega)$ . In Chapter 5, we analytically proved that the vertex corrections are actually vanishing in the weak coupling and atomic limits of the Holstein model. In all other regimes, vertex corrections were examined numerically, by using the DMFT for obtaining the results in the bubble approximation, and comparing them to the predictions of the hierarchical equations of motion (HEOM) method, which calculates  $\mu(\omega)$  in a numerically exact way. The discrepancy between these results determined the significance of the vertex corrections. While our numerical results confirmed that the vertex corrections for small electron-phonon coupling strengths are indeed vanishing, we observed substantial vertex corrections in both the intermediate coupling and near-adiabatic regimes. In addition, we saw these vertex corrections can lead to an increase in mobility (compared to the bubble result) in some regimes, while leading to a decrease in other regimes. While a natural continuation of this line of research would be to repeat this analysis in the Fröhlich model, we note that the Holstein model currently stands as a unique electron-phonon model where such an in-depth study, that we presented, was possible. Another way, which is actually within our reach, to build upon these results is to study the near-adiabatic regime more deeply, where the so-called displaced Drude peak is observed both in HEOM solution and in the Anderson approach. This suggests that the transient localization theory [124] would produce interesting results. We leave this for our future work.

## Part V Appendices

# A

## Numerical Fourier Transform of Green's functions

In this section we will show how to do Fourier transform and inverse Fourier transform of Green functions using the FFT algorithm.

## **A.1** Transform $G(t) \rightarrow G(\omega)$

At first glance, this seems to be pretty straightforward. However, the problem arises because the Riemann approximation

$$G(\omega) = \int_{-\infty}^{\infty} G(t)e^{i\omega t} \approx \Delta t \sum_{n} G(t_n)e^{i\omega t_n},$$
(A.1)

fails for large  $\omega$ . Namely, no matter how small<sup>1</sup>  $\Delta t$  is, for large enough  $\omega$ , the "integrand" will make several oscillations in the interval  $(t_n, t_n + \Delta t)$ . In order to overcome these difficulties, we use some kind of interpolation scheme and integrate analytically. This idea originated from Ref. [123], and we here review the main ideas from that reference.

It is not advisable to use ordinary Lagrange interpolation

$$G(t) = \sum_{i=0}^{N-1} G(t_i) \prod_{j \neq i} \frac{t - t_j}{t_i - t_j},$$
(A.2)

not only because it is highly impractical (since the order of polynomial N is so large), but also because high-degree polynomials have a notorious ability to "wiggle", thus potentially producing serious errors. Instead, we will use a piecewise polynomial which will be obtained by the interpolation using only a few nearest points. In the cubic case, which we will examine, we need four nearest points. Two of those points are located on the left (from the point t we are examining), whereas the other two points are on the right, if the point t is not located in the first  $(t_0, t_1)$  or in the last sub-interval  $(t_{N-2}, t_{N-1})$ . Otherwise, we are forced to take one point on one side and three on the other. This will cause some complication as we will see.

Notice that Lagrange interpolation polynomial in Eq. (A.2) is linear in  $G(t_i)$ . In fact  $G(t_i)$  is multiplied by:

$$\prod_{j \neq i} \frac{t - t_j}{t_i - t_j} = \prod_{j \neq i} \frac{t - t_i + t_i - t_j}{t_i - t_j} = \prod_{j \neq i} \left[ 1 + \frac{t - t_i}{\Delta t} \frac{1}{i - j} \right] = K_i \left( \frac{t - t_i}{\Delta t} \right).$$
(A.3)

<sup>&</sup>lt;sup>1</sup>We always assume that both t-grid and  $\omega$ -grid are equidistant.

Since, our G(t) will be approximated as a piecewise Lagrange polynomials, that means that it can also be cast into form

$$G(t) = \sum_{j=0}^{N-1} G(t_j) K_j \left(\frac{t-t_j}{\Delta t}\right).$$
(A.4)

In this case, the product in Eq. (A.3) does not go over all j, but only over four nearest j. That means that  $K_j$  would be the same for all j if there were no boundary points. To account for the boundary points, we will rewrite  $K_j$  as a term that is independent of j and another, correction term  $C_j$  which will account for these boundary points

$$G(t) = \sum_{j=0}^{N-1} G(t_j) K\left(\frac{t-t_j}{\Delta t}\right) + \sum_j G(t_j) C_j\left(\frac{t-t_j}{\Delta t}\right).$$
(A.5)

The kernel function K can be obtained using (A.3), but technically it is probably easier to obtain it by interpolating a few key values K(0) = 1 and K(n) = 0 for  $n \in \mathbb{Z} \{0\}$  - this condition ensures the consistency condition  $G(t = t_j) = G(t_j)$ . Of course, K(x) is always obtained by interpolating to the nearest four points - two to the left and two to the right. The correction term can be obtained similarly using the condition  $C_j(0) = 1$  and  $C_j(n) = 0$  for  $n \in \mathbb{Z} \{0\}$ . This will differ from K(x) only because the nearest four points on the first and last sub-interval will have to be taken as one on one side and three on the other.

The Kernel function can now be expressed as

$$K(x) = \frac{1}{2}(x-1)(x+1)(x-2)\theta(x)\theta(1-x)$$
  

$$-\frac{1}{2}(x-1)(x+1)(x+2)\theta(-x)\theta(x+1)$$
  

$$-\frac{1}{6}(x-1)(x-2)(x-3)\theta(2-x)\theta(x-1)$$
  

$$+\frac{1}{6}(x+1)(x+2)(x+3)\theta(-1-x)\theta(x+2),$$
(A.6)

while the correction terms are:

$$C_{0}(x) = -\frac{1}{6}(x-1)(x-2)(x-3) - K(x),$$
(A.7a)  

$$C_{1}(x) = \frac{1}{2}(x-1)(x+1)(x-2)\theta(x+1)\theta(1-x) - \frac{1}{6}(x-1)(x-2)(x-3)\theta(x-1)\theta(2-x) - K(x),$$
(A.7b)

$$C_{2}(x) = -\frac{1}{2}(x-1)(x+1)(x+2)\theta(-x)\theta(x+2) + \frac{1}{2}(x-1)(x+1)(x-2)\theta(x)\theta(1-x) - \frac{1}{6}(x-1)(x-2)(x-3)\theta(x-1)\theta(2-x) - K(x), \quad (A.7c)$$

$$C_3(x) = \frac{1}{6}(x+1)(x+2)(x+3)\theta(x+3)\theta(-2-x).$$
 (A.7d)

We can now use this in Eq. (A.5) and integrate analytically

$$G(\omega) = \int_{-\infty}^{\infty} dt G(t) e^{i\omega t}$$
  
=  $\sum_{j=0}^{N-1} G(t_j) \int_{-\infty}^{\infty} dt K\left(\frac{t-t_j}{\Delta t}\right) e^{i\omega t} + \sum_{j=0}^{N-1} G(t_j) \int_{-\infty}^{\infty} dt C_j\left(\frac{t-t_j}{\Delta t}\right) e^{i\omega t}.$  (A.8)

In the first integral we will use the substitution  $x = \frac{t-t_j}{\Delta t}$ , whereas in the second one, we will use  $x = \frac{t-t_{min}}{\Delta t}$ . We obtain

$$G(\omega) = \sum_{j=0}^{N-1} \Delta t e^{i\omega t_j} G(t_j) \tilde{K}(\theta) + \sum_j \Delta t e^{i\omega t_{min}} G(t_{min}) \tilde{C}_j(\theta),$$
(A.9)

where

$$\theta = \omega \Delta t, \tag{A.10a}$$

$$\tilde{K}(\theta) = \int_{-\infty}^{\infty} dx e^{i\theta x} K(x), \qquad (A.10b)$$

$$\tilde{C}_j(\theta) = \int_{-\infty}^{\infty} e^{i\theta x} C_j(x-j).$$
(A.10c)

The second term in Eq. (A.9) has only a few terms. It is thus easy to compute. On the other hand, the first term can be computationally expensive, so we will try to use FFT to compute it. Setting

$$\omega_{min} = 0; \qquad \Delta \omega \Delta t = \frac{2\pi}{N}; \qquad \omega_n = n \Delta \omega; \quad n = 0, 1...\frac{N}{2} - 1, \tag{A.11}$$

and using the same conventions for the FFT as python

$$\hat{f}_k = \sum_{j=0}^{N-1} f_j e^{-ijk\frac{2\pi}{N}} \equiv \text{FFT}[f_j]_k,$$
 (A.12a)

$$f_k = \frac{1}{N} \sum_{j=0}^{N-1} \hat{f}_j e^{ijk\frac{2\pi}{N}} \equiv \text{IFFT} \left[ \hat{f}_j \right]_k, \qquad (A.12b)$$

where *i* is the imaginary unit and the number of data points is of the form  $N = 2^l$ ,  $l \in \mathbb{N}$ , we see that the first term in Eq. (A.9) becomes

$$\tilde{K}(\theta) \sum_{j=0}^{N-1} G(t_j) e^{i\omega t_j} = \tilde{K}(\theta) N \cdot \text{IFFT} \left[ G(t_j) \right]_n.$$
(A.13)

Let us note that the second term in Eq. (A.9) can be made a little bit simpler if we notice that  $\tilde{C}_{N-1-j}$ and  $\tilde{C}_j$  can be related using the symmetry condition  $C_{N-1-j}(x) = C_j(-x)$ . Thus

$$\tilde{C}_{N-1-j}(\theta) = \int_{-\infty}^{\infty} dx e^{i\theta x} C_{N-1-j}(x-N+1+j) = \int_{-\infty}^{\infty} dx e^{i\theta x} C_j(N-1-j-x)$$
$$= \int_{-\infty}^{\infty} dy e^{i\theta(N-1-y)} C_j(y-j) = e^{i\theta(N-1)} \tilde{C}_j(\theta)^*$$
$$= e^{i\omega(t_{max}-t_{min})} \tilde{C}_j(\theta)^*.$$
(A.14)

Combining everything obtained so far we get

$$G(\omega_n) = \Delta t e^{i\omega_n t_{min}} \left[ N \tilde{K}(\theta) \cdot \text{IFFT} \left[ G(t_j) \right]_n \right]$$
  
+  $\Delta t e^{i\omega_n t_{min}} \left[ \tilde{C}_0(\theta) G(t_{min}) + \tilde{C}_1(\theta) G(t_{min} + \Delta t) + ... \right]$   
+  $\Delta t e^{i\omega_n t_{max}} \left[ \tilde{C}_0(\theta)^* G(t_{max}) + \tilde{C}_1(\theta)^* G(t_{max} - \Delta t) + ... \right].$  (A.15)

The third and fourth lines have only a few terms. In our cubic case, each of them has only four terms. We note that the negative frequencies  $\omega < 0$  are obtained using a similar procedure as the one we presented after we use the substitution  $t \rightarrow -t$  in Eq. (A.1).

The only thing that remains is to calculate  $\tilde{K}(\theta)$  and  $\tilde{C}_j(\theta)$ . This can be obtained straightforwardly using (A.10), (A.6) and (A.7). We get

$$\tilde{K}(\theta) = \frac{6+\theta^2}{3\theta^4} \left[3 - 4\cos\theta + \cos 2\theta\right],\tag{A.16a}$$

$$\tilde{C}_1(\theta) = \frac{-42 + 5\theta^2 + (6 + \theta^2)(8\cos\theta - \cos 2\theta)}{6\theta^4} + i\frac{-12\theta + 6\theta^3 + (6 + \theta^2)\sin 2\theta}{6\theta^4}, \quad (A.16b)$$

$$\tilde{C}_{2}(\theta) = \frac{-4(3-\theta^{2}) + 2(6+\theta^{2})\cos\theta}{3\theta^{4}} + i\frac{-12\theta + 2(6+\theta^{2})\sin\theta}{3\theta^{4}},$$
(A.16c)

$$\tilde{C}_{3}(\theta) = \frac{2(3-\theta^{2}) - (6+\theta^{2})\cos\theta}{6\theta^{4}} + i\frac{6\theta - (6+\theta^{2})\sin\theta}{6\theta^{4}}.$$
(A.16d)

In our cubic case, all the other correction terms are zero.

## **A.2** Transform $G(\omega) \rightarrow G(t)$

To perform the inverse Fourier transform by definition, we need to evaluate

$$G(t) = \int_{-\infty}^{\infty} \frac{d\omega}{2\pi} G(\omega) e^{-i\omega t}.$$
(A.17)

It seems logical that we can evaluate this integral using a procedure analogous to the one we presented in the preceding section. However, now there is an additional problem, since  $G(\omega)$  has a has a highfrequency tail of the form  $\sim \frac{1}{\omega}$ , as can be seen using the fact that the Green's function is retarded G(t < 0) = 0

$$\begin{aligned} G(\omega) &= \int_0^\infty dt G(t) e^{i\omega t} \\ &= G(t) \frac{e^{i\omega t}}{i\omega} \Big|_0^\infty - \int_0^\infty dt \ G'(t) \frac{e^{i\omega t}}{i\omega} \\ &= -\frac{G(0)}{i\omega} - \left[ -G'(t) \frac{e^{i\omega t}}{\omega^2} \Big|_0^\infty + \int_0^\infty dt \ G''(t) \frac{e^{i\omega t}}{\omega^2} \right] \\ &= \frac{iG(0)}{\omega} - \frac{G'(0)}{\omega^2} - \frac{1}{\omega^2} \int_0^\infty dt \ G''(t) e^{i\omega t}, \end{aligned}$$
(A.18)

and employing the Riemann-Lebesgue lemma to show that the last term goes to zero faster than  $\frac{1}{\omega^2}$ , meaning

$$G(\omega) \sim \frac{iG(0)}{\omega} - \frac{G'(0)}{\omega^2} \quad \text{as} \quad \omega \to \pm \infty.$$
 (A.19)

As a consequence of this high-frequency tail,  $G(\omega)$  falls off very slowly to zero for  $\omega \to \infty$ , forcing us to use an extremely large domain in  $\omega$  in order to get somewhat decent results. We would like to avoid this since  $G(\omega)$  is most often calculated using some numerical algorithm, which means that obtaining  $G(\omega)$  in a large  $\omega$  domain would require a significant amount of computational time.

One of the ways to deal with this issue is to rewrite the Green's function as

$$G(\omega) = \underbrace{\left[G(\omega) - T(\omega)\right]}_{\equiv G^{\text{n.t.}}(\omega)} + T(\omega), \tag{A.20}$$

where  $T(\omega)$  denotes the high-frequency tail of  $G(\omega)$ . Now, we can perform the inverse Fourier transform on  $G^{n.t.}(\omega)$  using a procedure, completely analogous to the one we presented in the previous section, since this quantity now has no high-frequency tail. Since this was already explained in detail in Sec. A.1, we focus on performing an inverse Fourier transform on  $T(\omega)$ . This can be done analytically. Here, we review how this is done within the TRIQS software library [136].

From Eq. (A.19), we see that  $T(\omega)$  is of the form

$$T(\omega) = \frac{t_1}{\omega} + \frac{t_2}{\omega^2},\tag{A.21}$$

where  $t_1$  and  $t_2$  need to be determined, as G(0) and G'(0) are not initially known. This can be easily done using fitting, or using the spectral sum rules.

Before we proceed, let us note that we unwillingly introduced the singularity at  $\omega = 0$ . This can pose some serious problems for numerical considerations of  $G^{n.t.}(\omega)$ , so we will have to modify our tail function before going further. We want to modify  $T(\omega)$  in such a way that we get the same asymptotic behavior (up to a square order in  $\frac{1}{\omega}$ ) and we also do not want to create any additional singularities. This can be done by adding a conveniently chosen infinite series of the form  $\frac{1}{\omega^{3+n}}$  to the Eq. (A.21). There are many ways to do this, and we present only one of them

$$T(\omega) = t_1 \left[ \frac{1}{\omega} - \frac{1}{\omega^3} + \frac{1}{\omega^5} + \dots \right] + t_2 \left[ \frac{1}{\omega^2} - \frac{1}{\omega^4} + \frac{1}{\omega^6} + \dots \right]$$
  
=  $\frac{t_1 \omega}{1 + \omega^2} + \frac{t_2}{1 + \omega^2}$   
=  $\frac{\frac{1}{2}(t_1 + it_2)}{\omega + i} + \frac{\frac{1}{2}(t_1 - it_2)}{\omega - i}$  (A.22)

This way we removed all singularities from the real axis  $T(0) = t_2$ . One additional problem (that is not completely obvious) can arise if this tail function has a large peak near  $\omega \approx 0$ , and if our  $\omega$  grid is not dense enough. We can fix this without introducing a finer grid by modifying our tail function again. We will introduce the parameter a, that will be conveniently chosen, which will smear off our peak

$$T(\omega) = \frac{t_1}{a} \left[ \frac{a}{\omega} - \frac{a^3}{\omega^3} + \frac{a^5}{\omega^5} + \dots \right] + \frac{t_2}{a^2} \left[ \frac{a^2}{\omega^2} - \frac{a^4}{\omega^4} + \frac{a^6}{\omega^6} + \dots \right]$$
  
=  $\frac{t_1 \omega}{a^2 + \omega^2} + \frac{t_2}{a^2 + \omega^2}$   
=  $\frac{\frac{1}{2}(t_1 + i\frac{t_2}{a})}{\omega + ia} + \frac{\frac{1}{2}(t_1 - i\frac{t_2}{a})}{\omega - ia}.$  (A.23)

Now, our peak will be smaller  $T(0) = \frac{t_2}{a^2}$ . It turns out that good results can be obtained by setting

$$a = c \cdot \sqrt{N} \Delta \omega, \tag{A.24}$$

where N is the number of data points used, and c > 1 is arbitrary number such that  $c \ll \sqrt{N}$ . It is recommended to make c as large as possible, but c = 1 will be just fine in most situations.

Since we finally found our tail function in Eq.(A.23), we can now transform it to the time domain analytically. This is easily done using the:

$$\int_{-\infty}^{\infty} \frac{d\omega}{2\pi} \frac{e^{-i\omega t}}{\omega + ia} = -ie^{-at}\theta(t), \qquad (A.25a)$$

$$\int_{-\infty}^{\infty} \frac{d\omega}{2\pi} \frac{e^{-i\omega t}}{\omega - ia} = ie^{at}\theta(-t).$$
(A.25b)

Both of these relations can be trivially proven using Cauchy's residue formula. Now, the time-domain tail function takes the form:

$$T(t) = \frac{1}{2}(t_1 + i\frac{t_2}{a})(-i)e^{-at}\theta(t) + \frac{1}{2}(t_1 - i\frac{t_2}{a})ie^{at}\theta(-t).$$
(A.26)

Now, we have everything we need to perform both the Fourier and inverse Fourier transforms in a numerically efficient and accurate way.

# B

# Numerical Integration Scheme for the Calculation of Highly-Oscillating Functions in the CE Method

The purpose of this appendix is to show a numerical procedure for the calculation of the cumulant function  $C_{\mathbf{k}}(t)$  in the Holstein model. To achieve this, we start from Eq. (3.43) of Part II. This expression can be separated into two terms

$$C_{\mathbf{k}}(t) = -g^{2}t \int_{0}^{t} dx \; iD(x)e^{ix\varepsilon_{\mathbf{k}}}J_{0}(2t_{0}x)^{d} + g^{2} \int_{0}^{t} dx \; x \; iD(x)e^{ix\varepsilon_{\mathbf{k}}}J_{0}(2t_{0}x)^{d}.$$
(B.1)

In practice, the cumulant function is stored on a computer as an array  $[C_k(t_0), C_k(t_1) \dots C_k(t_G)]$ , which represent the values of  $C_k(t)$  for times  $[t_0 = 0, t_1 \dots t_G]$  (this array of times will be referred to as the *t*-grid). Therefore, to avoid integrating over the same interval multiple times, it is much better to divide both of the integrals  $\int_0^t$  in Eq. (B.1) into a sum of integrals of the form  $\int_{t_{i-1}}^{t_i}$ , where  $t_i$  are times from the previously defined *t*-grid

$$C_{\mathbf{k}}(t) = -g^{2}t \sum_{i=0}^{G-1} \int_{t_{i}}^{t_{i+1}} dx \; iD(x)e^{ix\varepsilon_{\mathbf{k}}} J_{0}(2t_{0}x)^{d} + g^{2} \sum_{i=0}^{G-1} \int_{t_{i}}^{t_{i+1}} dx \; x \; iD(x)e^{ix\varepsilon_{\mathbf{k}}} J_{0}(2t_{0}x)^{d}.$$
(B.2)

The numerical procedure for the integration of each of these intervals is the same<sup>1</sup>, so we focus on just one of them, say,  $t \in (t_{i-1}, t_i)$ . From now on, to shorten the notation, we denote  $a \equiv t_i$  and  $b \equiv t_{i+1}$ . Therefore, all the integrals in Eq. (B.2) can be written in the following form

$$I = \int_{a}^{b} dx \, g(x) e^{ir_{1}x} J_{0}(r_{2}x)^{d}, \tag{B.3}$$

where g(x) is either a linear or a constant function, while<sup>2</sup>  $r_1 = \varepsilon_k \pm \omega_0$ , and  $r_2 = 2t_0$ . Now, our task is reduced, and we just need to find a numerical scheme for the calculation of the integral in Eq. (B.2). Luckily, this has already been studied by Levin for arbitrary  $r_1$  and  $r_2$  and slowly varying g(x) [119]. In the rest of this appendix, we review this method in the 1D (d = 1), 2D (d = 2), and 3D (d = 3) cases.

## **B.1** Overview of the Main Ideas

The main idea is to rewrite the subintegral function in Eq. (B.3) as a scalar product of two columns  $|\tilde{g}(x)\rangle$  and  $|\tilde{J}(x)\rangle$ , whose elements are functions

$$I = \int_{a}^{b} dx \langle \tilde{g}(x) | \tilde{J}(x) \rangle.$$
(B.4)

<sup>&</sup>lt;sup>1</sup>Actually, there is one exception; see Remark 43.

<sup>&</sup>lt;sup>2</sup>The phonon propagator is defined below Eq. (3.43) of Part II, and is given by  $iD(t) = (n_{\rm ph} + 1)e^{-i\omega_0 t} + n_{\rm ph}e^{i\omega_0 t}$ .

Column  $|\tilde{g}(x)\rangle$  should consist exclusively of slowly-varying functions, while all the highly-oscillating functions should be contained in  $|\tilde{J}(x)\rangle$ , with the property that

$$\frac{d|J(x)\rangle}{dx} = \hat{A}(x)|\tilde{J}(x)\rangle, \tag{B.5}$$

where  $\hat{A}(x)$  is some matrix of slowly-varying functions. If we can accomplish that, then the integral from Eq. (B.4) can be written as

$$I = \int_{a}^{b} dx \frac{d}{dx} \langle \tilde{f}(x) | \tilde{J}(x) \rangle = \langle \tilde{f}(b) | \tilde{J}(b) \rangle - \langle \tilde{f}(a) | \tilde{J}(a) \rangle,$$
(B.6)

where we introduced a new quantity  $|\tilde{f}(x)\rangle$ , which satisfies

$$\left(\frac{d}{dx} + \hat{A}^{\dagger}(x)\right) |\tilde{f}(x)\rangle = |\tilde{g}(x)\rangle.$$
(B.7)

Since both  $\hat{A}^{\dagger}(x)$  and  $|\tilde{g}(x)\rangle$  are slowly-varying, there also exits a slowly-varying particular solution of Eq. (B.7). Therefore, this differential equation can then, following Levin [119], be approximately solved by formally expanding

$$|\tilde{f}(x)\rangle = \sum_{k=1}^{M} u_k(x) [c_k \ d_k \ \dots]^T,$$
(B.8)

into a basis set of polynomials  $u_k(x) = (x - \frac{a+b}{2})^{k-1}$  and determining the unknown polynomial coefficients  $c_k, d_k \dots$  by imposing that Eq. (B.7) is exactly satisfied at M uniformly distributed collocation points  $x_j = a + \frac{(j-1)(b-a)}{M-1}, j = 1 \dots M$ . The initial problem is thus reduced to a simple linear algebra problem, which is always easy to solve.

## **B.2** 1D Case

In the 1D case (d = 1), columns  $|\tilde{g}(x)\rangle$  and  $|\tilde{J}(x)\rangle$  assume the following form

$$|\tilde{g}(x)\rangle = [g(x)\ 0]^T,\tag{B.9a}$$

$$|\tilde{J}(x)\rangle = e^{ir_1x} [J_0(r_2x) \ J_1(r_2x)]^T,$$
 (B.9b)

where  $J_0(x)$  and  $J_1(x)$  are the Bessel functions of the first kind, of zeroth and first order. The matrix  $\hat{A}(x)$ , such that Eq. (B.5) holds, is given by

$$\hat{A}(x) = \begin{bmatrix} ir_1 & -r_2 \\ r_2 & ir_1 - \frac{1}{x} \end{bmatrix}.$$
(B.10)

The unknown coefficients  $c_k$  and  $d_k$ , which determine the column function

$$|\tilde{f}(x)\rangle = \sum_{k=1}^{M} u_k(x) [c_k \ d_k]^T,$$
 (B.11)

are obtained from the following set of 2M linear equations

$$\begin{bmatrix} \mathcal{C} & \mathcal{C}^{d} \\ \mathcal{D}^{c} & \mathcal{D} \end{bmatrix} \begin{bmatrix} c_{1} \\ \vdots \\ c_{M} \\ d_{1} \\ \vdots \\ d_{M} \end{bmatrix} = \begin{bmatrix} g(x_{1}) \\ \vdots \\ g(x_{M}) \\ 0 \\ \vdots \\ 0 \end{bmatrix}.$$
 (B.12)

<sup>&</sup>lt;sup>3</sup>This is known as the M-point collocation approximation.

Here,  $\mathcal{C}, \mathcal{C}^d, \mathcal{D}^c, \mathcal{D}$  are  $M \times M$  matrices that read as

$$\mathcal{C}_{ij} = u'_j(x_i) - ir_1 u_j(x_i) \tag{B.13a}$$

$$\mathcal{C}_{ij}^d = r_2 u_j(x_i) \tag{B.13b}$$

$$\mathcal{D}_{ij} = u'_j(x_i) - \left(ir_1 + \frac{1}{x_i}\right)u_j(x_i) \tag{B.13c}$$

$$\mathcal{D}_{ij}^c = -r_2 u_j(x_i). \tag{B.13d}$$

The solution of Eq. (B.3) for d = 1 is now obtained by solving Eq. (B.12) for coefficients  $c_1, \ldots, c_M$ ,  $d_1, \ldots, d_M$ , and then plugging Eqs. (B.12) and (B.9b) into Eq. (B.6).

# B.3 2D Case

In the 2D case, the relevant quantities are given by

$$|\tilde{g}(x)\rangle = [g(x) \ 0 \ 0]^T, \tag{B.14a}$$

$$|\tilde{J}(x)\rangle = e^{ir_1x} [J_0(r_2x)^2 \ J_0(r_2x)J_1(r_2x) \ J_1(r_2x)^2]^T,$$
(B.14b)

$$\hat{A}(x) = \begin{bmatrix} ir_1 & -2r_2 & 0\\ r_2 & ir_1 - \frac{1}{x} & -r_2\\ 0 & 2r_2 & ir_1 - \frac{2}{x} \end{bmatrix}.$$
(B.14c)

The column

$$|\tilde{f}(x)\rangle = \sum_{k=1}^{M} u_k(x) [c_k \ d_k \ e_k]^T$$
(B.15)

is determined by  $c_k$ ,  $d_k$  and  $e_k$ , which are obtained as a solution of the following system of 3M linear equations

$$\begin{bmatrix} \mathcal{C} & \mathcal{C}^{d} & \mathcal{C}^{e} \\ \mathcal{D}^{c} & \mathcal{D} & \mathcal{D}^{e} \\ \mathcal{E}^{c} & \mathcal{E}^{d} & \mathcal{E} \end{bmatrix} \begin{bmatrix} c_{1} \\ \vdots \\ c_{M} \\ d_{1} \\ \vdots \\ e_{1} \\ \vdots \end{bmatrix} = \begin{bmatrix} g(x_{1}) \\ \vdots \\ g(x_{M}) \\ 0 \\ \vdots \\ 0 \\ \vdots \end{bmatrix}.$$
(B.16)

Here,  $C, C^d \dots E$  are  $M \times M$  matrices. Elements of  $C_{ij}$  and  $C_{ij}^d$  are the same as in Eq. (B.13), while  $C_{ij}^e = \mathcal{E}_{ij}^c = 0$ . All the other elements are given by:

$$\mathcal{D}_{ij}^c = -2r_2 u_j(x_i) \tag{B.17a}$$

$$\mathcal{D}_{ij}^e = 2r_2 u_j(x_i) \tag{B.17b}$$

$$\mathcal{D}_{ij} = u'_j(x_i) - \left(ir_1 + \frac{1}{x_i}\right)u_j(x_i) \tag{B.17c}$$

$$\mathcal{E}_{ij} = u'_j(x_i) - \left(ir_1 + \frac{2}{x_i}\right)u_j(x_i) \tag{B.17d}$$

$$\mathcal{E}_{ij}^d = -r_2 u_j(x_i) \tag{B.17e}$$

Therefore, the solution of Eq. (B.3) for d = 2 is found by first solving Eq. (B.16) for  $c_1, \ldots c_M$ ,  $d_1, \ldots, d_M, e_1, \ldots, e_M$ , using this to calculate  $|\tilde{f}(x)\rangle$  in Eq. (B.15), and along with Eq. (B.14b), plugging this into Eq. (B.6).

#### B.4 3D Case

The procedure that was presented so far is actually quite easily generalized to the 3D case as well. Here, the quantities of interest are easily derived and read as

$$|\tilde{g}(x)\rangle = [g(x) \ 0 \ 0 \ 0]^T,$$
 (B.18a)

$$|\tilde{J}(x)\rangle = e^{ir_1x} [J_0(r_2x)^3 \ J_0(r_2x)^2 J_1(r_2x) \ J_0(r_2x) J_1(r_2x)^2 \ J_1(r_2x)^3]^T,$$
(B.18b)  
$$\begin{bmatrix} ir_1 & -3r_2 & 0 & 0 \end{bmatrix}$$

$$\hat{A}(x) = \begin{bmatrix} ir_1 & 5r_2 & 0 & 0\\ r_2 & ir_1 - \frac{1}{x} & -2r_2 & 0\\ 0 & 2r_2 & ir_1 - \frac{2}{x} & -r_2\\ 0 & 0 & 3r_2 & ir_1 - \frac{3}{x} \end{bmatrix},$$
(B.18c)

$$|\tilde{f}(x)\rangle = \sum_{k=1}^{M} u_k(x) [c_k \ d_k \ e_k \ f_k]^T,$$
 (B.18d)

where the coefficients  $c_k$ ,  $d_k$ ,  $e_k$  and  $f_k$  satisfy

$$\begin{bmatrix} \mathcal{C} & \mathcal{C}^{d} & \mathcal{C}^{e} & \mathcal{C}^{f} \\ \mathcal{D}^{c} & \mathcal{D} & \mathcal{D}^{e} & \mathcal{D}^{f} \\ \mathcal{E}^{c} & \mathcal{E}^{d} & \mathcal{E} & \mathcal{E}^{f} \\ \mathcal{F}^{c} & \mathcal{F}^{d} & \mathcal{F}^{e} & \mathcal{F} \end{bmatrix} \begin{bmatrix} c_{1} \\ \vdots \\ c_{M} \\ d_{1} \\ \vdots \\ e_{1} \\ \vdots \\ f_{1} \\ \vdots \end{bmatrix} = \begin{bmatrix} g(x_{1}) \\ \vdots \\ g(x_{M}) \\ 0 \\ \vdots \\ 0 \\ \vdots \\ 0 \\ \vdots \end{bmatrix} .$$
(B.19)

Here  $C_{ij}$ ,  $C_{ij}^d$ ,  $C_{ij}^e$ ,  $D_{ij}$ ,  $D_{ij}^e$ ,  $\mathcal{E}_{ij}^c$  and  $\mathcal{E}_{ij}$  are the same as in Eqs. (B.13) and (B.17), while  $C_{ij}^f = \mathcal{F}_{ij}^c = \mathcal{D}_{ij}^f = \mathcal{F}_{ij}^d = 0$ . All other elements are given by:

$$\mathcal{E}_{ij}^d = -2r_2 u_j(x_i),\tag{B.20a}$$

$$\mathcal{E}_{ij}^f = 3r_2 u_j(x_i),\tag{B.20b}$$

$$\mathcal{D}_{ij}^c = -3r_2 u_j(x_i),\tag{B.20c}$$

$$\mathcal{F}_{ij}^e = -r_2 u_j(x_i), \tag{B.20d}$$

$$\mathcal{F}_{ij} = u'_j(x_i) - \left(ir_1 + \frac{3}{x_i}\right)u_j(x_i). \tag{B.20e}$$

Therefore, in a complete analogy to 1D and 2D, the solution of Eq. (B.3) for d = 3 is calculated using Eq. (B.6), where  $|\tilde{J}(x)\rangle$  and  $|\tilde{f}(x)\rangle$  are given by Eqs. (B.18b) and (B.18d), respectively. Thus, our numerical scheme has been completely specified.

**Remark 43.** We note that Eqs. (B.13), (B.17) and (B.20) explicitly demonstrate that our numerical scheme is singular at x = 0. This does not pose any problems, as the subintegral function in our initial expression (B.3) is not highly-oscillatory around x = 0. Therefore, the trapezoid scheme can be applied there.

# **Current Operator in Quantum Mechanics**

# C.1 Introduction

This text is devoted to the derivation of the current density operator in two different, but relevant cases:

- In the continuum case this is a standard derivation that can be found in many texts; for example see Ref. [128]. The standard idea is to modify the kinetic term of the Hamiltonian, using the minimal substitution p → p e<sub>0</sub>A. Then, the current density is derived straightforwardly from its most general definition j(r) = -<sup>δH</sup>/<sub>δA(r)</sub>, which is motivated in Sec. C.2.
- In the case of a lattice, with a tight-binding Hamiltonian that includes only the nearest-neighbor hopping while the total current can easily be derived [1], the derivation of the Fourier components of the current is more involved. Analogous to the minimal substitution in the continuum

case, here we use the Pierels substitution  $t_{ij} \rightarrow t_{ij} e^{-i \int_{\mathbf{R}_i}^{\mathbf{R}_j} d\mathbf{r} \mathbf{A}(\mathbf{r},t)}$  to include the vector potential  $\mathbf{A}(\mathbf{r})$  in the Hamiltonian. Before the application of the definition  $\mathbf{j}(\mathbf{r}) = -\frac{\delta H}{\delta \mathbf{A}(\mathbf{r})}$ , it is standard to restrict the derivation to the case when the field  $\mathbf{A}(\mathbf{r})$  slowly varies on the atomic scale, such that  $\int_{\mathbf{R}_i}^{\mathbf{R}_j} d\mathbf{r} \mathbf{A}(\mathbf{r},t)$  can be approximated as a linear combination  $\mathbf{A}(\mathbf{R}_i,t)$  and  $\mathbf{A}(\mathbf{R}_j,t)$ . For example, in the 1D case we can approximate:

1.

$$\int_{R_i}^{R_j} dx A(x,t) \approx \frac{R_j - R_i}{2} \left( A(R_i, t) + A(R_j, t) \right).$$
(C.1)

In this approach, which has for example been used Ref. [126], the left-hand side of Eq. C.1 has been approximated as a single trapezoid.

2.

$$\int_{R_i}^{R_j} dx A(x,t) \approx (R_j - R_i) A(R_j,t).$$
(C.2)

Here,  $\int_{R_i}^{R_j} dx A(x,t)$  has been approximated as a single rectangle, where the height of that rectangle is taken to be  $A(R_j,t)$ . Similarly, we can also take the height of the rectangle to be  $A(R_i,t)$ 

$$\int_{R_i}^{R_j} dx A(x,t) \approx (R_j - R_i) A(R_i,t).$$
(C.3)

As we will see, neither Eq. (C.2), nor Eq. (C.3) leads to the Hermitian Hamiltonian. This problem can be solved by combining approximations in Eqs. (C.2) and (C.3) in the following way: approximation (C.2) is used for the hopping from site j to site i, whereas approximation (C.3) is used for its Hermitian conjugate term. This approach has been used by Refs. [125, 137].

Equations (C.1) and (C.2) lead to two different expressions for the current operator. It turns out that Eq. (C.1) will lead to a real current vertex, while Eq. (C.2) will lead to a complex current vertex. Both of these have certain advantages and disadvantages, as we will discuss later in detail.

# C.2 Some General Remarks on the Definition of the Current Density Operator

Here, we discuss some model-independent ways in which the current operator is defined. Typically, the current operator **j** is calculated either by finding such **j** that the continuity equation is satisfied

$$\partial_{\mu}j^{\mu}(\mathbf{r},t) = 0 \iff \frac{\partial\rho}{\partial t} = -\text{div } \mathbf{j}(\mathbf{r},t),$$
 (C.4)

or directly by using

$$\mathbf{j}(\mathbf{r}) = -\frac{\delta H}{\delta \mathbf{A}(\mathbf{r}, t)}$$
(C.5)

where H is the Hamiltonian of the theory, in which the vector potential has been introduced. Since the continuity Equation (C.4) has been throughly stuidied in any textbook on electromagnetism/electrodynamics, we will here give the motivation only for Eq. (C.5).

For this, we first recall from classical mechanics that the Lagrangian of the system of particles in eletromagnetic field is given by:

$$L = \sum_{i} \left[ \frac{1}{2} m_i v_i^2 + q_i \mathbf{v}_i \cdot \mathbf{A}(\mathbf{r}_i) - q_i \varphi(\mathbf{r}_i) \right] - V(\mathbf{r}_1, \mathbf{r}_2 \dots)$$
(C.6)

Then, we switch to the Hamiltonian description of the system

$$\mathbf{p}_i \equiv \frac{\partial L}{\partial \mathbf{v}_i} = m_i \mathbf{v}_i + q_i \mathbf{A}(\mathbf{r}_i) \tag{C.7a}$$

$$H = \sum_{i} \mathbf{p}_{i} \cdot \mathbf{v}_{i} - L \tag{C.7b}$$

$$=\sum_{i}\left[\mathbf{v}_{i}\cdot(\mathbf{p}_{i}-q_{i}\mathbf{A}(\mathbf{r}_{i}))-\frac{1}{2}m_{i}v_{i}^{2}-q_{i}\varphi(\mathbf{r}_{i})\right]-V(\mathbf{r}_{1},\mathbf{r}_{2}\dots)$$
(C.7c)

$$=\sum_{i}\left[\frac{1}{2m_{i}}(\mathbf{p}_{i}-q_{i}\mathbf{A}(\mathbf{r}_{i}))^{2}-q_{i}\varphi(\mathbf{r}_{i})\right]-V(\mathbf{r}_{1},\mathbf{r}_{2}\dots).$$
(C.7d)

We note that the last line could be obtained directly by using the minimal coupling description  $\mathbf{p}_i \rightarrow \mathbf{p}_i - q_i \mathbf{A}(\mathbf{r}_i)$  in the Hamiltonian formalism.

Now the current will pop out by inspecting the variation of the Hamiltonian  $\delta H$ , as a response to the variation of the vector potential  $\delta \mathbf{A}$ 

$$\delta H = H(\mathbf{A} + \delta \mathbf{A}) - H(\mathbf{A}) = -\sum_{i} \frac{q_i \delta \mathbf{A}(\mathbf{r}_i)}{m_i} (\mathbf{p}_i - q_i \mathbf{A}(\mathbf{r}_i))$$
(C.8)

$$= -\sum_{i} q_{i} \mathbf{v}_{i} \delta \mathbf{A}(\mathbf{r}_{i}) = -\int d\mathbf{r} \underbrace{\sum_{i} q_{i} \mathbf{v}_{i} \delta(\mathbf{r} - \mathbf{r}_{i})}_{\equiv \mathbf{j}(\mathbf{r})} \delta \mathbf{A}(\mathbf{r})$$
(C.9)

$$= -\int d\mathbf{r} \,\mathbf{j}(\mathbf{r})\delta\mathbf{A}(\mathbf{r}) \tag{C.10}$$

The last line directly implies Eq. (C.5), which completes our motivation.  $\Box$ 

# C.3 Current Density Operator in the Case of a Continuum

We restrict ourselves to the case of the spinless systems, which are relevant for our study, while the generalization to the case with spin is straightforward. In our case, the corresponding Hamiltonian reads as

$$H = \int d\mathbf{r} \ \psi^{\dagger}(\mathbf{r}) \frac{[\mathbf{p} - e_0 \mathbf{A}(\mathbf{r})]^2}{2m_0} \psi(\mathbf{r}) + \dots$$
(C.11)

$$= \frac{1}{2m_0} \int d\mathbf{r} \ \psi^{\dagger}(\mathbf{r}) \left[ ie_0 \nabla \mathbf{A} + ie_0 \mathbf{A} \nabla + e_0^2 \mathbf{A}^2 \right] \psi(\mathbf{r}) + \dots, \qquad (C.12)$$

where the dots ... denote the terms with no A dependence. As we want to use Eq. (C.5), we need to transform the term with  $\nabla A$ , by using the integration by parts

$$\frac{1}{2m_0} \int d\mathbf{r} \ \psi^{\dagger}(\mathbf{r}) i e_0 \nabla \mathbf{A}(\mathbf{r}) \psi(\mathbf{r}) = -\frac{i e_0}{2m_0} \int d\mathbf{r} \ \mathbf{A}(\mathbf{r}) \left( \nabla \psi^{\dagger}(\mathbf{r}) \right) \psi(\mathbf{r}), \tag{C.13}$$

where the surface term has been neglected. Hence

$$H = \frac{e_0}{2m_0} \int d\mathbf{r} \left[ -\left(\nabla \psi^{\dagger}(\mathbf{r})\right) i \mathbf{A}(\mathbf{r}) \psi(\mathbf{r}) + \psi^{\dagger}(\mathbf{r}) i \mathbf{A}(\mathbf{r}) \nabla \psi(\mathbf{r}) + e_0 \mathbf{A}(\mathbf{r})^2 \psi^{\dagger}(\mathbf{r}) \psi(\mathbf{r}) \right] + \dots$$
(C.14)

Using Eq. (C.5), we directly obtain the current density operator:

$$\begin{aligned} j(\mathbf{r}) &= j^{p}(\mathbf{r}) + j^{d}(\mathbf{r}) \\ j^{p}(\mathbf{r}) &= \frac{ie_{0}}{2m_{0}} \left[ \left( \nabla \psi^{\dagger}(\mathbf{r}) \right) \psi(\mathbf{r}) - \psi^{\dagger}(\mathbf{r}) \nabla \psi(\mathbf{r}) \right] \\ j^{d}(\mathbf{r}) &= -\frac{e_{0}^{2}}{m_{0}} \mathbf{A}(\mathbf{r}) \psi^{\dagger}(\mathbf{r}) \psi(\mathbf{r}) \end{aligned}$$
(C.15)

To transform these relations to the Fourier space we use:

$$j(\mathbf{q}) = \int d\mathbf{r} j(\mathbf{r}) e^{-i\mathbf{q}\mathbf{r}},\tag{C.16}$$

$$\psi^{\dagger}(\mathbf{r}) = \frac{1}{\sqrt{V}} \sum_{\mathbf{k}} e^{-i\mathbf{k}\mathbf{r}} c_{\mathbf{k}}^{\dagger}, \qquad (C.17)$$

$$\psi(\mathbf{r}) = \frac{1}{\sqrt{V}} \sum_{\mathbf{k}} e^{i\mathbf{k}\mathbf{r}} c_{\mathbf{k}}, \qquad (C.18)$$

$$c_{\mathbf{k}}^{\dagger} = \frac{1}{\sqrt{V}} \int d\mathbf{r} e^{i\mathbf{k}\mathbf{r}} \psi^{\dagger}(\mathbf{r}), \qquad (C.19)$$

$$c_{\mathbf{k}} = \frac{1}{\sqrt{V}} \int d\mathbf{r} e^{-i\mathbf{k}\mathbf{r}} \psi(\mathbf{r}), \qquad (C.20)$$

obtaining

$$j^{p}(\mathbf{q}) = \frac{ie_{0}}{2m_{0}V} \int d\mathbf{r} e^{-i\mathbf{q}\mathbf{r}} \left[ \sum_{\mathbf{k}_{1},\mathbf{k}_{2}} -i\mathbf{k}_{1} - i\mathbf{k}_{2} \right] e^{-i\mathbf{k}_{1}\mathbf{r} + i\mathbf{k}_{2}\mathbf{r}} c^{\dagger}_{\mathbf{k}_{1}}c_{\mathbf{k}_{2}}$$
(C.21)

$$= \frac{e_0}{2m_0} \sum_{\mathbf{k}} \left( 2\mathbf{k} + \mathbf{q} \right) c_{\mathbf{k}}^{\dagger} c_{\mathbf{k} + \mathbf{q}}, \tag{C.22}$$

and

$$j^{d}(\mathbf{q}) = -\frac{e_{0}^{2}}{m_{0}V} \int d\mathbf{r} e^{-i\mathbf{q}\mathbf{r}} A(\mathbf{r}) \sum_{\mathbf{k}_{1},\mathbf{k}_{2}} e^{-i\mathbf{k}_{1}\mathbf{r}+i\mathbf{k}_{2}\mathbf{r}} c_{\mathbf{k}_{1}}^{\dagger} c_{\mathbf{k}_{2}}$$
(C.23)

$$= -\frac{e_0^2}{m_0 V} \sum_{\mathbf{k}_1, \mathbf{k}_2} c_{\mathbf{k}_1}^{\dagger} c_{\mathbf{k}_2} A(\mathbf{q} + \mathbf{k}_1 - \mathbf{k}_2)$$
(C.24)

$$= -\frac{e_0^2}{m_0 V} \sum_{\mathbf{k}_1, \mathbf{k}_2} A(\mathbf{k}_1 - \mathbf{k}_2) c_{\mathbf{k}_1}^{\dagger} c_{\mathbf{k}_2 + \mathbf{q}}.$$
 (C.25)

Hence:

$$j(\mathbf{q}) = j^{p}(\mathbf{q}) + j^{d}(\mathbf{q})$$

$$j^{p}(\mathbf{q}) = \frac{e_{0}}{2m_{0}} \sum_{\mathbf{k}} (2\mathbf{k} + \mathbf{q}) c_{\mathbf{k}}^{\dagger} c_{\mathbf{k}+\mathbf{q}},$$

$$j^{d}(\mathbf{q}) = -\frac{e_{0}^{2}}{m_{0}V} \sum_{\mathbf{k}_{1},\mathbf{k}_{2}} A(\mathbf{k}_{1} - \mathbf{k}_{2}) c_{\mathbf{k}_{1}}^{\dagger} c_{\mathbf{k}_{2}+\mathbf{q}}.$$
(C.26)

# C.4 Current Density Operator in the Case of a Lattice

#### C.4.1 Full Current Operator

If we are interested only in the full current operator (corresponding to  $\mathbf{q} = 0$  Fourier components), and not its other Fourier components, we can easily calculate it as a time derivative of the polarization operator

$$\mathbf{j}_{\text{tot}} \equiv \frac{\partial \mathbf{P}}{\partial t} = -i[\mathbf{P}, H]. \tag{C.27}$$

This definition can be motivated by the continuity equation

$$\frac{\partial \mathbf{P}}{\partial t} = \int d\mathbf{r} \frac{\partial \rho}{\partial t} \mathbf{r} = -\int d\mathbf{r} \; (\text{div } \mathbf{j}) \; \mathbf{r} = \int d\mathbf{r} \; \mathbf{j} (\text{div } \mathbf{r}) = \int d\mathbf{r} \; \mathbf{j} \equiv \mathbf{j}_{\text{tot}}. \tag{C.28}$$

If we are not interested in the  $\mathbf{r}$  dependence, then we can simply define the current density operator to be

$$\mathbf{j} = \frac{\mathbf{j}_{\text{tot}}}{V} = \frac{1}{V} \frac{\partial \mathbf{P}}{\partial t} = -\frac{i}{V} [\mathbf{P}, H].$$
(C.29)

**Remark 44.** We always set the volume of a unit cell to unity. Hence, we can always use the number of lattice sites N instead of the volume V (and vice versa) in all our formulas.

**Remark 45.** *In the case of the Holstein model, only the kinetic part of the Hamiltonian contributes in Eq.* (C.29), *as the interaction term commutes with the polarization operator.* 

#### 1D Case with Tight-binding Hamiltonian and Nearest-neighbor Interaction

Let us now calculate j from Eq. (C.29) in the case of 1D tight-binding Hamiltonian with nearestneighbor hopping. In this case:

$$H_{\rm kin} = -\sum_{\langle j_1, j_2 \rangle} t_{j_1 j_2} c_{j_1}^{\dagger} c_{j_2} = -t_0 \sum_i \left( c_r^{\dagger} c_{r+1} + h.c \right), \qquad (C.30)$$

$$P = e_0 \sum_j j c_j^{\dagger} c_j. \tag{C.31}$$

It is now straightforward to substitute Eqs. (C.30) and (C.31) to Eq. (C.29) and to obtain:

$$j = \frac{ie_0 t_0}{N} \sum_{j,r} j \left[ c_j^{\dagger} c_j, c_r^{\dagger} c_{r+1} \right] + h.c.$$
(C.32)

$$=\frac{ie_0t_0}{N}\sum_r \left(rc_r^{\dagger}c_{r+1} - (r+1)c_r^{\dagger}c_{r+1}\right) + h.c,$$
(C.33)

where we used the following relation between the commutator [,] and the anticommutator  $\{,\}$ :  $[AB, C] = A \{B, C\} - \{A, C\} B$  and  $[A, BC] = \{A, B\} C - B \{A, C\}$ . Hence,

$$j = \frac{ie_0 t_0}{N} \sum_r \left( c_{r+1}^{\dagger} c_r - c_r^{\dagger} c_{r+1} \right) = \frac{e_0}{N} \sum_k v_k c_k^{\dagger} c_k,$$
(C.34)

where  $v_k = \nabla_k \varepsilon_k = 2t_0 \sin k$ .

#### **Tight-binding Hamiltonian with Nearest-neighbor Interaction in an Arbitrary Number of Dimensions**

The 1D results can easily be generalized to an arbitrary number of dimensions, in the case of hypercubic lattice. We just need to introduce the vector  $\delta$  that goes over the nearest neighbor vectors. Using this, the Hamiltonian and polarization operator read as<sup>1</sup>

$$H_{kin} = -t_0 \sum_{\mathbf{r}, \boldsymbol{\delta}} c_{\mathbf{r}}^{\dagger} c_{\mathbf{r}+\boldsymbol{\delta}}$$
(C.35)

$$\mathbf{P} = e_0 \sum_{\mathbf{r}} \mathbf{r} c_{\mathbf{r}}^{\dagger} c_{\mathbf{r}}, \qquad (C.36)$$

while the calculation of the current is analogous to the 1D case, giving

$$\mathbf{j} = \frac{ie_0 t_0}{V} \sum_{\mathbf{r}, \boldsymbol{\delta}} \boldsymbol{\delta} \cdot c^{\dagger}_{\mathbf{r}+\boldsymbol{\delta}} c_{\mathbf{r}} = \frac{e_0}{V} \sum_{\mathbf{k}} v_{\mathbf{k}} c^{\dagger}_{\mathbf{k}} c_{\mathbf{k}}, \tag{C.37}$$

where  $v_{\mathbf{k}} = \nabla_{\mathbf{k}} \varepsilon_{\mathbf{k}}$ .

**Remark 46.** In the rest of this chapter and generally, in this thesis, we set  $e_0 = 1$ , unless stated otherwise.

#### C.4.2 Fourier Components of the Current Density Operator

If we are interested in the current density operator in the Fourier space, or equivalently as a function of lattice coordinate, then the result in Eq. (C.34) is not satisfactory. In order to use the current definition from Eq. (C.5), we first need to introduce the vector potential in the tight-binding Hamiltonian. This can be done by modifying the hopping parameter  $t_{ij}$  via the Pierels substitution<sup>2</sup>

$$t_{j_1 j_2} \to t_{j_1 j_2} e^{-i \int_{\mathbf{R}_{j_1}}^{\mathbf{R}_{j_2}} d\mathbf{r} \mathbf{A}(\mathbf{r}, t)}.$$
 (C.38)

Let us now restric ourselves to the 1D case, and assume that the vector potential does not vary too much on the atomic scale. We will derive the current operators starting from Eq. (C.1) and Eqs. (C.2) and (C.3), as we explained in Sec. C.1.

<sup>&</sup>lt;sup>1</sup>Here, we assume that for every nearest neighbor at  $\delta$ , there is another nearest neighbour at  $-\delta$ .

<sup>&</sup>lt;sup>2</sup>There should also be  $e_0$  in the exponent, but we already set  $e_0 = 1$ .

We will see that a more symmetric approximation from Eq. (C.1) leads to the real current vertex, but the drawback is that div j cannot be properly defined in the coordinate space. On the other hand, the divergence of current is easily defined if we start from Eqs. (C.2) and (C.3), but the current vertex turns out to be complex. Thus, we see that both of these approaches has certain advantages and limitations. These will be discussed in detail below.

#### C.4.2.1 Current Density Operator using Approximation from Eq. (C.1)

#### 1D Case

In this case, the 1D nearest-neightbour Hamiltonian becomes

$$H = -t_0 \sum_{j} \left[ e^{-\frac{i}{2}(A(j) + A(j+1))} c_j^{\dagger} c_{j+1} + e^{\frac{i}{2}(A(j) + A(j+1))} c_{j+1}^{\dagger} c_j \right] + \dots,$$
(C.39)

where ... denote the terms that do not depend on A(j). The current density operator is now obtained using<sup>3</sup> Eq. (C.5)

$$j_r \equiv -\frac{\delta H}{\delta A(r)} \tag{C.40}$$

$$= t_0 \sum_{j} \left[ -\frac{i}{2} e^{-\frac{i}{2} (A(j) + A(j+1))} \left( \delta_{j,r} + \delta_{j+1,r} \right) c_j^{\dagger} c_{j+1} + h.c. \right]$$
(C.41)

$$= -\frac{it_0}{2} \left[ c_r^{\dagger} c_{r+1} e^{-\frac{i}{2}(A(r) + A(r+1))} + c_{r-1}^{\dagger} c_r e^{-\frac{i}{2}(A(r) + A(r-1))} \right] + h.c.$$
(C.42)

Let us now approximate the exponential using the Taylor series, up to a linear order, and collect the terms with and without A dependence. These correspond to diamagnetic and paramagnetic terms of current density, respectivally

$$j_r = j_r^p + j_r^d \tag{C.43}$$

$$j_r^p = \frac{it_0}{2} \left[ c_r^{\dagger} c_{r-1} + c_{r+1}^{\dagger} c_r - c_r^{\dagger} c_{r+1} - c_{r-1}^{\dagger} c_r \right]$$
(C.44)

$$j_r^d = -\frac{t_0}{4} \left[ \left( A(r) + A(r+1) \right) c_r^{\dagger} c_{r+1} + \left( A(r) + A(r-1) \right) c_{r-1}^{\dagger} c_r \right] + h.c.$$
(C.45)

Due to our assumption that the vector potential slowly varies on the atomic scale, we can further approximate  $A(r+1) \approx A(r-1) \approx A(r)$  in the diamagnetic term. Hence

$$j_r^d = -\frac{t_0}{2}A(r) \left[ c_r^{\dagger} c_{r+1} + c_{r-1}^{\dagger} c_r + c_{r+1}^{\dagger} c_r + c_r^{\dagger} c_{r-1} \right].$$
(C.46)

Since the goal of our work is to calculate the responce functions in the linear responce theory, and these are connected to the correlation functions in the absence of the external potential, from now on we will concentrate on the paramagnetic term  $j_r \equiv j_r^p$ . To obtain its the Fourier components, we use

$$j_q = \sum_r e^{-iqr} j_r, \tag{C.47a}$$

$$c_r^{\dagger} = \frac{1}{\sqrt{N}} \sum_{k_1} e^{-ik_1 r} c_{k_1}^{\dagger},$$
 (C.47b)

$$c_r = \frac{1}{\sqrt{N}} \sum_{k_2} e^{ik_2 r} c_{k_2}.$$
 (C.47c)

 $<sup>^{3}</sup>$ In the case of a lattice, the right-hand side of Eq. (C.5) should be divided by the volume of the unit lattice, but this was set to unity.

We get

$$j_q = \frac{it_0}{2N} \sum_{r,k_1,k_2} e^{-iqr} \left[ e^{-ik_2} + e^{-ik_1} - e^{ik_2} - e^{ik_1} \right] e^{i(k_2 - k_1)r} c_{k_1}^{\dagger} c_{k_2}$$
(C.48)

$$= t_0 \sum_{k} \left[ \sin(k) + \sin(k+q) \right] c_k^{\dagger} c_{k+q}$$
(C.49)

This can also be written as:

$$j_q = 2t_0 \sum_k \sin(k + \frac{q}{2}) \cos\left(\frac{q}{2}\right) c_k^{\dagger} c_{k+q}$$
(C.50)

# The Case of a Tight-Binding Hamiltonian with Nearest-neighbor Interaction in an Arbitrary Number of Dimensions

All of these results are easily generalized to the higher-dimensional case<sup>4</sup>. We just give the result for the paramagnetic current, which is all we actually need

$$\mathbf{j}^{p}(\mathbf{r}) = \frac{it_{0}}{2} \sum_{\boldsymbol{\delta}} \left( c_{\mathbf{r}}^{\dagger} c_{\mathbf{r}-\boldsymbol{\delta}} + c_{\mathbf{r}+\boldsymbol{\delta}}^{\dagger} c_{\mathbf{r}} \right) \boldsymbol{\delta}$$
(C.51)

where  $\delta$  goes over the nearest neighbour vectors. The Fourier transform of the paramagnetic current is also easily obtained and reads as

$$\mathbf{j}(\mathbf{q}) = \frac{it_0}{2} \sum_{\mathbf{k}, \boldsymbol{\delta}} \boldsymbol{\delta} \left[ e^{-i\boldsymbol{\delta}\mathbf{k}} + e^{-i\boldsymbol{\delta}(\mathbf{k}+\mathbf{q})} \right] c_{\mathbf{k}}^{\dagger} c_{\mathbf{k}+\mathbf{q}}$$
(C.52)

Due to inversion symmetry, for every nearest neighbor at  $\delta$ , there is another nearest neighbor situated at  $-\delta$ . Hence, we can introduce the notation  $\sum_{\tilde{\delta}}$  which denotes a sum that goes over half of the nearest neighbors, such that the other half is obtained as  $-\tilde{\delta}$ . In this case, the last expression can be written as

$$\mathbf{j}(\mathbf{q}) = 2t_0 \sum_{\mathbf{k}, \tilde{\delta}} \tilde{\delta} \sin\left(\mathbf{k}\,\tilde{\delta} + \frac{\mathbf{q}\,\tilde{\delta}}{2}\right) \cos\left(\frac{\mathbf{q}\,\tilde{\delta}}{2}\right) c_{\mathbf{k}}^{\dagger} c_{\mathbf{k}+\mathbf{q}}.$$
(C.53)

#### C.4.2.2 Current Density Operator using Approximation from Eqs. (C.2) and (C.3)

#### **1D** Case

If we straightforwadly applied approximation (C.2), then the corresponding Hamiltonian would be given by

$$H = -t_0 \sum_{j} \left[ e^{-iA(j+1)} c_j^{\dagger} c_{j+1} + e^{iA(j)} c_{j+1}^{\dagger} c_j \right] + \dots$$
(C.54)

This Hamiltonian is not Hermitian. As we already assumed that the vector potential is slowly varying on the atomic scale, we could fix this problem by hand, by approximating  $A(j) \approx A(j+1)$ . On the other hand, this can also be done by using approximation (C.2) on the hopping terms  $c_j^{\dagger}c_{j+1}$ , while using approximation (C.3) on the hopping terms  $c_{j+1}^{\dagger}c_j$ . In this case, the Hamiltonian becomes

$$H = -t_0 \sum_{j} \left[ e^{-iA(j+1)} c_j^{\dagger} c_{j+1} + e^{iA(j+1)} c_{j+1}^{\dagger} c_j \right] + \dots,$$
(C.55)

<sup>&</sup>lt;sup>4</sup>We assume that a lattice has inversion symmetry.

where dots ... denote the terms that do not depend on A(j). The current density operator is now obtained using Eq. (C.5)

$$j_r \equiv -\frac{\delta H}{\delta A(r)} \tag{C.56}$$

$$= -it_0 e^{-iA(r)} c_{r-1}^{\dagger} c_r + it_0 e^{iA(r)} c_r^{\dagger} c_{r-1}$$
(C.57)

$$= it_0 \left[ c_r^{\dagger} c_{r-1} - c_{r-1}^{\dagger} c_r \right] - t_0 \left[ c_r^{\dagger} c_{r-1} + c_{r-1}^{\dagger} c_r \right] A(r) + \dots,$$
(C.58)

where dots  $\ldots$  denote the higher order terms with respect to A. From here, we can read off the paramagnetic and diamagnetic terms:

$$j_{r} \equiv j_{r}^{p} + j_{r}^{d}$$

$$j_{r}^{p} = it_{0} \left[ c_{r}^{\dagger} c_{r-1} - c_{r-1}^{\dagger} c_{r} \right]$$

$$j_{r}^{d} = -t_{0} \left[ c_{r}^{\dagger} c_{r-1} + c_{r-1}^{\dagger} c_{r} \right] A(r)$$
(C.59)

Again, we concentrate on the paramagnetic term  $j_r \equiv j_r^p$ , which is the only one that gives a contribution in the calculation of response functions in the linear response theory. Its Fourier components can straightforwardly be calculated using Eq. (C.47)

$$j_q = \frac{it_0}{N} \sum_{r,k_1,k_2} e^{-iqr} \left[ e^{-ik_2r} - e^{ik_1r} \right] e^{i(k_2-k_1)r} c^{\dagger}_{k_1} c_{k_2}$$
(C.60)

Hence,

$$j_q = it_0 \sum_k \left[ e^{-i(k+q)} - e^{ik} \right] c_k^{\dagger} c_{k+q}.$$
 (C.61)

# The Case of a Tight-binding Hamiltonian with Nearest-neighbor Interaction in an Arbitrary Number of Dimensions

The derivations that we presented can easily be repeated for the higher-dimensional case. As in the 1D case, in order to keep the Hamiltonian Hermitian after the Pierels substitution, we need to use different approximations for the hopping terms going from site j to i, and for hopping terms going from i to j. This is why Eq. (C.35) is not convenient for our purpose. Instead, we will restict ourselves to the case of a lattice with inversion symmetry. In this case, it is better to write the Hamiltonian (before introducing the vector potential) as

$$H_{kin} = -t_0 \sum_{\mathbf{r}, \tilde{\delta}} \left( c_{\mathbf{r}}^{\dagger} c_{\mathbf{r}+\tilde{\delta}} + c_{\mathbf{r}+\tilde{\delta}}^{\dagger} c_{\mathbf{r}} \right), \qquad (C.62)$$

where the sum over  $\tilde{\delta}$  goes over only a half of the nearest-neighbours, such that all nearest neighbours are obtained using  $\tilde{\delta}$  and  $-\tilde{\delta}$ . For example, in the cubic lattice  $\tilde{\delta}$  would go over [1, 0, 0], [0, 1, 0] and [0, 0, 1]. Now, analogous to the 1D case, the vector potential is introduced as follows

$$H_{kin} = -t_0 \sum_{\mathbf{r},\tilde{\delta}} \left( c_{\mathbf{r}}^{\dagger} c_{\mathbf{r}+\tilde{\delta}} e^{-i\tilde{\delta}\mathbf{A}(\mathbf{r}+\tilde{\delta})} + c_{\mathbf{r}+\tilde{\delta}}^{\dagger} c_{\mathbf{r}} e^{i\tilde{\delta}\mathbf{A}(\mathbf{r}+\tilde{\delta})} \right).$$
(C.63)

The paramagnetic current is also easily calculated, and reads as

$$\mathbf{j}^{p}(\mathbf{r}) = it_{0} \sum_{\tilde{\boldsymbol{\delta}}} \left( c_{\mathbf{r}}^{\dagger} c_{\mathbf{r}-\tilde{\boldsymbol{\delta}}} - c_{\mathbf{r}-\tilde{\boldsymbol{\delta}}}^{\dagger} c_{\mathbf{r}} \right) \tilde{\boldsymbol{\delta}},$$
(C.64)

while its Fourier transform is given by

$$\left| \mathbf{j}(\mathbf{q}) = it_0 \sum_{\mathbf{k}, \tilde{\delta}} \tilde{\delta} \left( e^{-i\tilde{\delta}(\mathbf{k}+\mathbf{q})} - e^{i\tilde{\delta}\mathbf{k}} \right) c_{\mathbf{k}}^{\dagger} c_{\mathbf{k}+\mathbf{q}} \right|$$
(C.65)

# C.5 Continuity Equation and its Consequences

#### The Case of Continuum

Eqs. (C.26), (C.50) and (C.61) were all derived from Eq. (C.5). It is not immediately clear whether each of these expressions satisfies the contiuity equation. In the case of Eq. (C.26), this can be easily explicitly checked. To do so, we first transform the continuity equation

div 
$$\mathbf{j}(\mathbf{r},t) = -\frac{\partial \rho}{\partial t} = i[\rho(\mathbf{r}), H]$$
 (C.66)

into the Fourier space

$$\mathbf{q} \ j(\mathbf{q}) = [\rho(\mathbf{q}), H] = [\rho(\mathbf{q}), H_{kin}]. \tag{C.67}$$

In the last equality, we restricted ourselves to the case when only the kinetic part of the Hamiltonian does not commute with the particle density. This is true for the models we are considering.

Eq. (C.67) can now explicitly be checked, both in the most general case when A is finite, and in the special case when we take only the paramagnetic part of the current operator (in which case we must also set  $\mathbf{A} = 0$  in  $H_{kin}$ ). We will now prove that continuity equation holds in the most general case. In order to calculate commutator in Eq. (C.67), we first use Eqs. (C.17) and (C.18) to express  $H_{kin}$  from Eq. (C.12) using creation/annihilation operators in the Fourier space<sup>5</sup>

$$H_{kin} = \frac{1}{2m_0 V} \sum_{\mathbf{k}_1, \mathbf{k}_2} \int d\mathbf{r} e^{-i\mathbf{k}_1 \mathbf{r}} \left( \mathbf{k}_2^2 - e_0(-i\nabla) \mathbf{A}(\mathbf{r}) - e_0 \mathbf{A}(\mathbf{r})(-i\nabla) + e_0^2 \mathbf{A}(\mathbf{r})^2 \right) e^{i\mathbf{k}_2 \mathbf{r}} c_{\mathbf{k}_1}^{\dagger} c_{\mathbf{k}_2}.$$
(C.68)

Using the integration by parts in the second term in the brackets, we get

$$H_{kin} = \frac{1}{2m_0 V} \sum_{\mathbf{k}_1, \mathbf{k}_2} \int d\mathbf{r} e^{-i\mathbf{k}_1 \mathbf{r}} \left( \mathbf{k}_2^2 + e_0(-i\nabla) \mathbf{A}(\mathbf{r}) - e_0 \mathbf{A}(\mathbf{r})(-i\nabla) + e_0^2 \mathbf{A}(\mathbf{r})^2 \right) e^{i\mathbf{k}_2 \mathbf{r}} c_{\mathbf{k}_1}^{\dagger} c_{\mathbf{k}_2}.$$
(C.69)

Hence,

$$H_{kin} = \frac{1}{2m_0 V} \sum_{\mathbf{k}_1, \mathbf{k}_2} \int d\mathbf{r} e^{-i\mathbf{k}_1 \mathbf{r}} \left[ \mathbf{k}_2^2 - e_0(\mathbf{k}_1 + \mathbf{k}_2)\mathbf{A}(\mathbf{r}) + e_0^2 \mathbf{A}(\mathbf{r})^2 \right] e^{i\mathbf{k}_2 \mathbf{r}} c_{\mathbf{k}_1}^{\dagger} c_{\mathbf{k}_2}$$
(C.70)

$$= \frac{1}{2m_0V} \sum_{\mathbf{k}_1,\mathbf{k}_2} \left[ V \,\mathbf{k}_2^2 \,\delta_{\mathbf{k}_1,\mathbf{k}_2} - e_0(\mathbf{k}_1 + \mathbf{k}_2) \mathbf{A}(\mathbf{k}_1 - \mathbf{k}_2) + e_0^2 \mathbf{A}^2(\mathbf{k}_1 - \mathbf{k}_2) \right] c_{\mathbf{k}_1}^{\dagger} c_{\mathbf{k}_2}, \quad (C.71)$$

where  $A^2(k_1 - k_2)$  is the Fourier transform of  $A^2(\mathbf{r})$ , and not the squre of the Fourier transform. The right-hand side of Eq. (C.67) now reads as

$$[\rho(\mathbf{q}), H_{kin}] = \frac{e_0}{2m_0 V} \sum_{\mathbf{k}_1, \mathbf{k}_2, \mathbf{k}_3} \left[ c_{\mathbf{k}_3}^{\dagger} c_{\mathbf{k}_3 + \mathbf{q}}, c_{\mathbf{k}_1}^{\dagger} c_{\mathbf{k}_2} \right] \times \left( V \, \mathbf{k}_2^2 \, \delta_{\mathbf{k}_1, \mathbf{k}_2} - e_0(\mathbf{k}_1 + \mathbf{k}_2) \mathbf{A}(\mathbf{k}_1 - \mathbf{k}_2) + e_0^2 \mathbf{A}^2(\mathbf{k}_1 - \mathbf{k}_2) \right). \quad (C.72)$$

<sup>&</sup>lt;sup>5</sup>Exclusively for the purpose of this derivation, we reintroduce  $e_0$ , as was done in Sec. C.3.

The commutator is calculated as follows

$$\left[c_{\mathbf{k}_{3}}^{\dagger}c_{\mathbf{k}_{3}+\mathbf{q}},c_{\mathbf{k}_{1}}^{\dagger}c_{\mathbf{k}_{2}}\right] = c_{\mathbf{k}_{3}}^{\dagger}c_{\mathbf{k}_{2}}\delta_{\mathbf{k}_{3}+\mathbf{q},\mathbf{k}_{1}} - c_{\mathbf{k}_{1}}^{\dagger}c_{\mathbf{k}_{3}+\mathbf{q}}\delta_{\mathbf{k}_{3},\mathbf{k}_{2}}.$$
(C.73)

Hence,

$$[\rho(\mathbf{q}), H_{kin}] = \frac{e_0}{2m_0 V} \sum_{\mathbf{k}_1, \mathbf{k}_2} \left( c^{\dagger}_{\mathbf{k}_1 - \mathbf{q}} c_{\mathbf{k}_2} - c^{\dagger}_{\mathbf{k}_1} c_{\mathbf{k}_2 + \mathbf{q}} \right) \\ \times \left( V \, \mathbf{k}_2^2 \, \delta_{\mathbf{k}_1, \mathbf{k}_2} - e_0(\mathbf{k}_1 + \mathbf{k}_2) \mathbf{A}(\mathbf{k}_1 - \mathbf{k}_2) + e_0^2 \mathbf{A}^2(\mathbf{k}_1 - \mathbf{k}_2) \right). \quad (C.74)$$

This can be further simplified if we make the substitution  $\mathbf{k}_1 \rightarrow \mathbf{k}_1 + \mathbf{q}$ ,  $\mathbf{k}_2 \rightarrow \mathbf{k}_2 + \mathbf{q}$  in the terms proportional to  $c^{\dagger}_{\mathbf{k}_1-\mathbf{q}}c_{\mathbf{k}_2}$ 

$$\begin{aligned} \left[\rho(\mathbf{q}), H_{kin}\right] &= \frac{e_0}{2m_0} \sum_{\mathbf{k}} \left[ (\mathbf{k} + \mathbf{q})^2 - \mathbf{k}^2 \right] c_{\mathbf{k}}^{\dagger} c_{\mathbf{k} + \mathbf{q}} \\ &- \frac{e_0^2}{2m_0 V} \sum_{\mathbf{k}_1, \mathbf{k}_2} 2\mathbf{q} \mathbf{A}(\mathbf{k}_1 - \mathbf{k}_2) c_{\mathbf{k}_1}^{\dagger} c_{\mathbf{k}_2 + \mathbf{q}} \\ &= \underbrace{\frac{e_0}{2m_0} \sum_{\mathbf{k}} \left( 2\mathbf{k}\mathbf{q} + \mathbf{q}^2 \right) c_{\mathbf{k}}^{\dagger} c_{\mathbf{k} + \mathbf{q}}}_{\mathbf{q} j^p(\mathbf{q})} \underbrace{- \frac{e_0^2}{m_0 V} \sum_{\mathbf{k}_1, \mathbf{k}_2} \mathbf{q} \mathbf{A}(\mathbf{k}_1 - \mathbf{k}_2) c_{\mathbf{k}_1}^{\dagger} c_{\mathbf{k}_2 + \mathbf{q}}}_{\mathbf{q} j^d(\mathbf{q})} \\ &= \mathbf{q} \ j(\mathbf{q}). \end{aligned}$$
(C.75)

This proves that the definition of current operator from Eq. (C.26) satisfies the continuity Equation (C.67).

#### The Case of a Lattice

In the case of a lattice, things are a little more subtle. In this case, the system is discrete, so the spacial derivative  $\frac{\partial}{\partial x}$  as an operation does not exist in the usual sence. This is also true for the divergence operator. Hence, one cannot check whether the continuity equation, in the form of Eq. (C.66), is satisfied or not. Instead, we can assume that it is satisfied, and use this assumption to derive the form of the divergence operator on the lattice. To do so, we need to start from Eq. (C.66), with a slightly different notation since the system is now discrete

div 
$$\mathbf{j_r} = -\frac{\partial n_r(t)}{\partial t},$$
 (C.76)

use the Heisenberg equation

$$\operatorname{div} \mathbf{j}_{\mathbf{r}} = i[n_{\mathbf{r}}, H_{kin}], \qquad (C.77)$$

and calculate the commutator on the right-hand side.

#### 1D Case

In the case,  $H_{kin}$  is given by Eq. (C.30), so the commutator is calculated as follows

div 
$$j_r \equiv i[n_r, H_{kin}] = -it_0 \sum_{r_1} \left[ c_r^{\dagger} c_r, c_{r_1}^{\dagger} c_{r_1+1} \right] + h.c.$$
 (C.78)

$$= it_0 \left( c_{r+1}^{\dagger} c_r - c_r^{\dagger} c_{r+1} - c_r^{\dagger} c_{r-1} + c_{r-1}^{\dagger} c_r \right)$$
(C.79)

In the case when the current<sup>6</sup> is defined as in Sec. C.4.2.1, we see that the continuity equation can be written as

div 
$$j_r = j_{r+1} - j_r$$
. (C.80)

This is a somewhat natural definition of the divergence on a discrete lattice, for a 1D system. However, it is important to note that the particular form of the divergence in Eq. (C.80) depends on the definition of the current density operator. In the case of the current operator from Sec. C.4.2.2, it is actually impossible to rewrite the right-hand side of Eq. (C.79) as a linear combination of current operators at different lattice sites. Luckilly, this is not a problem for us, as we are actually interested in the Fourier version of the continuity equation. This is because in our study, we are interested in the restrictions that the continuity equation places upon the vertex functions in the k space. In the following, we show that div  $j_r$  in the Fourier space can always be written using  $j_q$ .

$$\mathcal{F}[\operatorname{div} j_r](q) = i[n_q, H_{kin}] \tag{C.81}$$

$$= i \sum_{k_1,k_2} \varepsilon_{k_2} [c_{k_1}^{\dagger} c_{k_1+q}, c_{k_2}^{\dagger} c_{k_2}]$$
(C.82)

$$= i \sum_{k} \left( \varepsilon_{k+q} - \varepsilon_k \right) c_k^{\dagger} c_{k+q} \tag{C.83}$$

$$= -2it_0 \sum_{k} \left( \cos(k+q) - \cos(k) \right) c_k^{\dagger} c_{k+q}$$
(C.84)

In the case when the current is given by Eq. (C.59), this becomes

$$\mathcal{F}[\text{div } j_r](q) = -it_0 \sum_k \left[ e^{-i(k+q)} - e^{ik} \right] c_k^{\dagger} c_{k+q}$$
(C.85)

$$-it_0 \sum_k \left[ e^{i(k+q)} - e^{-ik} \right] c_k^{\dagger} c_{k+q} \tag{C.86}$$

This can be further simplified as

$$\mathcal{F}[\operatorname{div} j_r](q) = \left(e^{iq} - 1\right) j_q. \tag{C.87}$$

On the other hand, if the current density is given by Eq. (C.50), then it is better to transform Eq. (C.84) as

$$\mathcal{F}[\operatorname{div} j_r](q) = 4it_0 \sum_k \sin\left(k + \frac{q}{2}\right) \sin\left(\frac{q}{2}\right) c_k^{\dagger} c_{k+q}$$
(C.88)

$$=2i\tan\left(\frac{q}{2}\right)j_q\tag{C.89}$$

Hence, in both of these cases, we can write

$$\mathcal{F}[\operatorname{div} j_r](q) = i\Delta(q)j_q. \tag{C.90}$$

We note that  $\Delta(q)$  satisfies the property that

$$\Delta(q) \approx q, \quad \text{for} \quad q \to 0.$$
 (C.91)

Hence, the result in the long wavelength limit coincides with the continuum result, which is expected.

<sup>&</sup>lt;sup>6</sup>We emphasize once again that we consider only the paramagnetic part of the current density operator

#### **Higer Dimensional Case**

Analogous to Eq. (C.83), we can write

$$\mathcal{F}[\operatorname{div} \mathbf{j}_{\mathbf{r}}](\mathbf{q}) = i \sum_{\mathbf{k}} (\varepsilon_{\mathbf{k}+\mathbf{q}} - \varepsilon_{\mathbf{k}}) c_{\mathbf{k}}^{\dagger} c_{\mathbf{k}+\mathbf{q}}, \qquad (C.92)$$

where  $\varepsilon_{\mathbf{k}}$  is now given by

$$\varepsilon_{\mathbf{k}} = -t_0 \sum_{\delta} e^{i\delta \mathbf{k}}.$$
(C.93)

Hence,

$$\mathcal{F}[\operatorname{div} \mathbf{j}_{\mathbf{r}}](\mathbf{q}) = -it_0 \sum_{\mathbf{k}, \delta} \left[ e^{i\delta(\mathbf{k}+\mathbf{q})} - e^{i\delta\mathbf{k}} \right] c_{\mathbf{k}}^{\dagger} c_{\mathbf{k}+\mathbf{q}}.$$
(C.94)

If we now introduce the symbol  $\delta$ , whose meaning was explained in Sec. C.4.2.1 and C.4.2.2, then the previous expression can be cast into the following form<sup>7</sup>

$$\mathcal{F}[\operatorname{div} \mathbf{j}_{\mathbf{r}}](\mathbf{q}) = -it_0 \sum_{\mathbf{k},\tilde{\delta}} \left[ e^{i\tilde{\delta}(\mathbf{k}+\mathbf{q})} + e^{-i\tilde{\delta}(\mathbf{k}+\mathbf{q})} - e^{i\tilde{\delta}\mathbf{k}} - e^{-i\tilde{\delta}\mathbf{k}} \right] c_{\mathbf{k}}^{\dagger} c_{\mathbf{k}+\mathbf{q}}$$
(C.95)

$$=4it_0\sum_{\mathbf{k},\tilde{\boldsymbol{\delta}}}\sin\left(\mathbf{k}\tilde{\boldsymbol{\delta}}+\frac{\mathbf{q}\tilde{\boldsymbol{\delta}}}{2}\right)\sin\left(\frac{\mathbf{q}\tilde{\boldsymbol{\delta}}}{2}\right)c_{\mathbf{k}}^{\dagger}c_{\mathbf{k}+\mathbf{q}}.$$
(C.96)

If we restrict ourselves to the case of hypercubic lattice, in arbitrary number of dimensions, then this can also be written as

$$\mathcal{F}[\operatorname{div} \mathbf{j}_{\mathbf{r}}](\mathbf{q}) = i \mathbf{\Delta}(\mathbf{q}) \cdot \mathbf{j}(\mathbf{q}), \qquad (C.97)$$

where  $\Delta(\mathbf{q})$  is given by

$$\Delta(\mathbf{q}) = 2\sum_{\tilde{\delta}} \tan\left(\frac{\mathbf{q}\tilde{\delta}}{2}\right) \tilde{\delta},\tag{C.98}$$

in the case when we use the current operator from Sec. C.4.2.1, while

$$\Delta(\mathbf{q}) = -i \sum_{\tilde{\delta}} \left[ e^{i\tilde{\delta}\mathbf{q}} - 1 \right] \tilde{\delta}, \tag{C.99}$$

corresponds to the current operator from Sec. C.4.2.2. As we already noted, the continuum case is obtained by taking

$$\Delta(\mathbf{q}) = \mathbf{q} \tag{C.100}$$

We conclude this section by stating a version of the continuity equation, both in real and imaginary time ( $\tau = it$ ), which is valid both in the continuum and on a lattice

$$\frac{\partial n_{\mathbf{q}}}{\partial t} + i\mathbf{\Delta}(\mathbf{q}) \cdot \mathbf{j}_{\mathbf{q}}(t) = 0$$
  
$$\frac{\partial n_{\mathbf{q}}}{\partial \tau} + \mathbf{\Delta}(\mathbf{q}) \cdot \mathbf{j}_{\mathbf{q}}(\tau) = 0$$
 (C.101)

<sup>7</sup>Here, we implicitly assume that for every nearest neighbour situated at  $\delta$ , there is another nearest neighbour at  $-\delta$ .

# C.6 General Form of the Current Operator

In previous sections we saw that there are different ways in which the exponent in the Pierels substitution (see Eq. (C.38)) can be approximated in the case when the field varies slowly on the atomic scale. We showed two different approaches, given in Eqs. (C.39) and (C.55), lead to two different current operators. Furthermore, the continuity equation is a bit different for each of these cases, but can always be written in the form of Eq. (C.101), with a suitable choice of  $\Delta(q)$ . Here, we give a more general derivation of the current operator and continuity equation, such that the current operators from previous sections turn out to be special cases.

#### **Current Operator in Coordinate Representation**

After the Pierels substituion, the Hamiltonian reads as

$$H = -t_0 \sum_{\mathbf{r}} \sum_{\delta} c_{\mathbf{r}}^{\dagger} c_{\mathbf{r}+\delta} \cdot \exp\left(-i \int_{\mathbf{r}}^{\mathbf{r}+\delta} d\mathbf{r} \mathbf{A}(\mathbf{r})\right), \qquad (C.102)$$

where  $\delta$  goes over the nearest-neighbours. If the field  $\mathbf{A}(\mathbf{r})$  varies slowly on the atomic scale, the integral inside the exponential can be approximated as a scalar product of the displacement vector between the nearest neighbours and the linear combination of  $\mathbf{A}(\mathbf{r})$  at the endpoints. Before we do this, we introduce the parameter  $\tilde{\delta}$ , as explained in Sec. C.4.2 in order to make the Hamiltonian more explicitly Hermitian

$$H = -t_0 \sum_{\mathbf{r}} \sum_{\tilde{\boldsymbol{\delta}}} \left[ c_{\mathbf{r}}^{\dagger} c_{\mathbf{r}+\tilde{\boldsymbol{\delta}}} e^{-i\frac{m\mathbf{A}(\mathbf{r})+n\mathbf{A}(\mathbf{r}+\tilde{\boldsymbol{\delta}})}{m+n}\tilde{\boldsymbol{\delta}}} + c_{\mathbf{r}+\tilde{\boldsymbol{\delta}}}^{\dagger} c_{\mathbf{r}} e^{i\frac{m\mathbf{A}(\mathbf{r})+n\mathbf{A}(\mathbf{r}+\tilde{\boldsymbol{\delta}})}{m+n}\tilde{\boldsymbol{\delta}}} \right]$$
(C.103)

The current operator then reads as

$$\begin{vmatrix} \mathbf{j}(\mathbf{r}) = -\frac{\delta H}{\delta \mathbf{A}(\mathbf{r})} = -\frac{it_0}{m+n} \sum_{\tilde{\boldsymbol{\delta}}} \left( mc_{\mathbf{r}}^{\dagger} c_{\mathbf{r}+\tilde{\boldsymbol{\delta}}} + nc_{\mathbf{r}-\tilde{\boldsymbol{\delta}}}^{\dagger} c_{\mathbf{r}} \right) \tilde{\boldsymbol{\delta}} \\ + \frac{it_0}{m+n} \sum_{\tilde{\boldsymbol{\delta}}} \left( mc_{\mathbf{r}+\tilde{\boldsymbol{\delta}}}^{\dagger} c_{\mathbf{r}} + nc_{\mathbf{r}}^{\dagger} c_{\mathbf{r}-\tilde{\boldsymbol{\delta}}} \right) \tilde{\boldsymbol{\delta}}. \end{aligned}$$
(C.104)

We now see that the current operator from Eq. (C.51) is obtained by setting m = n in the previous equation, while the current from Eq. (C.64) is obtained by setting m = 0.

#### **Current Operator in Momentum Representation**

The momentum representation is obtained by using

$$\mathbf{j}(\mathbf{q}) = \sum_{\mathbf{r}} e^{-i\mathbf{q}\mathbf{r}} \mathbf{j}(\mathbf{q}), \qquad (C.105)$$

$$c_{\mathbf{r}}^{\dagger} = \frac{1}{\sqrt{N}} \sum_{\mathbf{k}} e^{-i\mathbf{k}\mathbf{r}} c_{\mathbf{k}}^{\dagger}, \qquad (C.106)$$

$$c_{\mathbf{r}} = \frac{1}{\sqrt{N}} \sum_{\mathbf{k}} e^{i\mathbf{k}\mathbf{r}} c_{\mathbf{k}}.$$
(C.107)

We get:

$$\mathbf{j}(\mathbf{q}) = \frac{it_0}{m+n} \sum_{\mathbf{k}} \sum_{\tilde{\boldsymbol{\delta}}} \left[ -me^{i(\mathbf{k}+\mathbf{q})\tilde{\boldsymbol{\delta}}} - ne^{i\mathbf{k}\tilde{\boldsymbol{\delta}}} + me^{-i\mathbf{k}\tilde{\boldsymbol{\delta}}} + ne^{-i(\mathbf{k}+\mathbf{q})\tilde{\boldsymbol{\delta}}} \right] \tilde{\boldsymbol{\delta}} c_{\mathbf{k}}^{\dagger} c_{\mathbf{k}+\mathbf{q}}.$$
(C.108)

#### **Continuity Equation in the Case of Hypercubic Lattice**

**Theorem 8.** *In the case of hypercubic lattice with nearest-neighbour hopping, the continuity equation can be written as* 

$$\frac{\partial n_{\mathbf{q}}}{\partial t} + i\mathbf{\Delta}(\mathbf{q}) \cdot \mathbf{j}_{\mathbf{q}}(t) = 0, \qquad (C.109)$$

where  $\Delta(\mathbf{q})$  is given by

$$\Delta(\mathbf{q}) = \sum_{\tilde{\boldsymbol{\delta}}} \frac{2\tilde{\boldsymbol{\delta}}}{\cot \frac{\mathbf{q}\tilde{\boldsymbol{\delta}}}{2} + i\frac{m-n}{m+n}}$$
(C.110)

while  $\tilde{\delta}$  goes over the orthonormal vectors [1, 0, 0...], [0, 1, 0...], [1, 0, 0...].

Proof. As explained in Sec. C.5, the continuity equation reads as

div 
$$\mathbf{j}_{\mathbf{r}} = -\frac{\partial n_{\mathbf{r}}(t)}{\partial t} = i[n_{\mathbf{r}}, H_{kin}].$$
 (C.111)

which can be rewritten in the Fourier space as follows

$$\mathcal{F}[\operatorname{div} \mathbf{j}_{\mathbf{r}}](\mathbf{q}) = i \sum_{\mathbf{k}} \left( \varepsilon_{\mathbf{k}+\mathbf{q}} - \varepsilon_{\mathbf{k}} \right) c_{\mathbf{k}}^{\dagger} c_{\mathbf{k}+\mathbf{q}}.$$
(C.112)

Hence, our task reduces to show that the scalar product  $i\Delta(\mathbf{q}) \cdot \mathbf{j}_{\mathbf{q}}$ , using  $\Delta(\mathbf{q})$  from Eq. (C.110) and  $\mathbf{j}_{\mathbf{q}}$  from Eq. (C.108), is equal to the right-hand side of Eq. (C.112). To do so, it turns out that it is much more convenient to rewrite  $\mathbf{j}(\mathbf{q})$  as

$$\mathbf{j}(\mathbf{q}) = t_0 \sum_{\mathbf{k}, \tilde{\delta}} \tilde{\delta} \left( \sin(\mathbf{k}\tilde{\delta}) + \sin((\mathbf{k} + \mathbf{q})\tilde{\delta}) \right) c_{\mathbf{k}}^{\dagger} c_{\mathbf{k} + \mathbf{q}} + \frac{it_0(m-n)}{m+n} \sum_{\mathbf{k}, \tilde{\delta}} \tilde{\delta} \left( \cos(\mathbf{k}\tilde{\delta}) - \cos((\mathbf{k} + \mathbf{q})\tilde{\delta}) \right) c_{\mathbf{k}}^{\dagger} c_{\mathbf{k} + \mathbf{q}}.$$
(C.113)

Now, it is straightforward to derive the following

$$i\boldsymbol{\Delta}(\mathbf{q}) \cdot \mathbf{j}_{\mathbf{q}} = it_0 \sum_{\tilde{\boldsymbol{\delta}}_1, \tilde{\boldsymbol{\delta}}_2} \frac{2\tilde{\boldsymbol{\delta}}_1 \cdot \tilde{\boldsymbol{\delta}}_2}{\cot \frac{\mathbf{q}\tilde{\boldsymbol{\delta}}_1}{2} + i\frac{m-n}{m+n}} \sum_{\mathbf{k}} \left( \sin(\mathbf{k}\tilde{\boldsymbol{\delta}}_2) + \sin((\mathbf{k}+\mathbf{q})\tilde{\boldsymbol{\delta}}_2) \right) c_{\mathbf{k}}^{\dagger} c_{\mathbf{k}+\mathbf{q}} - \frac{t_0(m-n)}{m+n} \sum_{\tilde{\boldsymbol{\delta}}_1, \tilde{\boldsymbol{\delta}}_2} \frac{2\tilde{\boldsymbol{\delta}}_1 \cdot \tilde{\boldsymbol{\delta}}_2}{\cot \frac{\mathbf{q}\tilde{\boldsymbol{\delta}}_1}{2} + i\frac{m-n}{m+n}} \sum_{\mathbf{k}} \left( \cos(\mathbf{k}\tilde{\boldsymbol{\delta}}_2) - \cos((\mathbf{k}+\mathbf{q})\tilde{\boldsymbol{\delta}}_2) \right) c_{\mathbf{k}}^{\dagger} c_{\mathbf{k}+\mathbf{q}}.$$
(C.114)

We can eliminate the sum over  $\tilde{\delta}_2$  because  $\{\tilde{\delta}\}$  forms an orthonormal set of vectors. Furthermore, using  $\sin x + \sin y = 2 \sin \left(\frac{x+y}{2}\right) \cos \left(\frac{x-y}{2}\right)$  and  $\cos x - \cos y = -2 \sin \left(\frac{x+y}{2}\right) \sin \left(\frac{x-y}{2}\right)$  we get

$$i\boldsymbol{\Delta}(\mathbf{q}) \cdot \mathbf{j}_{\mathbf{q}} = it_0 \sum_{\boldsymbol{\tilde{\delta}}, \mathbf{k}} \frac{4}{\cot \frac{\mathbf{q}\boldsymbol{\tilde{\delta}}}{2} + i\frac{m-n}{m+n}} \sin\left(\frac{2\mathbf{k}+\mathbf{q}}{2}\boldsymbol{\tilde{\delta}}\right) \cos\left(\frac{\mathbf{q}\boldsymbol{\tilde{\delta}}}{2}\right) c_{\mathbf{k}}^{\dagger} c_{\mathbf{k}+\mathbf{q}} -\frac{t_0(m-n)}{m+n} \sum_{\boldsymbol{\tilde{\delta}}, \mathbf{k}} \frac{4}{\cot \frac{\mathbf{q}\boldsymbol{\tilde{\delta}}}{2} + i\frac{m-n}{m+n}} \sin\left(\frac{2\mathbf{k}+\mathbf{q}}{2}\boldsymbol{\tilde{\delta}}\right) \sin\left(\frac{\mathbf{q}\boldsymbol{\tilde{\delta}}}{2}\right) c_{\mathbf{k}}^{\dagger} c_{\mathbf{k}+\mathbf{q}}.$$
 (C.115)

This can be further simplified as

$$i\mathbf{\Delta}(\mathbf{q}) \cdot \mathbf{j}_{\mathbf{q}} = 4it_0 \sum_{\mathbf{k},\tilde{\delta}} \sin\left(\frac{2\mathbf{k} + \mathbf{q}}{2}\tilde{\delta}\right) \sin\left(\frac{\mathbf{q}\tilde{\delta}}{2}\right) c_{\mathbf{k}}^{\dagger} c_{\mathbf{k}+\mathbf{q}}.$$
 (C.116)

This is equal to  $\mathcal{F}[\operatorname{div} \mathbf{j}_{\mathbf{r}}](\mathbf{q})$ , as seen from Eqs. (C.112) and (C.96). This completes our proof.  $\Box$ 

# C.7 Some Properties of the (Paramagnetic) Current Operator

#### **Compact Notation for all (Paramagnetic) Current Operators**

One universal property for the paramagnetic currents in Eqs. (C.26), (C.50), (C.61) and (C.108) is the fact that all of them can be written in the form:

$$j_i(\mathbf{q}) = \sum_{\mathbf{k}} c_{\mathbf{k}}^{\dagger} \gamma_i(\mathbf{k} + \mathbf{q}, \mathbf{k}) c_{\mathbf{k} + \mathbf{q}}, \qquad (C.117)$$

where

$$\gamma_i(\mathbf{k} + \mathbf{q}, \mathbf{k}) = \frac{it_0}{m+n} \sum_{\tilde{\delta}} \left[ -me^{i(\mathbf{k} + \mathbf{q})\tilde{\delta}} - ne^{i\mathbf{k}\tilde{\delta}} + me^{-i\mathbf{k}\tilde{\delta}} + ne^{-i(\mathbf{k} + \mathbf{q})\tilde{\delta}} \right] \tilde{\delta}, \quad (C.118)$$

in the case of a lattice, while in the continuum

$$\gamma_i(\mathbf{k} + \mathbf{q}, \mathbf{k}) = \frac{1}{m_0} \left( \mathbf{k} + \frac{\mathbf{q}}{2}, \right)$$
(C.119)

where  $m_0$  is the mass of the electron. Furthermore, even the density operator is of that form

$$n(\mathbf{q}) = \sum_{\mathbf{r}} e^{-i\mathbf{q}\mathbf{r}} c_{\mathbf{r}}^{\dagger} c_{\mathbf{r}} = \frac{1}{N} \sum_{\mathbf{r},\mathbf{k}_{1},\mathbf{k}_{2}} e^{-i\mathbf{r}(\mathbf{q}+\mathbf{k}_{1}-\mathbf{k}_{2})} c_{\mathbf{k}_{1}}^{\dagger} c_{\mathbf{k}_{2}} = \sum_{\mathbf{k}} c_{\mathbf{k}}^{\dagger} c_{\mathbf{k}+\mathbf{q}}.$$
 (C.120)

This motivates the introduction of 4-vector notation, with  $j^0(\mathbf{q}) = n(\mathbf{q}) \gamma^0(\mathbf{k} + \mathbf{q}, \mathbf{k}) = 1$ , and metric  $\eta = [-1, 1, 1, 1]$ 

$$j^{\mu}(\mathbf{q}) = \sum_{\mathbf{k}} c^{\dagger}_{\mathbf{k}} \gamma^{\mu}(\mathbf{k} + \mathbf{q}, \mathbf{k}) c_{\mathbf{k} + \mathbf{q}}.$$
(C.121)

In general, we see that  $\gamma^{\mu}$  satisfies

$$\gamma^{\mu}(\mathbf{k} + \mathbf{q}, \mathbf{k}) = \gamma^{\mu}(\mathbf{k}, \mathbf{k} + \mathbf{q})^{*}.$$
(C.122)

Furthermore, we can also state the continuity equation in the 4-vector notation, which is valid both for a continuum and on a lattice

$$\Delta^{\mu}(q)j_{\mu}(q) = 0, \qquad (C.123)$$

where we used the 4-momentum q. The zeroth component of  $\Delta^{\mu}(q)$  is given by

$$\Delta^0(q) = q^0 \tag{C.124}$$

while other three components correspond to  $\Delta^{i}(\mathbf{q})$  from Eq. (C.110).

**Remark 47.** In the real space formulation,  $q^0 = \omega_q$ , while  $q^0 = i\omega_q$  in the Matsubara space.

#### Ward Identity for the Special case of a Free Theory

From Eqs. (C.98) and (C.99) we can easily derive one of the special cases of the Ward identity:

$$\Delta^{\mu}(q)\gamma_{\mu}(k+q,k) = \varepsilon_{\mathbf{k}+\mathbf{q}} - \varepsilon_{\mathbf{k}} - q^0 = G(k)^{-1} - G(k+q)^{-1}.$$
 (C.125)

# $\mathcal{D}$

# Using Continued Fraction Expansion for Representing Diagonal Elements of the Inverse of Tridiagonal Matrix

# **D.1** Statement of the Problem and Introduction of Notation

**Definition 1.** A matrix is tridiagonal if the only non-zero elements are the ones that are located on its main diagonal and two of diagonals

$$M = \begin{bmatrix} a_0 & b_1 & 0 & 0 & 0 & \dots \\ b_1 & a_1 & b_2 & 0 & 0 & \dots \\ 0 & b_2 & a_2 & b_3 & 0 & \dots \\ 0 & 0 & b_3 & a_3 & b_4 & \dots \\ \vdots & \vdots & \vdots & \vdots & \vdots & \ddots \end{bmatrix}$$
(D.1)

**Remark 48.** We use the convention in which the indices of  $N \times N$  matrix are going from  $i = 0 \dots N-1$ .

Our task is to show how can the elements  $(M^{-1})_{nn}$  be expressed in terms of the continued fraction expansion. From the standard linear algebra course, we know that

$$(M^{-1})_{nn} = \frac{\overline{M}_n^n}{\det(M)},\tag{D.2}$$

where  $\overline{M}_{n}^{n}$  is the determinant of the matrix obtained by deleting the *n*-th row and *n*-th column of matrix M. However,  $\overline{M}_{n}^{n}$  is the determinant of another tridiagonal matrix. Before calculating these quantities, we introduce a notation that will make our formulas more compact. Hence, we define

**Definition 2.** Minor of the second kind  $\overline{M}_{j_1j_2...}^{i_1i_2...}$  is a determinant of matrix that is obtained by deleting rows  $i_1, i_2...$  and columns  $j_1, j_2...$  from a square matrix M.

#### **Definition 3.** Let:

$$D_0 \equiv \det(M) \tag{D.3a}$$

$$D_1 \equiv \overline{M}_0^0 \tag{D.3b}$$

$$D_2 \equiv \overline{M}_{01}^{01} \tag{D.3c}$$

:  
$$D_n \equiv \overline{M}_{01\dots n-1}^{01\dots n-1} \tag{D.3d}$$

**Definition 4.** Let M be a square matrix, while  $i_1, i_2 \dots i_n$  and  $j_1, j_2 \dots j_n$  are the indices that denote rows and columns, respectively. Then, a minor of the first kind  $M^{i_1i_2\dots i_n}_{j_1j_2\dots j_n}$  represents a determinant of a  $n \times n$  matrix, which is obtained by extracting the elements of M which are situated at the intersection of rows  $i_1, i_2 \dots$  and columns  $j_1, j_2 \dots$ .

For example,  $M_{j}^{i}$  is equal to the element of matrix M that is situated at *i*-th row and *j*-th column. On the other hand,  $\widetilde{M}_{j_{1}j_{2}}^{i_{1}i_{2}}$  is a determinant of  $2 \times 2$  matrix. Let us now create a definition, analogous to Def. 3, only this time for the minors of the first kind.

**Definition 5.** *Let:* 

$$\tilde{D}_0 \equiv 1$$
 (D.4a)

$$\widetilde{D}_1 \equiv \widetilde{M}^0_{\ 0} \tag{D.4b}$$

$$\widetilde{D}_2 \equiv \widetilde{M}^{01}_{\ 01} \tag{D.4c}$$

$$\widetilde{D}_n \equiv \widetilde{M}^{01\dots n-1}_{01\dots n-1}$$
(D.4d)

for arbitrary positive n. If n < 0, then  $\widetilde{D}_n \equiv 0$ .

# **D.2** Some Useful Identities

As we already noted,  $(M^{-1})_{nn}$  can be evaluated using the Eq. (D.2), which, using our new notation, can be expressed as follows

$$(M^{-1})_{nn} = \frac{\overline{M}_n^n}{D_0},\tag{D.5}$$

To calculate this, we follow a four-step process:

- 1. Express  $\overline{M}_{n}^{n}$  in terms of  $D_{n}$  and  $\widetilde{D}_{n}$ .
- 2. Derive the recurrence relation for  $D_n$ .
- 3. Derive the recurrence relation for  $D_n$ .
- 4. Express  $D_0$  in terms of  $D_n$  and  $\tilde{D}_n$ .

Let us do this step by step.

# **Expressing** $\overline{M}_{n}^{n}$ in terms of $D_{n}$ and $\widetilde{D}_{n}$ .

Using the fact that the determinant of the block diagonal matrix is simply given by the product of the determinants of each block, we see that

# **Recurrence Relation for** $D_n$

Let us first start from  $D_0$ , and expand this matrix along the i = 0 column

$$D_{0} = \begin{vmatrix} a_{0} & b_{1} & 0 & 0 & \cdots \\ b_{1} & a_{1} & b_{2} & 0 & \cdots \\ 0 & b_{2} & a_{2} & b_{3} & \cdots \\ \vdots & \vdots & \vdots & \vdots & \ddots \end{vmatrix} = a_{0}D_{1} - b_{1} \begin{vmatrix} b_{1} & 0 & 0 & 0 & \cdots \\ b_{2} & a_{2} & b_{3} & 0 & \cdots \\ 0 & b_{3} & a_{3} & b_{4} & \cdots \\ \vdots & \vdots & \vdots & \vdots & \ddots \end{vmatrix} = a_{0}D_{1} - b_{1}^{2}D_{2}.$$
(D.7)

However, since  $D_n$  has the same form as  $D_0$ , we can immediately conclude that

$$D_n = a_n D_{n+1} - b_{n+1}^2 D_{n+2}.$$
 (D.8)

# **Recurrence Relation for** $\widetilde{D}_n$

Let us expand  $\widetilde{D}_n$  along the last row

$$\widetilde{D}_{n} = \begin{vmatrix} a_{0} & b_{1} & 0 & \cdots & 0 & 0 & 0 \\ b_{1} & a_{1} & b_{2} & \cdots & 0 & 0 & 0 \\ 0 & b_{2} & a_{2} & \cdots & 0 & 0 & 0 \\ \vdots & \vdots & \vdots & \vdots & \vdots & \vdots & \vdots \\ 0 & 0 & 0 & \cdots & b_{n-2} & a_{n-2} & b_{n-1} \\ 0 & 0 & 0 & \cdots & 0 & b_{n-1} & a_{n-1} \end{vmatrix} = a_{n-1}\widetilde{D}_{n-1}$$

$$-b_{n-1} \begin{vmatrix} a_{0} & b_{1} & 0 & \cdots & 0 & 0 & 0 \\ b_{1} & a_{1} & b_{2} & \cdots & 0 & 0 & 0 \\ 0 & b_{2} & a_{2} & \cdots & 0 & 0 & 0 \\ \vdots & \vdots & \vdots & \vdots & \vdots & \vdots & \vdots \\ 0 & 0 & 0 & \cdots & b_{n-3} & a_{n-3} & b_{n-2} \\ 0 & 0 & 0 & \cdots & 0 & 0 & b_{n-1} \end{vmatrix} = a_{n-1}\widetilde{D}_{n-1} - b_{n-1}^{2}\widetilde{D}_{n-2}.$$
(D.9)

# **Expressing** $D_0$ in terms of $D_n$ and $\widetilde{D}_n$

**Theorem 9.** For  $n \ge 0$ , it holds that

$$D_0 = D_n \tilde{D}_n - b_n^2 \tilde{D}_{n-1} D_{n+1}.$$
 (D.10)

*Proof.* Let us prove this using the method of induction. We start with the base case (n = 0). This is trivial, since  $\tilde{D}_0 = 1$  and  $\tilde{D}_{-1} = 0$ . Now, we proceed by assuming that Eq. (D.10) holds for n, and try to prove that it holds for n + 1. We will do this using the recurrence relations in Eqs. (D.8) and (D.9)

$$D_{0} = \widetilde{D}_{n}D_{n} - b_{n}^{2}\widetilde{D}_{n-1}D_{n+1}$$

$$= \widetilde{D}_{n}D_{n} - b_{n}^{2}\widetilde{D}_{n-1}\frac{D_{n} + b_{n+1}^{2}D_{n+2}}{a_{n}}$$

$$= \widetilde{D}_{n}\left(D_{n} + b_{n+1}^{2}D_{n+2}\right) - b_{n+1}^{2}\widetilde{D}_{n}D_{n+2} - \frac{b_{n}^{2}}{a_{n}}\widetilde{D}_{n-1}\left(D_{n} + b_{n+1}^{2}D_{n+2}\right)$$

$$= \left(a_{n}\widetilde{D}_{n} - b_{n}^{2}\widetilde{D}_{n-1}\right)\frac{D_{n} + b_{n+1}^{2}D_{n+2}}{a_{n}} - b_{n+1}^{2}\widetilde{D}_{n}D_{n+2}$$

$$= D_{n+1}\widetilde{D}_{n+1} - b_{n+1}^{2}\widetilde{D}_{n}D_{n+2}.$$
(D.11)

We obtained that Eq. (D.10) holds for n + 1. Thus, this completes the proof.

# **D.3** Evaluation of $(M^{-1})_{nn}$ for Arbitrary n

Now, we finally have everything we need (see Eqs. (D.5), (D.6), (D.8), (D.9), and (D.10)) to derive analytical expression for  $(M^{-1})_{nn}$ , in terms of the continued fraction expansion

$$(M^{-1})_{nn} = \frac{\overline{M}_{n}^{n}}{D_{0}} = \frac{\widetilde{D}_{n}D_{n+1}}{\widetilde{D}_{n}D_{n} - b_{n}^{2}\widetilde{D}_{n-1}D_{n+1}} = \frac{1}{\frac{D_{n}}{D_{n+1}} - b_{n}^{2}\frac{\widetilde{D}_{n-1}}{\widetilde{D}_{n}}}$$

$$= \frac{1}{\frac{a_{n}D_{n+1} - b_{n+1}^{2}D_{n+2}}{D_{n+1}} - b_{n}^{2}\frac{\widetilde{D}_{n-1}}{a_{n-1}\widetilde{D}_{n-1} - b_{n-1}^{2}}}$$

$$= \frac{1}{a_{n} - b_{n+1}^{2}\frac{D_{n+2}}{a_{n+1}D_{n+2} - b_{n+2}^{2}D_{n+3}} - \frac{b_{n}^{2}}{a_{n-1} - b_{n-1}^{2}\frac{\widetilde{D}_{n-2}}{a_{n-2}\widetilde{D}_{n-2} - b_{n-3}^{2}}}$$

$$= \frac{1}{a_{n} - \frac{b_{n+1}^{2}}{a_{n+1} - \frac{b_{n+2}^{2}}{a_{n+2} - \frac{b_{n+3}}{a_{n+1}}}} - \frac{b_{n}^{2}}{a_{n-1} - \frac{b_{n-1}^{2}}{a_{n-2} - \frac{b_{n-2}^{2}}{a_{n-2} - \frac{b_{n-3}^{2}}{a_{n-2} - \frac{b_{n-3}^{2}}{a_{n-3} - \frac{b_{n-3}^{2}}{a_{n-3} - \frac{b_{n-3}^{2}}{a_{n-3} - \frac{b_{n-3}^{2}}{a_{n-2} - \frac{b_{n-3}^{2}}{a_{n-3} - \frac{b_{n-3}^{2}}{a_{n-2} - \frac{b_{n-3}^{2}}{a_{n-3} - \frac{b_{n-3}^{2}}{a$$

As we see, there are two continued fractions in the denominator. In the first, the index keeps increasing, so it is infinite in the case when the matrix M is also infinite. The second continued fraction is always finite.

E

# **Some General Operator Identities**

In order to make the subsequent equations shorter, it is useful to introduce the following notation

$$\widetilde{G} = G(i\nu_n = 0) = \int_0^\beta d\tau G(-i\tau), \qquad (E.1)$$

where  $G(-i\tau)$  is an arbitrary operator in imaginary time  $\tau = it$ . Now we can formulate **Theorem 10** (Kubo identity). Let G be an arbitrary operator and  $\bar{\rho}_0$  the density matrix. Then

$$[G,\bar{\rho}_0] = -i\bar{\rho}_0\tilde{G}.$$
(E.2)

Proof.

$$\begin{aligned} [G,\bar{\rho}_0] &= \frac{1}{\mathcal{Z}}[G,e^{-\beta H}] = \frac{1}{\mathcal{Z}} \left( Ge^{-\beta H} - e^{-\beta H}G \right) = \frac{e^{-\beta H}}{\mathcal{Z}} \left( e^{\beta H}Ge^{-\beta H} - G \right) \\ &= \bar{\rho}_0 \left( G(-i\beta) - G(0) \right) = \bar{\rho}_0 \int_0^\beta d\tau \frac{\partial}{\partial \tau} G(-i\tau) = -i\bar{\rho}_0 \int_0^\beta d\tau \dot{G}(-i\tau) \\ &= -i\bar{\rho}_0 \widetilde{\dot{G}}. \end{aligned}$$
(E.3)

Another useful identity can be formulated as follows

**Theorem 11.** Let  $G_1$  and  $G_2$  be arbitrary operators. Then

$$\langle \widetilde{G}_1 G_2 \rangle_0 = \langle \widetilde{G}_2 G_1 \rangle_0,$$
 (E.4)

where the expectation value is defined as  $\langle G \rangle_0 = \text{Tr}\{\bar{\rho}_0 G\}.$ 

Proof. Starting from

$$\langle \widetilde{G}_1 G_2 \rangle_0 \stackrel{\text{(E.1)}}{=} \int_0^\beta d\tau \langle G_1(-i\tau) G_2 \rangle_0 \stackrel{\lambda=\beta-\tau}{=} \int_0^\beta d\lambda \operatorname{Tr} \left[ \frac{e^{-\beta H}}{\mathcal{Z}} e^{iH(i\lambda-i\beta)} G_1 e^{-iH(i\lambda-i\beta)} G_2 \right], \quad \text{(E.5)}$$

and using the cyclic property of the trace, we obtain

$$\langle \widetilde{G}_1 G_2 \rangle_0 = \int_0^\beta d\lambda \operatorname{Tr} \left[ \frac{e^{-\beta H}}{\mathcal{Z}} G_2 e^{-H\lambda} G_1 e^{H\lambda} = \right] = \int_0^\beta d\lambda \operatorname{Tr} \left[ \bar{\rho}_0 e^{H\lambda} G_2 e^{-H\lambda} G_1 \right]$$
$$= \int_0^\beta d\lambda \langle G_2(-i\lambda) G_1 \rangle_0 = \langle \widetilde{G}_2 G_1 \rangle_0.$$
(E.6)

# **Spectral Representation**

**Definition 6.** Spectral density  $J_{AB}(\omega)$  of the correlation function  $\langle AB(t) \rangle_0$  is defined such that it satisfies

$$\langle AB(t)\rangle_0 = \int_{-\infty}^{\infty} \frac{d\omega}{2\pi} J_{AB}(\omega) e^{-i\omega t}.$$
 (E.7)

Equivalently,  $J_{AB}(\omega)$  could also be defined as

$$J_{AB}(\omega) = \int_{-\infty}^{\infty} dt e^{i\omega t} \langle AB(t) \rangle_0, \qquad (E.8)$$

which is just an inverse Fourier transform of Eq. (E.7). Now, the fluctuation-dissipation theorem can be formulated as follows

#### Theorem 12.

$$\langle B(t)A\rangle_0 = \int_{-\infty}^{\infty} \frac{d\omega}{2\pi} J_{AB}(\omega) e^{\beta\omega} e^{-i\omega t}.$$
 (E.9)

Proof.

$$\langle B(t)A\rangle_{0} = \frac{1}{\mathcal{Z}} \operatorname{Tr} \left[ e^{-\beta H} e^{itH} B e^{-itH} A \right] = \frac{1}{\mathcal{Z}} \operatorname{Tr} \left[ e^{i(t+i\beta)H} B e^{-i(t+i\beta)H} e^{-\beta H} A \right]$$
$$= \langle AB(t+i\beta)\rangle_{0} \stackrel{(E.7)}{=} \int_{-\infty}^{\infty} \frac{d\omega}{2\pi} J_{AB}(\omega) e^{-i\omega(t+i\beta)}.$$
(E.10)

# F

# **Spectral Sum Rules: Numerical DMFT vs Analytical Results**

Here, we numerically calculate the spectral sum rules from the DMFT, in a wide range of parameter regimes, and compare them to the predictions of the exact expressions from Eq. (2.15) of Part II. The results are shown in Tables F.1–F.17. We see that there is a remarkable agreement in all the regimes we examined, which span from weak to strong coupling and from low to high temperatures. This is just another demonstration of the quality of the DMFT results.

5	T =	= 0.3	T = 0.5		T = 0.7	
n	Exact	DMFT	Exact	DMFT	Exact	DMFT
0	$1.00 \times 10^{0}$					
1	$-2.00 \times 10^{0}$					
2	$5.07 \times 10^{0}$	$5.06 \times 10^0$	$5.31 \times 10^{0}$	$5.31 \times 10^0$	$5.63 \times 10^{0}$	$5.63 \times 10^0$
3	$-1.13 \times 10^{1}$	$-1.13 \times 10^{1}$	$-1.22 \times 10^1$	$-1.22 \times 10^{1}$	$-1.35 \times 10^{1}$	$-1.35 \times 10^{1}$
4	$3.16 \times 10^1$	$3.15 \times 10^1$	$3.69 \times 10^1$	$3.69 \times 10^1$	$4.44 \times 10^{1}$	$4.44 \times 10^1$
5	$-6.57 \times 10^{1}$	$-6.55 \times 10^{1}$	$-8.18 \times 10^{1}$	$-8.18 \times 10^{1}$	$-1.06 \times 10^{2}$	$-1.06 \times 10^{2}$
6	$2.24 \times 10^{2}$	$2.23 \times 10^{2}$	$3.07 \times 10^{2}$	$3.07 \times 10^{2}$	$4.43 \times 10^{2}$	$4.43 \times 10^{2}$
7	$-3.18 \times 10^{2}$	$-3.14 \times 10^{2}$	$-5.10 \times 10^{2}$	$-5.07 \times 10^{2}$	$-8.50 \times 10^{2}$	$-8.45 \times 10^{2}$
8	$2.07 \times 10^3$	$2.07 \times 10^3$	$3.40 \times 10^{3}$	$3.40 \times 10^3$	$5.95 \times 10^3$	$5.96 \times 10^{3}$
	T	1.0	T	2.0	T	2.0
0		= 1.0		= 2.0		= 3.0
0	$1.00 \times 10^{0}$					
1	$-2.00 \times 10^{0}$ $6.16 \times 10^{0}$	$-2.00 \times 10^{0}$ $6.16 \times 10^{0}$	$-2.00 \times 10^{0}$ $8.08 \times 10^{0}$	$-2.00 \times 10^{0}$ $8.08 \times 10^{0}$	$-2.00 \times 10^{0}$ $1.01 \times 10^{1}$	$-2.00 \times 10^{0}$ $1.01 \times 10^{1}$
2 3	$-1.57 \times 10^{10}$	$-1.57 \times 10^{10}$	$-2.33 \times 10^{10}$	$-2.33 \times 10^{10}$	$-3.12 \times 10^{1}$	$-3.12 \times 10^{1}$
3 4	$-1.57 \times 10$ $5.85 \times 10^{1}$	$-1.57 \times 10$ $5.85 \times 10^{1}$	$-2.53 \times 10$ $1.23 \times 10^2$	$-2.53 \times 10$ $1.23 \times 10^2$	$-3.12 \times 10$ $2.13 \times 10^2$	$-5.12 \times 10$ $2.13 \times 10^2$
4 5	$-1.52 \times 10^2$	$-1.52 \times 10^2$	$-3.85 \times 10^{2}$	$-3.85 \times 10^{2}$	$-7.32 \times 10^{2}$	$-7.32 \times 10^{2}$
6	$-1.52 \times 10$ $7.42 \times 10^2$	$-1.52 \times 10$ $7.42 \times 10^2$	$-3.85 \times 10$ $2.76 \times 10^{3}$	$-3.85 \times 10$ $2.76 \times 10^{3}$	$-7.32 \times 10$ $6.87 \times 10^{3}$	$-7.52 \times 10$ $6.87 \times 10^{3}$
7	$-1.67 \times 10^{3}$	$-1.66 \times 10^{3}$	$-8.17 \times 10^{3}$	$-8.14 \times 10^{3}$	$-2.31 \times 10^4$	$-2.30 \times 10^4$
8	$-1.07 \times 10$ $1.29 \times 10^4$	$-1.00 \times 10$ $1.29 \times 10^4$	$-8.17 \times 10$ $8.63 \times 10^4$	$-8.14 \times 10$ $8.62 \times 10^4$	$-2.31 \times 10$ $3.11 \times 10^5$	$-2.30 \times 10$ $3.11 \times 10^5$
	1.23 × 10	1.23 × 10	0.03 × 10	0.02 × 10	5.11 × 10	5.11 × 10
	T =	= 5.0	T =	= 7.0	T =	= 10.0
0	$1.00 \times 10^0$	$1.00 \times 10^{0}$	$1.00 \times 10^0$	$1.00 \times 10^0$	$1.00 \times 10^0$	$1.00 \times 10^0$
1	$-2.00 \times 10^{0}$	$-2.00 \times 10^{0}$	$-2.00 \times 10^{0}$	$-2.00 \times 10^0$	$-2.00 \times 10^{0}$	$-2.00 \times 10^{0}$
2	$1.40 \times 10^1$	$1.40 \times 10^1$	$1.80 \times 10^1$	$1.80  imes 10^1$	$2.40 \times 10^1$	$2.40 \times 10^1$
3	$-4.71 \times 10^1$	$-4.71 \times 10^1$	$-6.31 \times 10^1$	$-6.31\times10^{1}$	$-8.71 \times 10^1$	$-8.71 \times 10^1$
4	$4.64 \times 10^2$	$4.64 \times 10^2$	$8.12 \times 10^2$	$8.12 \times 10^2$	$1.51 \times 10^3$	$1.51 \times 10^3$
5	$-1.76 \times 10^3$	$-1.76 \times 10^3$	$-3.24 \times 10^3$	$-3.24\times10^3$	$-6.30 \times 10^3$	$-6.30 \times 10^3$
6	$2.42 \times 10^4$	$2.42 \times 10^4$	$5.86 \times 10^4$	$5.86 \times 10^4$	$1.55 \times 10^5$	$1.55 \times 10^5$
7	$-9.19  imes 10^4$	$-9.17  imes 10^4$	$-2.36\times10^5$	$-2.35\times10^5$	$-6.53 imes10^5$	$-6.52  imes 10^5$
8	$1.78 \times 10^6$	$1.78 \times 10^6$	$5.95 \times 10^6$	$5.95 \times 10^6$	$2.22 \times 10^7$	$2.22 \times 10^7$

**Table F.1:** Spectral sum rules for  $\omega_0 = 1.0, g = 1.0$  at different temperatures.

	T =	= 0.3	T =	= 0.5	T =	= 1.0
n	Exact	DMFT	Exact	DMFT	Exact	DMFT
0	$1.00 \times 10^{0}$	$1.00 \times 10^{0}$				
1	$-2.00 \times 10^0$	$-2.00 \times 10^{0}$	$-2.00 \times 10^{0}$	$-2.00 \times 10^0$	$-2.00 \times 10^{0}$	$-2.00 \times 10^0$
2	$6.15 \times 10^{0}$	$6.15 \times 10^0$	$6.63 \times 10^0$	$6.63 \times 10^0$	$8.33 \times 10^{0}$	$8.33 \times 10^0$
3	$-1.46 \times 10^1$	$-1.46 \times 10^1$	$-1.65 \times 10^1$	$-1.65 \times 10^1$	$-2.33 \times 10^1$	$-2.33 \times 10^1$
4	$5.41 \times 10^1$	$5.41 \times 10^1$	$6.81 \times 10^1$	$6.81 \times 10^1$	$1.29 \times 10^2$	$1.29 \times 10^2$
5	$-1.10 \times 10^2$	$-1.10 \times 10^2$	$-1.54\times10^2$	$-1.54 \times 10^2$	$-3.60 \times 10^2$	$-3.60 \times 10^2$
6	$6.07  imes 10^2$	$6.08 \times 10^2$	$9.38  imes 10^2$	$9.38 \times 10^2$	$2.92 \times 10^3$	$2.92 \times 10^3$
7	$-4.07 \times 10^2$	$-3.99 \times 10^2$	$-1.06 \times 10^3$	$-1.05 \times 10^3$	$-6.11 \times 10^3$	$-6.07 \times 10^3$
8	$1.03 \times 10^4$	$1.03 \times 10^4$	$1.89  imes 10^4$	$1.89  imes 10^4$	$9.41 \times 10^4$	$9.41 \times 10^4$
	T =	= 3.0	T = 5.0		T = 10.0	
0	$1.00 \times 10^0$	$1.00 \times 10^0$				
1	$-2.00 \times 10^{0}$	$-2.00 \times 10^0$				
2	$1.61 \times 10^1$	$1.61  imes 10^1$	$2.41 \times 10^1$	$2.41 \times 10^1$	$4.40 \times 10^1$	$4.40  imes 10^1$
3	$-5.44  imes 10^1$	$-5.44  imes 10^1$	$-8.63 imes10^1$	$-8.63 imes10^1$	$-1.66 imes10^2$	$-1.66  imes 10^2$
4	$6.30 \times 10^2$	$6.30 \times 10^2$	$1.52 \times 10^3$	$1.52 \times 10^3$	$5.42 \times 10^3$	$5.42 \times 10^3$
5	$-2.34 \times 10^3$	$-2.34 \times 10^3$	$-6.11 \times 10^3$	$-6.11 \times 10^3$	$-2.34 \times 10^4$	$-2.34\times10^4$
6	$3.91 \times 10^4$	$3.91 \times 10^4$	$1.55 \times 10^5$	$1.55 \times 10^5$	$1.09 \times 10^6$	$1.09 \times 10^6$
7	$-1.36 \times 10^5$	$-1.36 \times 10^5$	$-6.09\times10^5$	$-6.08\times10^5$	$-4.74 \times 10^6$	$-4.74  imes 10^6$
8	$3.42 \times 10^6$	$3.42 \times 10^6$	$2.22 \times 10^7$	$2.22 \times 10^7$	$3.10 \times 10^8$	$3.10 \times 10^8$

**Table F.2:** Sum rules for  $\omega_0 = 1, g = \sqrt{2}$  at different temperatures.

Table F.3: Sum rules for  $\omega_0 = 1, g = 0.5$  at different temperatures.

	T =	= 0.3	<i>T</i> =	= 0.5	<i>T</i> =	= 0.7
n	Exact	DMFT	Exact	DMFT	Exact	DMFT
0	$1.00 \times 10^{0}$	$1.00 \times 10^0$				
1	$-2.00 \times 10^{0}$	$-2.00 \times 10^{0}$	$-2.00 \times 10^0$	$-2.00 \times 10^{0}$	$-2.00 \times 10^0$	$-2.00  imes 10^{0}$
2	$4.27 \times 10^{0}$	$4.27 \times 10^{0}$	$4.33 \times 10^{0}$	$4.33 \times 10^{0}$	$4.41 \times 10^{0}$	$4.41 \times 10^0$
3	$-8.82 \times 10^{0}$	$-8.82 \times 10^{0}$	$-9.06 \times 10^0$	$-9.06 \times 10^{0}$	$-9.38 \times 10^0$	$-9.38 \times 10^{0}$
4	$1.92 \times 10^1$	$1.92 \times 10^1$	$2.02 \times 10^1$	$2.02 \times 10^1$	$2.16 \times 10^1$	$2.16 \times 10^1$
5	$-3.94 \times 10^1$	$-3.94 \times 10^1$	$-4.24 \times 10^1$	$-4.24\times10^{1}$	$-4.65  imes 10^1$	$-4.65 \times 10^1$
6	$8.90 \times 10^1$	$8.90 \times 10^1$	$9.96 \times 10^1$	$9.96  imes 10^1$	$1.15 \times 10^2$	$1.15 \times 10^2$
7	$-1.74 \times 10^2$	$-1.74 \times 10^2$	$-2.02 \times 10^2$	$-2.02  imes 10^2$	$-2.43 \times 10^2$	$-2.42\times10^2$
8	$4.33 \times 10^2$	$4.33 \times 10^2$	$5.33  imes 10^2$	$5.33  imes 10^2$	$6.86  imes 10^2$	$6.86  imes 10^2$
			_			
	T =	= 1.0	T = 3.0		T = 5.0	
0	$1.00 \times 10^{0}$	$1.00 \times 10^0$		$1.00 \times 10^0$	$1.00 \times 10^0$	$1.00 \times 10^0$
1	$-2.00 \times 10^{0}$	$-2.00 \times 10^{0}$	$-2.00 \times 10^{0}$	$-2.00 \times 10^0$	$-2.00 \times 10^{0}$	$-2.00 \times 10^0$
2	$4.54 \times 10^{0}$	$4.54 \times 10^{0}$	$5.51 \times 10^0$	$5.51 \times 10^{0}$	$6.51 \times 10^0$	$6.51 \times 10^0$
3	$-9.91 \times 10^{0}$	$-9.91 \times 10^{0}$	$-1.38 \times 10^1$	$-1.38 \times 10^1$	$-1.78 \times 10^1$	$-1.78 \times 10^1$
4	$2.40 \times 10^1$	$2.40 \times 10^1$	$4.46 \times 10^1$	$4.46 \times 10^1$	$7.15 \times 10^1$	$7.15 \times 10^1$
5	$-5.38 \times 10^1$	$-5.38 \times 10^1$	$-1.22 \times 10^2$	$-1.22 \times 10^2$	$-2.19 \times 10^2$	$-2.19 \times 10^2$
6	$1.43 \times 10^2$	$1.43 \times 10^2$		$4.75 \times 10^2$	$1.11 \times 10^3$	$1.11 \times 10^3$
7	$-3.21 \times 10^2$	$-3.20 \times 10^2$	$-1.37 \times 10^3$	$-1.36 \times 10^3$	$-3.59 \times 10^3$	$-3.58 \times 10^3$
8	$1.00 \times 10^3$	$1.00 \times 10^3$	$6.73 \times 10^3$	$6.72 \times 10^3$	$2.35\times10^4$	$2.35  imes 10^4$

	T =	= 0.3	T =	= 0.7	T = 1.0	
n	Exact	DMFT	Exact	DMFT	Exact	DMFT
0	$1.00 \times 10^{0}$					
1	$-2.00 \times 10^0$	$-2.01 \times 10^{0}$	$-2.00 \times 10^{0}$	$-2.00 \times 10^{0}$	$-2.00 \times 10^{0}$	$-2.00 \times 10^{0}$
2	$4.60 \times 10^{0}$	$4.62 \times 10^0$	$4.92 \times 10^{0}$	$4.92 \times 10^{0}$	$5.22 \times 10^{0}$	$5.22 \times 10^0$
3	$-9.85 \times 10^0$	$-9.88 \times 10^{0}$	$-1.11 \times 10^1$	$-1.11 \times 10^1$	$-1.23 \times 10^1$	$-1.23 \times 10^1$
4	$2.39 \times 10^1$	$2.40 \times 10^1$	$3.00 \times 10^1$	$3.00 \times 10^1$	$3.65 \times 10^1$	$3.65  imes 10^1$
5	$-4.96  imes 10^1$	$-4.97 \times 10^1$	$-6.83  imes 10^1$	$-6.83 \times 10^1$	$-8.88 \times 10^1$	$-8.88 \times 10^1$
6	$1.33 \times 10^2$	$1.33 \times 10^2$	$2.14\times10^2$	$2.14 \times 10^2$	$3.15 \times 10^2$	$3.15 \times 10^2$
7	$-2.36 imes10^2$	$-2.36 imes10^2$	$-4.45\times10^2$	$-4.43  imes 10^2$	$-7.25  imes 10^2$	$-7.22\times10^2$
8	$8.52  imes 10^2$	$8.56  imes 10^2$	$1.91 \times 10^3$	$1.91 \times 10^3$	$3.52  imes 10^3$	$3.52  imes 10^3$
	T =	= 3.0	T = 5.0		T = 10.0	
0	$1.00 \times 10^{0}$	$1.00 \times 10^{0}$	$1.00 \times 10^{0}$	$1.00 \times 10^0$	$1.00 \times 10^0$	$1.00 \times 10^{0}$
1	$-2.00 \times 10^{0}$	$-2.00 \times 10^{0}$	$-2.00 \times 10^{0}$	$-2.00 \times 10^0$	$-2.00 \times 10^{0}$	$-2.00 \times 10^{0}$
2	$7.41 \times 10^{0}$	$7.41 \times 10^0$	$9.64 \times 10^0$	$9.64 \times 10^{0}$	$1.53  imes 10^1$	$1.53  imes 10^1$
3	$-2.11 \times 10^1$	$-2.11 \times 10^1$	$-3.00 \times 10^1$	$-3.00 \times 10^1$	$-5.25 \times 10^1$	$-5.25 \times 10^1$
4	$9.97 \times 10^1$	$9.97 \times 10^1$	$1.94 \times 10^2$	$1.94 \times 10^2$	$5.63  imes 10^2$	$5.63  imes 10^2$
5	$-3.14 \times 10^2$	$-3.14 \times 10^2$	$-6.84 \times 10^2$	$-6.84 \times 10^2$	$-2.23 \times 10^3$	$-2.23 \times 10^3$
6	$1.94 \times 10^3$	$1.94 \times 10^3$	$5.93 \times 10^3$	$5.93 \times 10^3$	$3.30 \times 10^4$	$3.30 \times 10^4$
7	$-6.19 \times 10^3$	$-6.17 \times 10^3$	$-2.14 \times 10^4$	$-2.13 \times 10^4$	$-1.34 \times 10^5$	$-1.34 \times 10^5$
8	$5.25 \times 10^4$	$5.25 \times 10^4$	$2.55 \times 10^5$	$2.54 \times 10^5$	$2.72 \times 10^6$	$2.72 \times 10^6$

Table F.4: Sum rules for  $\omega_0 = 1, g = 0.75$  at different temperatures.

**Table F.5:** Sum rules for  $\omega_0 = 1, g = \sqrt{3}$  at different temperatures.

	<i>T</i> =	= 0.4	<i>T</i> =	= 1.0	<i>T</i> =	= 2.0
n	Exact	DMFT	Exact	DMFT	Exact	DMFT
0	$1.00 \times 10^{0}$	$1.00 \times 10^0$	$1.00 \times 10^{0}$	$1.00 \times 10^{0}$	$1.00 \times 10^{0}$	$1.00 \times 10^{0}$
1	$-2.00 \times 10^0$	$-2.00 \times 10^{0}$	$-2.00 \times 10^{0}$	$-2.00 \times 10^{0}$	$-2.00 \times 10^0$	$-2.00 \times 10^{0}$
2	$7.54 \times 10^{0}$	$7.54 \times 10^{0}$	$1.05  imes 10^1$	$1.05  imes 10^1$	$1.62 \times 10^1$	$1.62  imes 10^1$
3	$-1.91 \times 10^1$	$-1.91 \times 10^1$	$-3.10 \times 10^1$	$-3.10 \times 10^1$	$-5.40 \times 10^1$	$-5.40 \times 10^1$
4	$9.46 \times 10^1$	$9.46 \times 10^1$	$2.28 \times 10^2$	$2.28 \times 10^2$	$6.38 \times 10^2$	$6.38 \times 10^2$
5	$-2.00 \times 10^2$	$-2.00 \times 10^2$	$-6.56\times10^2$	$-6.56\times10^2$	$-2.25 \times 10^3$	$-2.25 \times 10^3$
6	$1.66 \times 10^3$	$1.66 \times 10^3$	$7.51 \times 10^3$	$7.51 \times 10^3$	$3.97 \times 10^4$	$3.97 \times 10^4$
7	$-7.53 imes10^2$	$-7.33  imes 10^2$	$-1.49\times10^4$	$-1.48  imes 10^4$	$-1.22 \times 10^5$	$-1.21 \times 10^5$
8	$4.47 \times 10^4$	$4.48 \times 10^4$	$3.55  imes 10^5$	$3.55  imes 10^5$	$3.50  imes 10^6$	$3.50  imes 10^6$
	T =	= 3.0	T = 5.0		T = 10.0	
0	$1.00 \times 10^0$					
1	$-2.00 \times 10^0$	$-2.00 \times 10^{0}$	$-2.00 \times 10^{0}$	$-2.00 \times 10^{0}$	$-2.00 \times 10^{0}$	$-2.00 \times 10^0$
2	$2.22 \times 10^1$	$2.22 \times 10^1$	$3.41 \times 10^1$	$3.41 \times 10^1$	$6.40  imes 10^1$	$6.40  imes 10^1$
3	$-7.77 \times 10^{1}$	$-7.77 \times 10^{1}$	$-1.25\times10^2$	$-1.25 \times 10^2$	$-2.45 \times 10^2$	$-2.45\times10^2$
4	$1.27 \times 10^3$	$1.27 \times 10^3$	$3.17 \times 10^3$	$3.17 \times 10^3$	$1.17 \times 10^4$	$1.17 \times 10^4$
5	$-4.85 \times 10^3$	$-4.85 \times 10^3$	$-1.31\times10^4$	$-1.31 \times 10^4$	$-5.13 \times 10^4$	$-5.13  imes 10^4$
6	$1.17 \times 10^5$	$1.17 \times 10^5$	$4.83 \times 10^5$	$4.82 \times 10^5$	$3.54 \times 10^6$	$3.54  imes 10^6$
7	$-4.13 \times 10^5$	$-4.12 \times 10^5$	$-1.92 \times 10^6$	$-1.92 \times 10^6$	$-1.55 \times 10^7$	$-1.54 \times 10^7$
8	$1.52  imes 10^7$	$1.52 \times 10^7$	$1.03 \times 10^8$	$1.03  imes 10^8$	$1.50 \times 10^9$	$1.50 \times 10^9$

	T =	= 0.3	T =	T = 0.5		T = 0.7	
n	Exact	DMFT	Exact	DMFT	Exact	DMFT	
0	$1.00 \times 10^{0}$						
1	$-2.00 \times 10^0$	$-2.00 \times 10^{0}$	$-2.00 \times 10^{0}$	$-2.00 \times 10^0$	$-2.00 \times 10^{0}$	$-2.00 \times 10^0$	
2	$4.01 \times 10^0$	$4.01 \times 10^0$	$4.01 \times 10^0$	$4.01 \times 10^0$	$4.02 \times 10^0$	$4.02 \times 10^0$	
3	$-8.03 \times 10^0$	$-8.03 \times 10^{0}$	$-8.05 \times 10^{0}$	$-8.05 \times 10^{0}$	$-8.07 \times 10^{0}$	$-8.07 \times 10^0$	
4	$1.61 \times 10^1$	$1.61 \times 10^1$	$1.62  imes 10^1$	$1.62  imes 10^1$	$1.62 \times 10^1$	$1.62  imes 10^1$	
5	$-3.23  imes 10^1$	$-3.23  imes 10^1$	$-3.25  imes 10^1$	$-3.25  imes 10^1$	$-3.27  imes 10^1$	$-3.27 \times 10^1$	
6	$6.48 \times 10^1$	$6.48 \times 10^1$	$6.54 \times 10^1$	$6.54 \times 10^1$	$6.60 \times 10^1$	$6.60 \times 10^1$	
7	$-1.30 \times 10^2$	$-1.30 \times 10^2$	$-1.32\times10^2$	$-1.32 \times 10^2$	$-1.33 \times 10^2$	$-1.33 \times 10^2$	
8	$2.61 \times 10^2$	$2.61 \times 10^2$	$2.65\times 10^2$	$2.65 \times 10^2$	$2.69\times 10^2$	$2.69\times 10^2$	
	T =	= 1.0	T =	= 3.0	T =	= 5.0	
0	$1.00 \times 10^{0}$	$1.00 \times 10^0$					
1	$-2.00 \times 10^{0}$						
2	$4.03 \times 10^{0}$	$4.03 \times 10^0$	$4.08 \times 10^0$	$4.08 \times 10^0$	$4.13 \times 10^0$	$4.13 \times 10^0$	
3	$-8.10 \times 10^{0}$	$-8.10 \times 10^{0}$	$-8.30 \times 10^{0}$	$-8.30 \times 10^{0}$	$-8.50 \times 10^{0}$	$-8.50 \times 10^0$	
4	$1.64 \times 10^1$	$1.64 \times 10^1$	$1.71 \times 10^1$	$1.71 \times 10^1$	$1.78 \times 10^1$	$1.78 \times 10^1$	
5	$-3.30 imes10^1$	$-3.30  imes 10^1$	$-3.51  imes 10^1$	$-3.51  imes 10^1$	$-3.72  imes 10^1$	$-3.72 \times 10^1$	
6	$6.68  imes 10^1$	$6.68  imes 10^1$	$7.27 \times 10^1$	$7.27  imes 10^1$	$7.89  imes 10^1$	$7.89  imes 10^1$	
7	$-1.35 \times 10^2$	$-1.35 \times 10^2$	$-1.50 \times 10^2$	$-1.50 \times 10^2$	$-1.67 \times 10^2$	$-1.67 \times 10^2$	
8	$2.74 \times 10^2$	$2.74 \times 10^2$	$3.14 \times 10^2$	$3.14 \times 10^2$	$3.58 \times 10^2$	$3.58 \times 10^2$	

Table F.6: Sum rules for  $\omega_0 = 0.2, g = 0.05$  at different temperatures.

**Table F.7:** Sum rules for  $\omega_0 = 0.2, g = 0.2$  at different temperatures.

	T =	= 0.3	T =	= 0.5	T =	= 0.7
n	Exact	DMFT	Exact	DMFT	Exact	DMFT
0	$1.00 \times 10^{0}$	$1.00 \times 10^{0}$				
1	$-2.00 \times 10^0$	$-2.00 \times 10^{0}$	$-2.00 \times 10^{0}$	$-2.00 \times 10^0$	$-2.00 \times 10^{0}$	$-2.00 \times 10^0$
2	$4.12 \times 10^{0}$	$4.12 \times 10^0$	$4.20 \times 10^0$	$4.20 \times 10^{0}$	$4.28 \times 10^{0}$	$4.28 \times 10^0$
3	$-8.49 \times 10^{0}$	$-8.49 \times 10^{0}$	$-8.80 \times 10^{0}$	$-8.80 \times 10^{0}$	$-9.12 \times 10^0$	$-9.12 \times 10^0$
4	$1.78  imes 10^1$	$1.78  imes 10^1$	$1.89  imes 10^1$	$1.89  imes 10^1$	$2.02 \times 10^1$	$2.02  imes 10^1$
5	$-3.71 \times 10^1$	$-3.71 \times 10^1$	$-4.05  imes 10^1$	$-4.05  imes 10^1$	$-4.43  imes 10^1$	$-4.43  imes 10^1$
6	$7.84 \times 10^1$	$7.84 \times 10^1$	$8.88 \times 10^1$	$8.88 \times 10^1$	$1.00 \times 10^2$	$1.00 \times 10^2$
7	$-1.65 \times 10^2$	$-1.65 \times 10^2$	$-1.93\times10^2$	$-1.93  imes 10^2$	$-2.26 \times 10^2$	$-2.25\times10^2$
8	$3.53 \times 10^2$	$3.53 \times 10^2$	$4.31 \times 10^2$	$4.30 \times 10^2$	$5.23 \times 10^2$	$5.22 \times 10^2$
	T =	= 1.0	T = 3.0		T = 5.0	
0	$1.00 \times 10^0$	$1.00 \times 10^0$				
1	$-2.00 \times 10^0$	$-2.00 \times 10^{0}$	$-2.00 \times 10^{0}$	$-2.00 \times 10^0$	$-2.00 \times 10^{0}$	$-2.00 \times 10^0$
2	$4.40 \times 10^{0}$	$4.40 \times 10^0$	$5.20 \times 10^0$	$5.20 \times 10^0$	$6.00 \times 10^0$	$6.00 \times 10^0$
3	$-9.60 \times 10^0$	$-9.60 \times 10^{0}$	$-1.28 \times 10^1$	$-1.28 \times 10^1$	$-1.60 \times 10^1$	$-1.60 \times 10^1$
4	$2.21 \times 10^1$	$2.21 \times 10^1$	$3.71 \times 10^1$	$3.71 \times 10^1$	$5.60 \times 10^1$	$5.60 \times 10^1$
5	$-5.02  imes 10^1$	$-5.02  imes 10^1$	$-1.00  imes 10^2$	$-1.00  imes 10^2$	$-1.68  imes 10^2$	$-1.68  imes 10^2$
6	$1.20 \times 10^2$	$1.20 \times 10^2$	$3.18 \times 10^2$	$3.18 \times 10^2$	$6.71 \times 10^2$	$6.71 \times 10^2$
7	$-2.81 \times 10^2$	$-2.80 \times 10^2$	$-9.17 \times 10^2$	$-9.14\times10^2$	$-2.18 \times 10^3$	$-2.17 \times 10^3$
8	$6.91 \times 10^2$	$6.90 \times 10^2$	$3.18 \times 10^3$	$3.16 \times 10^3$	$9.86 \times 10^3$	$9.83 \times 10^3$

	T =	= 0.3	T =	T = 0.5		T = 0.7	
n	Exact	DMFT	Exact	DMFT	Exact	DMFT	
0	$1.00 \times 10^{0}$	$1.00 \times 10^{0}$	$1.00 \times 10^{0}$	$1.00 \times 10^{0}$	$1.00 \times 10^{0}$	$1.00 \times 10^{0}$	
1	$-2.00 \times 10^0$	$-2.00 \times 10^{0}$	$-2.00 \times 10^{0}$	$-2.00 \times 10^0$	$-2.00 \times 10^{0}$	$-2.00 \times 10^0$	
2	$4.78 \times 10^{0}$	$4.78 \times 10^0$	$5.27 \times 10^0$	$5.27 \times 10^0$	$5.76 \times 10^0$	$5.76 \times 10^0$	
3	$-1.11 \times 10^1$	$-1.11 \times 10^1$	$-1.30 \times 10^1$	$-1.30 \times 10^1$	$-1.50 \times 10^1$	$-1.50 \times 10^1$	
4	$2.85  imes 10^1$	$2.85  imes 10^1$	$3.84  imes 10^1$	$3.84 \times 10^1$	$4.99  imes 10^1$	$4.99  imes 10^1$	
5	$-7.04  imes 10^1$	$-7.04  imes 10^1$	$-1.04\times10^2$	$-1.04 \times 10^2$	$-1.44 \times 10^2$	$-1.44 \times 10^2$	
6	$1.93 \times 10^2$	$1.93 \times 10^2$	$3.36  imes 10^2$	$3.36 \times 10^2$	$5.42 \times 10^2$	$5.42 \times 10^2$	
7	$-4.98 \times 10^2$	$-4.97 \times 10^2$	$-9.66  imes 10^2$	$-9.63 \times 10^2$	$-1.68 \times 10^3$	$-1.68 \times 10^3$	
8	$1.45 \times 10^3$	$1.44 \times 10^3$	$3.43 \times 10^3$	$3.42 \times 10^3$	$7.10 \times 10^3$	$7.08 \times 10^3$	
	T =	= 1.0	T =	= 3.0	T =	= 5.0	
0	$1.00 \times 10^0$	$1.00 \times 10^0$	$1.00 \times 10^0$	$1.00 \times 10^0$	$1.00 \times 10^0$	$1.00 \times 10^0$	
1	$-2.00 \times 10^0$	$-2.00 \times 10^{0}$	$-2.00 \times 10^{0}$	$-2.00 \times 10^0$	$-2.00 \times 10^{0}$	$-2.00 \times 10^0$	
2	$6.51 \times 10^0$	$6.51 \times 10^0$	$1.15 \times 10^1$	$1.15 \times 10^1$	$1.65 \times 10^1$	$1.65  imes 10^1$	
3	$-1.80 \times 10^1$	$-1.80 \times 10^1$	$-3.80 \times 10^1$	$-3.80 \times 10^1$	$-5.80 \times 10^1$	$-5.80 \times 10^1$	
4	$6.99 \times 10^1$	$6.99 \times 10^1$	$2.90 \times 10^2$	$2.90 \times 10^2$	$6.60 \times 10^2$	$6.60 \times 10^2$	
5	$-2.19  imes 10^2$	$-2.19  imes 10^2$	$-1.12 \times 10^3$	$-1.12 \times 10^3$	$-2.72 \times 10^3$	$-2.72 \times 10^3$	
6	$9.90  imes 10^2$	$9.90  imes 10^2$	$1.10 \times 10^4$	$1.10 \times 10^4$	$4.11 \times 10^4$	$4.11 \times 10^4$	
7	$-3.34 \times 10^3$	$-3.33 \times 10^3$	$-4.51 \times 10^4$	$-4.50\times10^4$	$-1.79 \times 10^5$	$-1.79 \times 10^5$	
8	$1.75 \times 10^4$	$1.75 \times 10^4$	$5.60 \times 10^5$	$5.60 \times 10^5$	$3.52 \times 10^6$	$3.52 \times 10^6$	

Table F.8: Sum rules for  $\omega_0 = 0.2, g = 0.5$  at different temperatures.

**Table F.9:** Sum rules for  $\omega_0 = 0.2, g = 0.75$  at different temperatures.

	<i>T</i> =	= 0.3	<i>T</i> =	= 0.5	<i>T</i> =	= 0.7
n	Exact	DMFT	Exact	DMFT	Exact	DMFT
0	$1.00 \times 10^{0}$	$1.00 \times 10^{0}$				
1	$-2.00 \times 10^0$	$-2.00 \times 10^{0}$	$-2.00 \times 10^0$	$-2.00 \times 10^{0}$	$-2.00 \times 10^{0}$	$-2.00 \times 10^0$
2	$5.75 \times 10^{0}$	$5.75 \times 10^0$	$6.85 \times 10^0$	$6.85 \times 10^0$	$7.96 \times 10^{0}$	$7.96 \times 10^0$
3	$-1.49 \times 10^1$	$-1.49 \times 10^1$	$-1.93  imes 10^1$	$-1.93 \times 10^1$	$-2.37 \times 10^1$	$-2.37 \times 10^1$
4	$4.93  imes 10^1$	$4.93  imes 10^1$	$7.99  imes 10^1$	$7.99  imes 10^1$	$1.18  imes 10^2$	$1.18  imes 10^2$
5	$-1.41 \times 10^2$	$-1.41 \times 10^2$	$-2.55  imes 10^2$	$-2.55 \times 10^2$	$-4.05 \times 10^2$	$-4.05 \times 10^2$
6	$5.27 \times 10^2$	$5.27 \times 10^2$	$1.25 \times 10^3$	$1.25 \times 10^3$	$2.46 \times 10^3$	$2.46 \times 10^3$
7	$-1.60 \times 10^3$	$-1.60 \times 10^3$	$-4.26 \times 10^3$	$-4.24 \times 10^3$	$-9.01 \times 10^3$	$-8.98 \times 10^3$
8	$6.77 \times 10^3$	$6.75 \times 10^3$	$2.46 \times 10^4$	$2.46 \times 10^4$	$6.65 \times 10^4$	$6.64 \times 10^4$
	T =	= 1.0	T = 3.0		T = 5.0	
0	$1.00 \times 10^0$	$1.00 \times 10^0$				
1	$-2.00 \times 10^{0}$	$-2.00 \times 10^0$				
2	$9.64 \times 10^0$	$9.64 \times 10^0$	$2.09 \times 10^1$	$2.09 \times 10^1$	$3.21 \times 10^1$	$3.21 \times 10^1$
3	$-3.05 \times 10^1$	$-3.05 \times 10^1$	$-7.54 \times 10^{1}$	$-7.54 \times 10^{1}$	$-1.20 \times 10^2$	$-1.20 \times 10^2$
4	$1.90 \times 10^2$	$1.90 \times 10^2$	$1.11 \times 10^3$	$1.11 \times 10^3$	$2.78 \times 10^3$	$2.78 \times 10^3$
5	$-6.96 \times 10^2$	$-6.96  imes 10^2$	$-4.68 \times 10^3$	$-4.68 \times 10^3$	$-1.22 \times 10^4$	$-1.22 \times 10^4$
6	$5.47 \times 10^3$	$5.47 \times 10^3$	$9.30 \times 10^4$	$9.30 \times 10^4$	$3.90 \times 10^5$	$3.90 \times 10^5$
7	$-2.14 \times 10^4$	$-2.13 \times 10^4$	$-4.13 \times 10^5$	$-4.12 \times 10^5$	$-1.78 \times 10^6$	$-1.78 \times 10^6$
8	$2.10 \times 10^5$	$2.10 \times 10^5$	$1.08 \times 10^7$	$1.08 \times 10^7$	$7.58 \times 10^7$	$7.58 \times 10^7$

	<i>T</i> =	= 0.3	T =	= 0.5	T = 0.7	
n	Exact	DMFT	Exact	DMFT	Exact	DMFT
0	$1.00 \times 10^{0}$	$1.00 \times 10^{0}$	$1.00 \times 10^{0}$	$1.00 \times 10^{0}$	$1.00 \times 10^{0}$	$1.00 \times 10^{0}$
1	$-2.00 \times 10^0$	$-2.00 \times 10^{0}$	$-2.00 \times 10^{0}$	$-2.00 \times 10^0$	$-2.00 \times 10^{0}$	$-2.00 \times 10^0$
2	$7.11 \times 10^0$	$7.11 \times 10^0$	$9.07 \times 10^0$	$9.07 \times 10^0$	$1.11 \times 10^1$	$1.11 \times 10^1$
3	$-2.02 \times 10^1$	$-2.02 \times 10^1$	$-2.81 \times 10^1$	$-2.81 \times 10^1$	$-3.60 \times 10^1$	$-3.60 \times 10^1$
4	$8.79  imes 10^1$	$8.79  imes 10^1$	$1.63  imes 10^2$	$1.63  imes 10^2$	$2.63  imes 10^2$	$2.63  imes 10^2$
5	$-2.83 imes10^2$	$-2.83  imes 10^2$	$-5.81\times10^2$	$-5.81  imes 10^2$	$-9.93 imes10^2$	$-9.93  imes 10^2$
6	$1.47 \times 10^3$	$1.47 \times 10^3$	$4.23 \times 10^3$	$4.23 \times 10^3$	$9.33 \times 10^3$	$9.34 \times 10^3$
7	$-4.99 \times 10^3$	$-4.97 \times 10^3$	$-1.60 \times 10^4$	$-1.59 \times 10^4$	$-3.72 \times 10^4$	$-3.72 \times 10^4$
8	$3.11 \times 10^4$	$3.10 \times 10^4$	$1.45 \times 10^5$	$1.45 \times 10^5$	$4.46 \times 10^5$	$4.46 \times 10^5$
	T =	= 1.0	T =	= 3.0	T =	= 5.0
0	$1.00 \times 10^{0}$	$1.00 \times 10^0$	$1.00 \times 10^0$	$1.00 \times 10^0$	$1.00 \times 10^0$	$1.00 \times 10^0$
1	$-2.00 \times 10^0$	$-2.00 \times 10^0$	$-2.00 \times 10^{0}$	$-2.00 \times 10^0$	$-2.00 \times 10^0$	$-2.00 \times 10^0$
2	$1.40 \times 10^1$	$1.40 \times 10^1$	$3.40 \times 10^1$	$3.40 \times 10^1$	$5.40 \times 10^1$	$5.40 \times 10^1$
3	$-4.79 \times 10^1$	$-4.79 \times 10^1$	$-1.28\times10^2$	$-1.28 \times 10^2$	$-2.08 \times 10^2$	$-2.08 \times 10^2$
4	$4.58 \times 10^2$	$4.58 \times 10^2$	$3.14 \times 10^3$	$3.14 \times 10^3$	$8.22 \times 10^3$	$8.22 \times 10^3$
5	$-1.82  imes 10^3$	$-1.82 \times 10^3$	$-1.38\times10^4$	$-1.38  imes 10^4$	$-3.69  imes 10^4$	$-3.69  imes 10^4$
6	$2.29 \times 10^4$	$2.29 \times 10^4$	$4.69  imes 10^5$	$4.69 \times 10^5$	$2.05 \times 10^6$	$2.05 \times 10^6$
7	$-9.60 \times 10^4$	$-9.58 \times 10^4$	$-2.14\times10^{6}$	$-2.14\times10^{6}$	$-9.53 \times 10^6$	$-9.53 \times 10^6$
8	$1.57\times 10^6$	$1.57 \times 10^6$	$9.73 \times 10^7$	$9.73 \times 10^7$	$7.11 \times 10^8$	$7.11 \times 10^8$

**Table F.10:** Sum rules for  $\omega_0 = 0.2, g = 1.0$  at different temperatures.

**Table F.11:** Sum rules for  $\omega_0 = 0.2, g = \sqrt{2}$  at different temperatures.

	<i>T</i> =	= 0.3	<i>T</i> =	= 0.5	<i>T</i> =	= 0.7
n	Exact	DMFT	Exact	DMFT	Exact	DMFT
0	$1.00 \times 10^{0}$	$1.00 \times 10^{0}$	$1.00 \times 10^{0}$	$1.00 \times 10^{0}$	$1.00 \times 10^{0}$	$1.00 \times 10^{0}$
1	$-2.00 \times 10^{0}$	$-2.00 \times 10^0$	$-2.00 \times 10^0$	$-2.00\times10^{0}$	$-2.00 \times 10^0$	$-2.00 \times 10^0$
2	$1.02 \times 10^1$	$1.02 \times 10^1$	$1.41 \times 10^1$	$1.41 \times 10^1$	$1.81 \times 10^1$	$1.81 \times 10^1$
3	$-3.25 \times 10^1$	$-3.25 \times 10^1$	$-4.81 \times 10^1$	$-4.81 \times 10^1$	$-6.40  imes 10^1$	$-6.40 \times 10^1$
4	$2.18 \times 10^2$	$2.18 \times 10^2$	$4.65 \times 10^2$	$4.65 \times 10^2$	$8.08 \times 10^2$	$8.08 \times 10^2$
5	$-7.91 \times 10^2$	$-7.90  imes 10^2$	$-1.83  imes 10^3$	$-1.83  imes 10^3$	$-3.32 \times 10^3$	$-3.31 \times 10^3$
6	$6.81 \times 10^3$	$6.80  imes 10^3$	$2.34 \times 10^4$	$2.34 \times 10^4$	$5.66  imes 10^4$	$5.65  imes 10^4$
7	$-2.57 \times 10^4$	$-2.55\times10^4$	$-9.60\times10^4$	$-9.56\times10^4$	$-2.41 \times 10^5$	$-2.40 \times 10^5$
8	$2.85 \times 10^5$	$2.83 \times 10^5$	$1.61 \times 10^6$	$1.61 \times 10^6$	$5.46 \times 10^6$	$5.44 \times 10^6$
	T =	= 1.0	T = 3.0		T = 5.0	
0	$1.00 \times 10^{0}$	$1.00 \times 10^0$				
1	$-2.00 \times 10^{0}$	$-2.00 \times 10^0$				
2	$2.41 \times 10^1$	$2.41 \times 10^1$	$6.40 \times 10^1$	$6.40 \times 10^1$	$1.04 \times 10^2$	$1.04 \times 10^2$
3	$-8.79 \times 10^{1}$	$-8.79  imes 10^1$	$-2.48 \times 10^2$	$-2.48  imes 10^2$	$-4.08 \times 10^2$	$-4.08 \times 10^2$
4	$1.50  imes 10^3$	$1.50 \times 10^3$	$1.17 \times 10^4$	$1.17  imes 10^4$	$3.14 \times 10^4$	$3.14 \times 10^4$
5	$-6.39 \times 10^3$	$-6.39 \times 10^3$	$-5.26 imes10^4$	$-5.26\times10^4$	$-1.44 \times 10^5$	$-1.44 \times 10^5$
6	$1.50 \times 10^5$	$1.50 \times 10^5$	$3.49 \times 10^6$	$3.49 \times 10^6$	$1.57 \times 10^7$	$1.57 \times 10^7$
7	$-6.61 \times 10^5$	$-6.60 \times 10^5$	$-1.63 \times 10^7$	$-1.62\times10^7$	$-7.39 \times 10^7$	$-7.39 \times 10^7$
8	$2.07 \times 10^7$	$2.07 \times 10^7$	$1.46 \times 10^9$	$1.46 \times 10^9$	$1.09\times10^{10}$	$1.09 \times 10^{10}$

	T = 0.3		T = 0.5		T = 0.7	
n	Exact	DMFT	Exact	DMFT	Exact	DMFT
0	$1.00 \times 10^{0}$	$1.09 \times 10^{0}$	$1.00 \times 10^{0}$	$1.00 \times 10^{0}$	$1.00 \times 10^{0}$	$1.00 \times 10^{0}$
1	$-2.00 \times 10^0$	$-2.18 \times 10^{0}$	$-2.00 \times 10^{0}$	$-2.00 \times 10^0$	$-2.00 \times 10^{0}$	$-2.00 \times 10^0$
2	$4.00 \times 10^{0}$	$4.37 \times 10^0$	$4.01 \times 10^0$	$4.00 \times 10^0$	$4.01 \times 10^0$	$4.01 \times 10^0$
3	$-8.01 \times 10^0$	$-8.74 \times 10^{0}$	$-8.02 \times 10^{0}$	$-8.02 \times 10^{0}$	$-8.03 \times 10^{0}$	$-8.03 \times 10^0$
4	$1.61 \times 10^1$	$1.75  imes 10^1$	$1.61  imes 10^1$	$1.61  imes 10^1$	$1.61  imes 10^1$	$1.61  imes 10^1$
5	$-3.21 \times 10^1$	$-3.50  imes 10^1$	$-3.22  imes 10^1$	$-3.22 \times 10^1$	$-3.23  imes 10^1$	$-3.23 \times 10^1$
6	$6.43 \times 10^1$	$7.02 \times 10^1$	$6.46 \times 10^1$	$6.45 \times 10^1$	$6.48 \times 10^1$	$6.48 \times 10^1$
7	$-1.29 \times 10^2$	$-1.40 \times 10^2$	$-1.29\times10^2$	$-1.29\times10^2$	$-1.30 \times 10^2$	$-1.30 \times 10^2$
8	$2.58 \times 10^2$	$2.82 \times 10^2$	$2.60 \times 10^2$	$2.59 \times 10^2$	$2.61 \times 10^2$	$2.61 \times 10^2$
	T =	= 1.0	T =	= 3.0	T =	= 5.0
0	$1.00 \times 10^{0}$	$1.00 \times 10^{0}$	$1.00 \times 10^{0}$	$1.00 \times 10^0$	$1.00 \times 10^0$	$1.00 \times 10^0$
1	$-2.00 \times 10^{0}$	$-2.00 \times 10^{0}$	$-2.00 \times 10^{0}$	$-2.00 \times 10^0$	$-2.00 \times 10^{0}$	$-2.00 \times 10^{0}$
2	$4.01 \times 10^0$	$4.01 \times 10^0$	$4.03 \times 10^0$	$4.03 \times 10^0$	$4.05 \times 10^{0}$	$4.05 \times 10^0$
3	$-8.04 \times 10^{0}$	$-8.04 \times 10^{0}$	$-8.12 \times 10^{0}$	$-8.12 \times 10^{0}$	$-8.20 \times 10^{0}$	$-8.20 \times 10^{0}$
4	$1.61 \times 10^1$	$1.61 \times 10^1$	$1.64 \times 10^1$	$1.64 \times 10^1$	$1.67 \times 10^1$	$1.67 \times 10^1$
5	$-3.24 \times 10^1$	$-3.24 \times 10^1$	$-3.32 \times 10^1$	$-3.32 \times 10^1$	$-3.41 \times 10^1$	$-3.41 \times 10^1$
6	$6.51  imes 10^1$	$6.51 \times 10^1$	$6.75  imes 10^1$	$6.75  imes 10^1$	$6.99  imes 10^1$	$6.99  imes 10^1$
7	$-1.31 \times 10^2$	$-1.31 \times 10^2$	$-1.37 \times 10^2$	$-1.37 \times 10^2$	$-1.43 \times 10^2$	$-1.43 \times 10^2$
8	$2.63 \times 10^2$	$2.63 \times 10^2$	$2.80 \times 10^2$	$2.80 \times 10^2$	$2.97 \times 10^2$	$2.97 \times 10^2$

Table F.12: Sum rules for  $\omega_0 = 0.5, g = 0.05$  at different temperatures.

Table F.13: Sum rules for  $\omega_0 = 0.5, g = 0.2$  at different temperatures.

	T = 0.3		T = 0.5		T = 0.7	
n	Exact	DMFT	Exact	DMFT	Exact	DMFT
0	$1.00 \times 10^{0}$					
1	$-2.00 \times 10^0$	$-2.00 \times 10^{0}$	$-2.00 \times 10^{0}$	$-2.00 \times 10^{0}$	$-2.00 \times 10^{0}$	$-2.00 \times 10^0$
2	$4.06 \times 10^0$	$4.06 \times 10^0$	$4.09 \times 10^0$	$4.09 \times 10^0$	$4.12 \times 10^0$	$4.12 \times 10^0$
3	$-8.21 \times 10^{0}$	$-8.21 \times 10^{0}$	$-8.33 \times 10^{0}$	$-8.33 \times 10^{0}$	$-8.45 \times 10^{0}$	$-8.45 \times 10^{0}$
4	$1.68  imes 10^1$	$1.68  imes 10^1$	$1.72 \times 10^1$	$1.72 \times 10^1$	$1.76  imes 10^1$	$1.76  imes 10^1$
5	$-3.41  imes 10^1$	$-3.41 \times 10^1$	$-3.53 imes10^1$	$-3.53  imes 10^1$	$-3.66 imes10^1$	$-3.66  imes 10^1$
6	$6.99 \times 10^1$	$6.99 \times 10^1$	$7.34 \times 10^1$	$7.34 \times 10^1$	$7.73 \times 10^1$	$7.73 \times 10^1$
7	$-1.42 \times 10^2$	$-1.42 \times 10^2$	$-1.52\times10^2$	$-1.52 \times 10^2$	$-1.62 \times 10^2$	$-1.62 \times 10^2$
8	$2.93 \times 10^2$	$2.93 \times 10^2$	$3.18 \times 10^2$	$3.18 \times 10^2$	$3.47 \times 10^2$	$3.47 \times 10^2$
	T =	= 1.0	T =	= 3.0	T =	= 5.0
0	$1.00 \times 10^0$					
1	$-2.00 \times 10^0$	$-2.00 \times 10^{0}$	$-2.00 \times 10^{0}$	$-2.00 \times 10^{0}$	$-2.00 \times 10^{0}$	$-2.00 \times 10^0$
2	$4.16 \times 10^0$	$4.16 \times 10^0$	$4.48 \times 10^0$	$4.48 \times 10^0$	$4.80 \times 10^{0}$	$4.80 \times 10^0$
3	$-8.63 \times 10^{0}$	$-8.63 \times 10^{0}$	$-9.90 \times 10^{0}$	$-9.90 \times 10^{0}$	$-1.12 \times 10^1$	$-1.12 \times 10^1$
4	$1.83 \times 10^1$	$1.83 \times 10^1$	$2.35  imes 10^1$	$2.35 \times 10^1$	$2.92 \times 10^1$	$2.92 \times 10^1$
5	$-3.87  imes 10^1$	$-3.87 \times 10^1$	$-5.45\times10^{1}$	$-5.45  imes 10^1$	$-7.33 imes10^1$	$-7.33 imes10^1$
6	$8.36 \times 10^1$	$8.36 \times 10^1$	$1.36  imes 10^2$	$1.36 \times 10^2$	$2.08 \times 10^2$	$2.08 \times 10^2$
7	$-1.79 \times 10^2$	$-1.79 \times 10^2$	$-3.30 \times 10^2$	$-3.29\times10^2$	$-5.51 \times 10^2$	$-5.50 \times 10^2$
8	$3.95 \times 10^2$	$3.95 \times 10^2$	$8.73 \times 10^2$	$8.71 \times 10^2$	$1.70 \times 10^3$	$1.70 \times 10^3$

	T = 0.3		T = 0.5		T = 0.7	
n	Exact	DMFT	Exact	DMFT	Exact	DMFT
0	$1.00 \times 10^{0}$					
1	$-2.00 \times 10^0$	$-2.00 \times 10^{0}$	$-2.00 \times 10^{0}$	$-2.00 \times 10^0$	$-2.00 \times 10^{0}$	$-2.00 \times 10^0$
2	$4.37 \times 10^{0}$	$4.37 \times 10^0$	$4.54 \times 10^0$	$4.54 \times 10^{0}$	$4.73 \times 10^{0}$	$4.73 \times 10^0$
3	$-9.34 \times 10^0$	$-9.34 \times 10^{0}$	$-1.00 \times 10^1$	$-1.00 \times 10^1$	$-1.08 \times 10^1$	$-1.08 \times 10^1$
4	$2.11 \times 10^1$	$2.11 \times 10^1$	$2.41 \times 10^1$	$2.41 \times 10^1$	$2.75  imes 10^1$	$2.75  imes 10^1$
5	$-4.62  imes 10^1$	$-4.62 \times 10^1$	$-5.53 imes10^1$	$-5.53 imes10^1$	$-6.62  imes 10^1$	$-6.62 \times 10^1$
6	$1.08 \times 10^2$	$1.08 \times 10^2$	$1.40 \times 10^2$	$1.40 \times 10^2$	$1.81 \times 10^2$	$1.81 \times 10^2$
7	$-2.37 \times 10^2$	$-2.37 \times 10^2$	$-3.28 \times 10^2$	$-3.27 \times 10^2$	$-4.49 \times 10^2$	$-4.48 \times 10^2$
8	$5.74 \times 10^2$	$5.74 \times 10^2$	$8.80 \times 10^2$	$8.78 \times 10^2$	$1.33 \times 10^3$	$1.33 \times 10^3$
	T =	= 1.0	T =	= 3.0	T =	= 5.0
0	$1.00 \times 10^{0}$	$1.00 \times 10^0$				
1	$-2.00 \times 10^{0}$					
2	$5.02 \times 10^0$	$5.02 \times 10^0$	$7.01 \times 10^0$	$7.01 \times 10^0$	$9.00 \times 10^0$	$9.00 \times 10^0$
3	$-1.20 \times 10^1$	$-1.20 \times 10^1$	$-1.99 \times 10^1$	$-1.99 \times 10^1$	$-2.79 \times 10^1$	$-2.79 \times 10^1$
4	$3.32 \times 10^1$	$3.32 \times 10^1$	$8.55  imes 10^1$	$8.55  imes 10^1$	$1.62 \times 10^2$	$1.62 \times 10^2$
5	$-8.49  imes 10^1$	$-8.49  imes 10^1$	$-2.76 imes10^2$	$-2.76 imes10^2$	$-5.79 imes10^2$	$-5.79 imes10^2$
6	$2.59  imes 10^2$	$2.59 \times 10^2$	$1.43 \times 10^3$	$1.43 \times 10^3$	$4.24 \times 10^3$	$4.24 \times 10^3$
7	$-6.92 \times 10^2$	$-6.90 \times 10^2$	$-4.93 \times 10^3$	$-4.92 \times 10^3$	$-1.62 \times 10^4$	$-1.61 \times 10^4$
8	$2.35 \times 10^3$	$2.34 \times 10^3$	$3.10 \times 10^4$	$3.09 \times 10^4$	$1.49 \times 10^5$	$1.49 \times 10^5$

Table F.14: Sum rules for  $\omega_0 = 0.5, g = 0.5$  at different temperatures.

Table F.15: Sum rules for  $\omega_0 = 0.2, g = 0.75$  at different temperatures.

	T = 0.3		T = 0.5		T = 0.7	
n	Exact	DMFT	Exact	DMFT	Exact	DMFT
0	$1.00 \times 10^{0}$	$1.00 \times 10^{0}$	$1.00 \times 10^{0}$	$1.00 \times 10^{0}$	$1.00 \times 10^{0}$	$1.00 \times 10^{0}$
1	$-2.00 \times 10^0$	$-2.00 \times 10^{0}$	$-2.00 \times 10^0$	$-2.00 \times 10^{0}$	$-2.00 \times 10^{0}$	$-2.00 \times 10^0$
2	$4.82 \times 10^{0}$	$4.82 \times 10^0$	$5.22 \times 10^0$	$5.22 \times 10^0$	$5.64 \times 10^0$	$5.64 \times 10^0$
3	$-1.10 \times 10^1$	$-1.10 \times 10^1$	$-1.26\times10^{1}$	$-1.26 \times 10^1$	$-1.43 \times 10^1$	$-1.43 \times 10^1$
4	$2.87  imes 10^1$	$2.87  imes 10^1$	$3.67  imes 10^1$	$3.67  imes 10^1$	$4.64  imes 10^1$	$4.64  imes 10^1$
5	$-6.79  imes 10^1$	$-6.79  imes 10^1$	$-9.41  imes 10^1$	$-9.41  imes 10^1$	$-1.27 \times 10^2$	$-1.27 \times 10^2$
6	$1.90 \times 10^2$	$1.90 \times 10^2$	$3.05 \times 10^2$	$3.05 \times 10^2$	$4.73 \times 10^2$	$4.73 \times 10^2$
7	$-4.49 \times 10^2$	$-4.47 \times 10^2$	$-7.97\times10^2$	$-7.94 \times 10^2$	$-1.34 \times 10^3$	$-1.33 \times 10^3$
8	$1.39 \times 10^3$	$1.39 \times 10^3$	$2.97 \times 10^3$	$2.97 \times 10^3$	$5.87 \times 10^3$	$5.86 \times 10^3$
	T =	= 1.0	T =	= 3.0	T =	= 5.0
0	$1.00 \times 10^{0}$	$1.00 \times 10^0$	$1.00 \times 10^0$	$1.00 \times 10^0$	$1.00 \times 10^0$	$1.00 \times 10^0$
1	$-2.00 \times 10^0$	$-2.00 \times 10^{0}$	$-2.00 \times 10^0$	$-2.00 \times 10^{0}$	$-2.00 \times 10^{0}$	$-2.00 \times 10^0$
2	$6.30 \times 10^0$	$6.30 \times 10^0$	$1.08 \times 10^1$	$1.08 \times 10^1$	$1.53 \times 10^1$	$1.53 \times 10^1$
3	$-1.69 \times 10^1$	$-1.69 \times 10^1$	$-3.48 \times 10^1$	$-3.48 \times 10^1$	$-5.28 \times 10^1$	$-5.28 \times 10^1$
4	$6.34 \times 10^1$	$6.34 \times 10^1$	$2.49 \times 10^2$	$2.49 \times 10^2$	$5.56  imes 10^2$	$5.56  imes 10^2$
5	$-1.88 \times 10^2$	$-1.88 \times 10^2$	$-9.26  imes 10^2$	$-9.26 imes10^2$	$-2.23 \times 10^3$	$-2.23  imes 10^3$
6	$8.37 \times 10^2$	$8.37 \times 10^2$	$8.59 \times 10^3$	$8.59 \times 10^3$	$3.15 \times 10^4$	$3.15 \times 10^4$
7	$-2.59 \times 10^3$	$-2.58 \times 10^3$	$-3.36 \times 10^4$	$-3.35 \times 10^4$	$-1.32 \times 10^5$	$-1.32 \times 10^5$
8	$1.39 \times 10^4$	$1.39 \times 10^4$	$4.03 \times 10^5$	$4.03 \times 10^5$	$2.46 \times 10^6$	$2.46 \times 10^6$

n	T = 0.3		T = 0.5		T = 0.7	
n	Exact	DMFT	Exact	DMFT	Exact	DMFT
0	$1.00 \times 10^{0}$	$1.00 \times 10^0$	$1.00 \times 10^{0}$	$1.00 \times 10^{0}$	$1.00 \times 10^{0}$	$1.00 \times 10^{0}$
1	$-2.00 \times 10^0$	$-2.00 \times 10^{0}$	$-2.00 \times 10^{0}$	$-2.00 \times 10^{0}$	$-2.00 \times 10^0$	$-2.00 \times 10^{0}$
2	$5.47 \times 10^{0}$	$5.47 \times 10^0$	$6.16  imes 10^0$	$6.16 \times 10^0$	$6.92 \times 10^{0}$	$6.92 \times 10^0$
3	$-1.34 \times 10^1$	$-1.34 \times 10^1$	$-1.62 \times 10^1$	$-1.62 \times 10^1$	$-1.92 \times 10^1$	$-1.92 \times 10^1$
4	$4.13 \times 10^1$	$4.13 \times 10^1$	$5.89  imes 10^1$	$5.89  imes 10^1$	$8.11 \times 10^1$	$8.11 \times 10^1$
5	$-1.06 \times 10^2$	$-1.06 \times 10^2$	$-1.66\times10^2$	$-1.66 \times 10^2$	$-2.47 \times 10^2$	$-2.47 \times 10^2$
6	$3.73 \times 10^2$	$3.73 \times 10^2$	$7.20  imes 10^2$	$7.20 \times 10^2$	$1.28 \times 10^3$	$1.28 \times 10^3$
7	$-9.22 \times 10^2$	$-9.18  imes 10^2$	$-2.02\times10^3$	$-2.01  imes 10^3$	$-3.93 imes10^3$	$-3.92 \times 10^3$
8	$3.97  imes 10^3$	$3.96  imes 10^3$	$1.10 \times 10^4$	$1.09 \times 10^4$	$2.59\times 10^4$	$2.59\times 10^4$
	T =	= 1.0	T =	= 3.0	T =	= 5.0
0	$1.00 \times 10^0$	$1.00 \times 10^0$	$1.00 \times 10^0$	$1.00 \times 10^0$	$1.00 \times 10^0$	$1.00 \times 10^0$
1	$-2.00 \times 10^0$	$-2.00 \times 10^0$	$-2.00 \times 10^{0}$	$-2.00 \times 10^0$	$-2.00 \times 10^0$	$-2.00 \times 10^0$
2	$8.08 \times 10^{0}$	$8.08 \times 10^{0}$	$1.60  imes 10^1$	$1.60  imes 10^1$	$2.40 \times 10^1$	$2.40  imes 10^1$
3	$-2.38 \times 10^1$	$-2.38 \times 10^1$	$-5.56\times10^{1}$	$-5.56 \times 10^1$	$-8.76 \times 10^1$	$-8.76 \times 10^1$
4	$1.22 \times 10^2$	$1.22 \times 10^2$	$6.19  imes 10^2$	$6.19 \times 10^2$	$1.50 \times 10^3$	$1.50 \times 10^3$
5	$-4.03 \times 10^2$	$-4.03 \times 10^2$	$-2.48\times10^3$	$-2.48 \times 10^3$	$-6.35 \times 10^3$	$-6.35 \times 10^3$
6	$2.61 \times 10^3$	$2.61 \times 10^3$	$3.74 \times 10^4$	$3.74 \times 10^4$	$1.50 \times 10^5$	$1.50 \times 10^5$
7	$-8.79 \times 10^3$	$-8.75 \times 10^3$	$-1.55\times10^5$	$-1.54\times10^5$	$-6.57 \times 10^5$	$-6.56 \times 10^5$
8	$7.35\times10^4$	$7.34\times10^4$	$3.11 \times 10^6$	$3.11 \times 10^6$	$2.09 \times 10^7$	$2.09 \times 10^7$

Table F.16: Sum rules for  $\omega_0 = 0.5, g = 1.0$  at different temperatures.

**Table F.17:** Sum rules for  $\omega_0 = 0.5, g = \sqrt{2}$  at different temperatures.

	T = 0.3		T = 0.5		T = 0.7	
n	Exact	DMFT	Exact	DMFT	Exact	DMFT
0	$1.00 \times 10^{0}$	$1.00 \times 10^0$	$1.00 \times 10^{0}$	$1.00 \times 10^{0}$	$1.00 \times 10^{0}$	$1.00 \times 10^{0}$
1	$-2.00 \times 10^0$	$-2.00 \times 10^{0}$	$-2.00 \times 10^{0}$	$-2.00 \times 10^{0}$	$-2.00 \times 10^0$	$-2.00 \times 10^{0}$
2	$6.93 \times 10^{0}$	$6.93 \times 10^0$	$8.33 \times 10^0$	$8.33 \times 10^{0}$	$9.84 \times 10^{0}$	$9.84 \times 10^{0}$
3	$-1.87 \times 10^1$	$-1.87 \times 10^1$	$-2.43 \times 10^1$	$-2.43 \times 10^1$	$-3.03 \times 10^1$	$-3.03 \times 10^1$
4	$7.95  imes 10^1$	$7.95  imes 10^1$	$1.30 \times 10^2$	$1.30 \times 10^2$	$1.97  imes 10^2$	$1.97 \times 10^2$
5	$-2.25 \times 10^2$	$-2.25 \times 10^2$	$-4.10 \times 10^2$	$-4.10 \times 10^2$	$-6.72 \times 10^2$	$-6.72 \times 10^2$
6	$1.21 \times 10^3$	$1.21 \times 10^3$	$2.85 \times 10^3$	$2.85 \times 10^3$	$5.79 \times 10^3$	$5.79 \times 10^3$
7	$-3.07 \times 10^3$	$-3.05  imes 10^3$	$-8.53 imes10^3$	$-8.49  imes 10^3$	$-1.92  imes 10^4$	$-1.91  imes 10^4$
8	$2.34 \times 10^4$	$2.34 \times 10^4$	$8.31 \times 10^4$	$8.30 \times 10^4$	$2.30 \times 10^5$	$2.29  imes 10^5$
			_			
	T =	= 1.0	T =	= 3.0	T =	= 5.0
0	$1.00 \times 10^0$					
1	$-2.00 \times 10^{0}$	$-2.00 \times 10^{0}$	$-2.00 \times 10^{0}$	$-2.00 \times 10^0$	$-2.00 \times 10^{0}$	$-2.00 \times 10^{0}$
2	$1.22 \times 10^1$	$1.22 \times 10^1$	$2.81 \times 10^1$	$2.81  imes 10^1$	$4.40 \times 10^1$	$4.40 \times 10^1$
3	$-3.97 \times 10^1$	$-3.97 \times 10^1$	$-1.03 \times 10^2$	$-1.03 \times 10^2$	$-1.67 \times 10^2$	$-1.67 \times 10^2$
4	$3.28 \times 10^2$	$3.28 \times 10^2$	$2.09 \times 10^3$	$2.09 \times 10^3$	$5.39 \times 10^3$	$5.39 \times 10^3$
5	$-1.20 \times 10^3$	$-1.20 \times 10^3$	$-8.86 \times 10^3$	$-8.86 \times 10^3$	$-2.37 \times 10^4$	$-2.37 \times 10^4$
6	$1.34 \times 10^4$	$1.34 \times 10^4$	$2.51 \times 10^5$	$2.51 \times 10^5$	$1.08 \times 10^6$	$1.08  imes 10^6$
7	$-4.86 \times 10^4$	$-4.85 \times 10^4$	$-1.08 \times 10^6$	$-1.08\times10^{6}$	$-4.84 \times 10^6$	$-4.84 \times 10^6$
8	$7.50  imes 10^5$	$7.50  imes 10^5$	$4.19  imes 10^7$	$4.19  imes 10^7$	$3.00 \times 10^8$	$3.00 \times 10^8$

# **Bibliography**

- [1] G. Mahan, Many-Particle Physics (Kluwer Academic, New York, 2000).
- [2] F. Giustino, Rev. Mod. Phys. 89, 015003 (2017).
- [3] Z. Bai, D. He, S. Fu, Q. Miao, S. Liu, M. Huang, K. Zhao, Y. Wang, and X. Zhang, Nano Select 3, 1112 (2022).
- [4] N. Prodanović and N. Vukmirović, Phys. Rev. B 99, 104304 (2019).
- [5] A. Y. Sosorev, Materials & Design 192, 108730 (2020).
- [6] M. Tinkham, Introduction to superconductivity (Courier Corporation, 2004).
- [7] J. Noffsinger, E. Kioupakis, C. G. Van de Walle, S. G. Louie, and M. L. Cohen, Phys. Rev. Lett. 108, 167402 (2012).
- [8] M. Fox, *Optical properties of solids* (American Association of Physics Teachers, 2002).
- [9] H. Fröhlich, Advances in Physics **3**, 325 (1954).
- [10] U. Rössler, Solid state theory: an introduction (Springer Science & Business Media, 2009).
- [11] L. D. Landau, Phys. Z. Sowjet. 3, 664 (1933).
- [12] S. Pekar, Zh. Eksp. Teor. Fiz 16, 341 (1946).
- [13] S. Pekar, Zh. Eksp. Teor. Fiz 16, 335 (1946).
- [14] S. Pekar, Zh. Eksp. Teor. Fiz 17, 868 (1947).
- [15] S. Pekar, Zh. Eksp. Teor. Fiz 18, 933 (1948).
- [16] L. Landau and S. Pekar, Zh. Eksp. Teor. Fiz 18, 419 (1948).
- [17] H. Fröhlich, H. Pelzer, and S. Zienau, The London, Edinburgh, and Dublin Philosophical Magazine and Journal of Science 41, 221 (1950).
- [18] T. Holstein, Ann. Phys. 8, 325 (1959).
- [19] S. Pekar, *Research in electron theory of crystals*, Tech. Rep. (1951) [English edition: US AEC Transl. AEC-tr-555 (1963)].

- [20] N. Bogoliubov, Uspekhi Mat. Nauk 2, 3 (1950).
- [21] S. Tyablikov, Zhur. Eksptl'. i Teoret. Fiz. 21 (1951).
- [22] A. Alexandrov, *Polarons in Advanced Materials*, Vol. 103 (2007).
- [23] C. Franchini, M. Reticcioli, M. Setvin, and U. Diebold, Nature Reviews Materials 6, 560 (2021).
- [24] L. Vidmar, J. Bonča, M. Mierzejewski, P. Prelovšek, and S. A. Trugman, Phys. Rev. B 83, 134301 (2011).
- [25] B. Kloss, D. R. Reichman, and R. Tempelaar, Phys. Rev. Lett. 123, 126601 (2019).
- [26] C. Brockt and E. Jeckelmann, Phys. Rev. B 95, 064309 (2017).
- [27] J. Stolpp, J. Herbrych, F. Dorfner, E. Dagotto, and F. Heidrich-Meisner, Phys. Rev. B 101, 035134 (2020).
- [28] Y. Murakami, P. Werner, N. Tsuji, and H. Aoki, Phys. Rev. B 91, 045128 (2015).
- [29] D. Jansen, J. Stolpp, L. Vidmar, and F. Heidrich-Meisner, Phys. Rev. B 99, 155130 (2019).
- [30] J. H. Fetherolf, D. Golež, and T. C. Berkelbach, Phys. Rev. X 10, 021062 (2020).
- [31] A. S. Mishchenko, N. Nagaosa, and N. Prokof'ev, Phys. Rev. Lett. 113, 166402 (2014).
- [32] M. Kang, S. W. Jung, W. J. Shin, Y. Sohn, S. H. Ryu, T. K. Kim, M. Hoesch, and K. S. Kim, Nature materials 17, 676 (2018).
- [33] R. M. Martin, L. Reining, and D. M. Ceperley, *Interacting Electrons: Theory and Computational Approaches* (Cambridge University Press, 2016).
- [34] A. A. Abrikosov, I. Dzyaloshinskii, L. P. Gorkov, and R. A. Silverman, *Methods of quantum field theory in statistical physics* (Dover, New York, NY, 1975).
- [35] A. Damascelli, Z. Hussain, and Z.-X. Shen, Rev. Mod. Phys. 75, 473 (2003).
- [36] S. Moser, L. Moreschini, J. Jaćimović, O. S. Barišić, H. Berger, A. Magrez, Y. J. Chang, K. S. Kim, A. Bostwick, E. Rotenberg, L. Forró, and M. Grioni, Phys. Rev. Lett. 110, 196403 (2013).
- [37] Z. Wang, S. Mckeown Walker, A. Tamai, Y. Wang, Z. Ristic, F. Y. Bruno, A. De La Torre, S. Riccò, N. Plumb, M. Shi, *et al.*, Nature materials **15**, 835 (2016).
- [38] I. Lang and Y. A. Firsov, Zh. Eksp. Teor. Fiz. 43, 1843 (1962), [Sov. Phys. JETP 16, 1301 (1963)].
- [39] A. S. Alexandrov and J. T. Devreese, Advances in Polaron Physics (Springer, 2010).
- [40] E. Jeckelmann and S. R. White, Phys. Rev. B 57, 6376 (1998).
- [41] C. Zhang, E. Jeckelmann, and S. R. White, Phys. Rev. B 60, 14092 (1999).
- [42] P. E. Kornilovitch, Phys. Rev. Lett. 81, 5382 (1998).
- [43] A. H. Romero, D. W. Brown, and K. Lindenberg, The Journal of chemical physics 109, 6540 (1998).
- [44] A. H. Romero, D. W. Brown, and K. Lindenberg, Phys. Rev. B 59, 13728 (1999).

- [45] J. Bonča, S. A. Trugman, and I. Batistić, Phys. Rev. B 60, 1633 (1999).
- [46] J. Bonča, S. A. Trugman, and M. Berciu, Phys. Rev. B 100, 094307 (2019).
- [47] D. Jansen, J. Bonča, and F. Heidrich-Meisner, Phys. Rev. B 102, 165155 (2020).
- [48] J. L. M. van Mechelen, D. van der Marel, C. Grimaldi, A. B. Kuzmenko, N. P. Armitage, N. Reyren, H. Hagemann, and I. I. Mazin, Phys. Rev. Lett. 100, 226403 (2008).
- [49] V. Janković, The Journal of Chemical Physics 159, 094113 (2023).
- [50] A. S. Mishchenko, N. Nagaosa, G. De Filippis, A. de Candia, and V. Cataudella, Phys. Rev. Lett. **114**, 146401 (2015).
- [51] G. Schubert, G. Wellein, A. Weisse, A. Alvermann, and H. Fehske, Phys. Rev. B **72**, 104304 (2005).
- [52] D. Jansen and F. Heidrich-Meisner, Phys. Rev. B 108, L081114 (2023).
- [53] G. L. Goodvin, M. Berciu, and G. A. Sawatzky, Phys. Rev. B 74, 245104 (2006).
- [54] R. Kubo, Journal of the physical society of Japan 12, 570 (1957).
- [55] A. Migdal, Zh. Eksp. Teor. Fiz. 34, 1438 (1958), [Sov. Phys. JETP 7, 996 (1958)].
- [56] S. Ciuchi, F. de Pasquale, S. Fratini, and D. Feinberg, Phys. Rev. B 56, 4494 (1997).
- [57] P. E. Kornilovitch, Europhysics Letters 59, 735 (2002).
- [58] A. Georges, G. Kotliar, W. Krauth, and M. J. Rozenberg, Rev. Mod. Phys. 68, 13 (1996).
- [59] S. Fratini, F. de Pasquale, and S. Ciuchi, Phys. Rev. B 63, 153101 (2001).
- [60] S. Fratini and S. Ciuchi, Phys. Rev. Lett. 91, 256403 (2003).
- [61] L.-C. Ku, S. A. Trugman, and J. Bonča, Phys. Rev. B 65, 174306 (2002).
- [62] P. Mitrić, V. Janković, N. Vukmirović, and D. Tanasković, Phys. Rev. Lett. 129, 096401 (2022).
- [63] K. Held, Advances in physics 56, 829 (2007).
- [64] W. Metzner and D. Vollhardt, Phys. Rev. Lett. 62, 324 (1989).
- [65] F. Schwabl, Statistical mechanics (Springer Science & Business Media, 2006).
- [66] A. Altland and B. D. Simons, *Condensed matter field theory* (Cambridge university press, 2010).
- [67] J. W. Negele, Quantum many-particle systems (CRC Press, 2018).
- [68] P. Coleman, Introduction to many-body physics (Cambridge University Press, 2015).
- [69] J. Hubbard, Proceedings of the Royal Society of London. Series A. Mathematical and Physical Sciences 281, 401 (1964).
- [70] W. Metzner, Phys. Rev. B 43, 8549 (1991).
- [71] O. S. Barišić, Phys. Rev. B 76, 193106 (2007).
- [72] M. Berciu, Phys. Rev. Lett. 97, 036402 (2006).

- [73] Y. Tanimura, J. Comp. Phys. 153, 020901 (2020).
- [74] R.-X. Xu and Y. J. Yan, Phys. Rev. E 75, 031107 (2007).
- [75] J. Jin, X. Zheng, and Y. Yan, J. Comp. Phys. 128, 234703 (2008).
- [76] D. Hou, R. Wang, X. Zheng, N. Tong, J. Wei, and Y. Yan, Phys. Rev. B 90, 045141 (2014).
- [77] Z. Li, N. Tong, X. Zheng, D. Hou, J. Wei, J. Hu, and Y. Yan, Phys. Rev. Lett. 109, 266403 (2012).
- [78] L. Chen, Y. Zhao, and Y. Tanimura, The Journal of Physical Chemistry Letters **6**, 3110 (2015), pMID: 26267210.
- [79] L. Song and Q. Shi, J. Comp. Phys. 142, 174103 (2015).
- [80] L. Song and Q. Shi, J. Comp. Phys. 143, 194106 (2015).
- [81] I. S. Dunn, R. Tempelaar, and D. R. Reichman, J. Comp. Phys. 150, 184109 (2019).
- [82] Y. Yan, T. Xing, and Q. Shi, J. Comp. Phys. 153, 204109 (2020).
- [83] V. Janković and N. Vukmirović, Phys. Rev. B 105, 054311 (2022).
- [84] H. D. Raedt and A. Lagendijk, Phys. Rev. Lett. 49, 1522 (1982).
- [85] H. De Raedt and A. Lagendijk, Phys. Rev. B 27, 6097 (1983).
- [86] H. De Raedt and A. Lagendijk, Phys. Rev. B 30, 1671 (1984).
- [87] P. Mitrić, V. Janković, N. Vukmirović, and D. Tanasković, Phys. Rev. B 107, 125165 (2023).
- [88] B. I. Lundqvist, Physik der kondensierten Materie 9, 236 (1969).
- [89] D. C. Langreth, Phys. Rev. B 1, 471 (1970).
- [90] L. Hedin, Physica Scripta 21, 477 (1980).
- [91] O. Gunnarsson, V. Meden, and K. Schönhammer, Phys. Rev. B 50, 10462 (1994).
- [92] G. D. Mahan, Phys. Rev. 145, 602 (1966).
- [93] D. Dunn, Canadian Journal of Physics 53, 321 (1975).
- [94] B. Holm and F. Aryasetiawan, Phys. Rev. B 56, 12825 (1997).
- [95] G. Antonius, Y.-H. Chan, and S. G. Louie, Phys. Rev. Research 2, 043296 (2020).
- [96] C. Verdi, F. Caruso, and F. Giustino, Nature Communications 8 (2017), 10.1038/ncomms15769.
- [97] J. P. Nery, P. B. Allen, G. Antonius, L. Reining, A. Miglio, and X. Gonze, Phys. Rev. B 97, 115145 (2018).
- [98] J.-J. Zhou and M. Bernardi, Phys. Rev. Research 1, 033138 (2019).
- [99] B. K. Chang, J.-J. Zhou, N.-E. Lee, and M. Bernardi, npj Computational Materials 8, 1 (2022).
- [100] S. M. Story, J. J. Kas, F. D. Vila, M. J. Verstraete, and J. J. Rehr, Phys. Rev. B 90, 195135 (2014).

- [101] J. Lischner, D. Vigil-Fowler, and S. G. Louie, Phys. Rev. B 89, 125430 (2014).
- [102] F. Caruso and F. Giustino, Phys. Rev. B 92, 045123 (2015).
- [103] J. S. Zhou, J. Kas, L. Sponza, I. Reshetnyak, M. Guzzo, C. Giorgetti, M. Gatti, F. Sottile, J. Rehr, and L. Reining, The Journal of chemical physics **143**, 184109 (2015).
- [104] B. Gumhalter, V. Kovač, F. Caruso, H. Lambert, and F. Giustino, Phys. Rev. B 94, 035103 (2016).
- [105] D. Vigil-Fowler, S. G. Louie, and J. Lischner, Phys. Rev. B 93, 235446 (2016).
- [106] V. c. v. Vlček, E. Rabani, and D. Neuhauser, Phys. Rev. Materials 2, 030801 (2018).
- [107] J. S. Zhou, M. Gatti, J. J. Kas, J. J. Rehr, and L. Reining, Phys. Rev. B 97, 035137 (2018).
- [108] J. Ma and J. Cao, J. Chem. Phys. 142, 094106 (2015).
- [109] L. Cupellini, F. Lipparini, and J. Cao, J. Phys. Chem. B 124, 8610 (2020).
- [110] J. A. Nöthling, T. Mančal, and T. Krüger, J. Chem. Phys. 157, 095103 (2022).
- [111] J. J. Kas, J. J. Rehr, and L. Reining, Phys. Rev. B 90, 085112 (2014).
- [112] P. J. Robinson, I. S. Dunn, and D. R. Reichman, Phys. Rev. B 105, 224305 (2022).
- [113] B. Pandey and P. B. Littlewood, arXiv preprint arXiv:2201.06715 (2022).
- [114] N. Kandolf, C. Verdi, and F. Giustino, Phys. Rev. B 105, 085148 (2022).
- [115] A. S. Mishchenko, N. V. Prokof'ev, A. Sakamoto, and B. V. Svistunov, Phys. Rev. B 62, 6317 (2000).
- [116] P. J. Robinson, I. S. Dunn, and D. R. Reichman, Phys. Rev. B 105, 224304 (2022).
- [117] R. Kubo, Journal of the Physical Society of Japan 17, 1100 (1962).
- [118] E. Meeron, The Journal of Chemical Physics 27, 1238 (1957).
- [119] D. Levin, Journal of Computational and Applied Mathematics 67, 95 (1996).
- [120] G. B. Arfken, H. J. Weber, and F. E. Harris, *Mathematical methods for physicists: a comprehensive guide* (Academic press, 2011).
- [121] K. B. Tsiberkin and D. Kadyrov, *Physics of nonequilibrium processes: Linear response theory* (*in Russian*) (2015).
- [122] A. Khurana, Phys. Rev. Lett. 64, 1990 (1990).
- [123] W. H. Press, S. A. Teukolsky, W. T. Vetterling, and B. P. Flannery, *Numerical recipes 3rd edition: The art of scientific computing* (Cambridge university press, 2007).
- [124] S. Fratini, D. Mayou, and S. Ciuchi, Adv. Funct. Mater. 26, 2292 (2016).
- [125] H. Hafermann, E. G. C. P. van Loon, M. I. Katsnelson, A. I. Lichtenstein, and O. Parcollet, Phys. Rev. B 90, 235105 (2014).
- [126] D. Bergeron, V. Hankevych, B. Kyung, and A.-M. S. Tremblay, Phys. Rev. B 84, 085128 (2011).

- [127] J. R. Schrieffer, *Theory of superconductivity*, Advanced book classics (Perseus, 1999).
- [128] H. Bruus and K. Flensberg, *Many-body quantum theory in condensed matter physics: an introduction* (OUP Oxford, 2004).
- [129] S. Miladić and N. Vukmirović, Phys. Rev. B 107, 184315 (2023).
- [130] J. Vučičević, J. Kokalj, R. Žitko, N. Wentzell, D. Tanasković, and J. Mravlje, Phys. Rev. Lett. 123, 036601 (2019).
- [131] C. Cohen-Tannoudji, B. Diu, and F. Laloe, Quantum Mechanics 1, 898 (1986).
- [132] L. D. Landau and E. M. Lifshitz, *Quantum mechanics: non-relativistic theory*, Vol. 3 (Elsevier, 2013).
- [133] W. Greiner, L. Neise, and H. Stöcker, *Thermodynamics and statistical mechanics* (Springer Science & Business Media, 2012).
- [134] R. J. Elliott, J. A. Krumhansl, and P. L. Leath, Rev. Mod. Phys. 46, 465 (1974).
- [135] J. Bonča and S. A. Trugman, Phys. Rev. B 103, 054304 (2021).
- [136] O. Parcollet, M. Ferrero, T. Ayral, H. Hafermann, I. Krivenko, L. Messio, and P. Seth, Computer Physics Communications 196, 398 (2015).
- [137] J. Vučičević and R. Žitko, Phys. Rev. B 104, 205101 (2021).

# **Biography of the Author**

Petar Mitrić was born on August 23rd, 1995 in Belgrade, Republic of Serbia, where he completed his elementary and high school education. He started his Bachelor of Science studies at the Faculty of Physics, University of Belgrade in 2014, and graduated in July 2018 with a GPA of 9.97/10.00. During his studies, he was awarded the Đordje Živanović award (2016/2017) for the best third-year student at the Faculty of Physics, as well as the Dositeja fellowship (2017/2018 and 2018/2019) from the Serbian Ministry of Youth and Sports. However, his most significant achievement during this period was receiving the Student of Generation award (2017/2018) at the end of his bachelor studies, marking him as the best-performing student in his entire graduating class at the Faculty of Physics. After that, he started his MSc studies in 2018 at the same faculty, and completed them in 2019 with a GPA of 10.00/10.00. His master's thesis, titled *Canonical Structure of the Teleparallel Equivalent of General Relativity*, was done under the supervision of Dr. Branislav Cvetković, complemented by a close collaboration with Dr. Milutin Blagojević.

Petar Mitrić started his doctoral studies in November 2019, also at the Faculty of Physics, University of Belgrade, specializing in the field of condensed matter physics. His research was entirely conducted at the Scientific Computing Laboratory of the Institute of Physics Belgrade, under the supervision of Dr. Darko Tanasković. His research is mainly focused on studying the electron-phonon interaction and its consequences on single-particle and transport properties. During his doctoral studies, Petar Mitrić has published three peer-reviewed research papers, of which papers 1 and 2 are directly connected to the topic of his thesis

- 1. P. Mitrić, V. Janković, N. Vukmirović, and D. Tanasković, "Spectral Functions of the Holstein Polaron: Exact and Approximate Solutions", Phys. Rev. Lett. 129, 096401 (2022).
- P. Mitrić, V. Janković, N. Vukmirović, and D. Tanasković, "Cumulant Expansion in the Holstein Model: Spectral Functions and Mobility", Phys. Rev. B 107, 125165 (2023).
- C. Martin, V. Martinez, M. Opačić, S. Djurdjić-Mijin, P. Mitrić, A. Umićević, A. Poudel, I. Sydoryk, W. Ren, R. M. Martin, D. B. Tanner, N. Lazarević, C. Petrovic, and D. Tanasković, "Optical Conductivity and Vibrational Spectra of the Narrow-gap Semiconductor FeGa<sub>3</sub>", Phys. Rev. B 165151, 165151 (2023).